S.I.: LSNC & OUAI



CanarDeep: a hybrid deep neural model with mixed fusion for rumour detection in social data streams

Deepak Kumar Jain¹ · Akshi Kumar² · Akshat Shrivastava³

Received: 15 May 2021 / Accepted: 11 November 2021 / Published online: 8 January 2022 © The Author(s), under exclusive licence to Springer-Verlag London Ltd., part of Springer Nature 2021

Abstract

The unrelenting trend of doctored narratives, content spamming, fake news and rum ur esemination on social media can lead to grave consequences that range from online intimidating and trolling to lynching, and riots in real-life. It has therefore become vital to use computational techniques that can detect rum ors, to fact-checking and inhibit its amplification. In this paper, we put forward a model for rumour detection in stream. data on social platforms. The proposed *CanarDeep* model is a hybrid deep neural model that combines the predictions of conterarchical attention network (HAN) and a multi-layer perceptron (MLP) learned using context-based (text -, mode fatures) and user-based features, respectively. The concatenated context feature vector is generated using feature- evel fusion strategy to train HAN. Eventually, a decision-level late fusion strategy using logical OR combines the preformance to the existing state-of-the-art approach on the benchmark PHEME dataset with a 4.45% gain in *F1*-score. The model can facilitate well-time intervention and curtail the risk of widespread rumours in streaming social media by raising an alert to the moderators.

Keywords Rumour · Social data streams · Der, learning Data fusion

1 Introduction

The blatant social media technology has an obvious, potentially enormous dark de. The *tsunami* of polluted information threatens the uncompany trust between users and their experience online. The amplification of the most abominable views social data streams, the virality of incorrect information of a lightning speed and the anonymize ion of our public discourse divulge the vulnerabilities a lociat d. Moreover, the information disorders (misinte mation disinformation and mal-information) [1]

Akshi Kumar akshi.kumar@nsut.ac.in

- Key Laboratory of Intelligent Air-Ground Cooperative Control for Universities in Chongqing, College of Automation, Chongqing University of Posts and Telecommunications, Chongqing, China
- ² Department of Information Technology, Netaji Subhas University of Technology, Delhi, India
- ³ Department of Computer Science & Engineering, Delhi Technological University, Delhi, India

vary in impact and mechanization which is not limited to a single social media platform. The primary function of the misleading and fabricated content is to make sense in a wrapped version of reality with intentions ranging from hurtful or harmless to the harmful one. The economics of social media favors these 'information statements' that are instrumentally relevant and often consumed within our online echo chambers and filter bubbles. Undoubtedly, doctored narratives, fake news, rumours, polarized content, deceptive propaganda, content spamming and fabricated hoaxes define the taxonomy of online content within the periphery of social media abuse [2–4].

A rumour is any statement that is not yet confirmed at the time of posting, irrespective of whether it's true or false [5]. It gets viral at great speed and is facilely believed, particularly during public crisis. As soon as users start engaging with the post by "liking", "replying", "commenting", "forwarding" and "sharing", technology proliferates diffusion at an unparalleled rate. The COVID-19 public health crisis made this vulnerability highly visible, with numerous rumours circulating through social media. To examine post legitimacy, many social media platforms have put in systematic efforts to moderate posts and improve online accountability. These include implementing the mandatory code of practice for content filtering using a combination of artificial intelligence and user feedback. But the guidelines are not transparent to the users, and the content moderators have to deal with information overload and exposure to harmful and undesirable content. Indeed the information credibility analysis on social media platforms is complex as it diversifies along three dimensions as post-level credibility, user-level credibility and topic-level credibility [6, 7]. Moreover, the problem with debunking rumours is that the exchange and distribution are at such an unprecedented rate that makes it difficult to scale up the combat operations to curb the viral spread. At the same time, the diffusion process of rumours often has an associated chronology. Often spread as breaking news with high virality and cascading effect, the rumours subside with time and eventually die out. It is reasonably practical to capture the changing characteristics of rumour spread as with time veracity and stance are comprehensible. But the damage done within the early hours of release is huge as it evokes high-arousal emotions. Thus, early detection of rumours (identifying if an online post is a rumour or non-rumour) and combating its viral spread is a pressing priority. A rumour detection system that identifies an online posting as a candidate rumoar vis early stages can be effectively used for well-ti ned int. vention by alerting the moderators to ta' e rrective measures that impede the spreading mapping riate content.

Pertinent studies report an enormol use gr machine learning techniques to combat ¹ine concent fabrication Recent research trends report the use of deep learning models such as convolutional neural networks (CNNs) [8] and recurrent neural neur natural language a lerstanding tasks on streaming data of online media [1]. A perior hierarchical attention-based document classification model, called hierarchical attention network (I. Y) has been put forward by Yang et al. Community but from bidirectional RNNs [11], a HAN cc. ists of gated recurrent units (GRUs) or Long-shortterm-h. mory model (LSTMs) with attention mechanisms. It is conceptual based on "hierarchies" where the output from lower levels in hierarchical structure becomes the input to upper level. The HAN architecture characterizes the hierarchically derived knowledge in a document with sentences and words as building blocks at the corresponding level of hierarchy. Falsehood on Twitter spreads like a wildfire and may be compiled as a single tweet, a tweet thread (multi-part tweet) or a conversational thread. Using HAN lets discrete contribution of compound fragments of a tweet (tweet-sentence-word) to its quintessence

by implementing two attention mechanisms. The contextual connotation of these fragments is taken into account to construct the document representation. This research aims to cope with the language complexities by using HAN with deep contextualized language representations from pretrained ELMo (Embeddings from Language Models) word embedding [12].

As an effectual technique to tweet-level a tysis of rumours, an attention-based hybrid deep 'earning m. 'el for rumour detection from social data stream, is pu forward. The proposed CanarDeep model aetects ru. arous posts in real-time by using the learned features from both HAN and multi-layer perceptron (ILP). The model derives its nomenclature from the Frenc word "Canard" which means 'unfounded, gr. ... dless or dise report or story' and "Deep" from the 'acep , yral network' built to detect rumours and comp, its vira spread in online streams. A primary approal to inher the truth value of a post is to look for some use based and text-based evidence. Some meta-feach. such as re-post count and morpho-syntactic (exclamations) & typographic (capitalization, quotes) markers can also serve as non-trivial cues. Therefore, in the mix '-fusion hybrid deep neural model, rumour detection is do e by the individual classification model, namely and MLP using context-based features (textual + meta-features) and user-based features, respectively. The context-based features are initially fused to form a concatenated feature vector. At both word and sentence levels, HAN uses a bi-directional GRU with attention [13]. The attention mechanism enables to find the most important words and sentences in a document while taking the context into consideration. On the other hand, the MLP generates its output based on the user-based features using the back-propagation algorithm and adjusting the weights of the neurons accordingly. MLP is a simple yet highly sought-after model when it comes to binary classification using discrete numerical features [14]. Finally, a late fusion method (logical OR operation) is used to capture the results of the two classifier sub-networks and classify the output as a decision. The primary contributions of the work are:

- The hybrid of HAN and MLP is used to classify online streaming posts as rumours & non-rumours.
- HAN is trained using context-based features (the textual content & post-meta-data) and MLP is trained using the user-based features (discrete numeric features related to the user profile).
- Two types of data fusion techniques are used, that is, feature-level (early) fusion is done to concatenate context-based features whereas the output generated from individual classifiers is combined to produce a

• Comparison with the state-of-the-art model [15] to validate the improvements and consistency in improvements across the events in the benchmark Twitter PHEME dataset [16].

The organization of the paper is as follows: related work within the area of rumour detection in social media is given in Sect. 2. Section 3 gives description of the mixed-fusion hybrid of HAN-MLP for rumour detection followed by the results in Sect. 4 and conclusion in Sect. 5.

2 Related work

Various primary [5, 15] and secondary [4, 17] literature studies have been reported on rumour detection in microblogs. The variety of techniques used to classify tweets as rumour are dominated by the use of machine learning and more recently deep learning. Diverse combinations of features which include content-based, post-based, user profile-based and rumour diffusion attributes have been used to train the learning models. A range of studies focuses on the use of text-only-based features from tweet. Takahashi and Igata [18] used keywords and r wee ratio for rumour detection in Twitter data. Kumar al., 9 compared machine learning and deep learning model trained using Tf-idf features and one-hot coding, respectively, on the PHEME and reported BI-LSTM as the best model. Bhattacharjee et al. [20] upd the Glove word embedding to train a LSTM for rumou. Late don on the PHEME dataset. The use of RN, also been reported with [21] and without [22] attent of m chanism. Several studies have reported the condination of features. A hybrid of CNN and RNN was p n h Nguyen et al. in 2017 [23] using text-based and te. poral features. Guo et al. [24] suggested a wc d, st and sub-event level hierarchical network using attention, used Bi-LSTM encoder combined with soci-featurer. The results were evaluated on Sina Weibo and witter datasets. In 2020, Zubiaga et al. [16] use a onditional random field [CRF] model to detect PHEME dataset. The authors used both rum content rd context-based features to train the model. Vijeev et al. [25] used both user features and content features to train three supervised learning methods on PHEME. Our recently published research [26] describes an attention-based residual network (ARN) to detect rumour in the same Twitter benchmark dataset and reports an improvement in recall and F1 score in comparison to Zubaiga's CRF model.

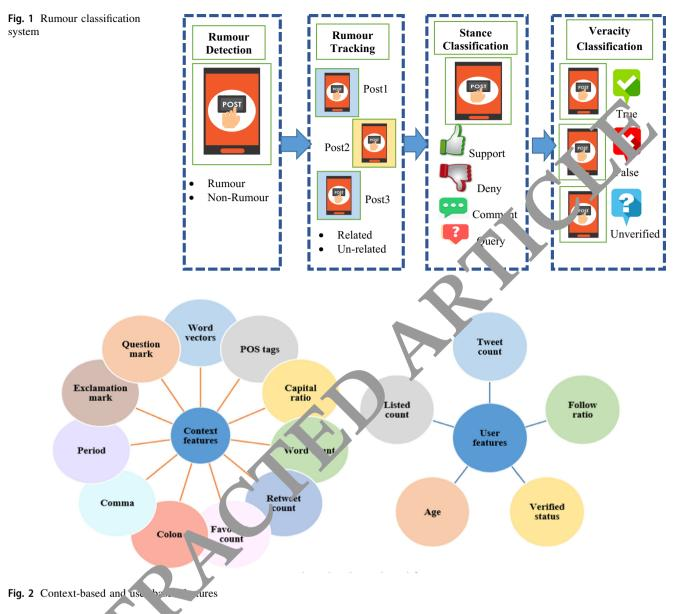
3 The proposed CanarDeep model

A comprehensive rumour classification system [3] consists of four core components, namely rumour detection, rumour tracking, stance classification and veracity classification as shown in Fig. 1. Automatic detection of rumour, is typically a natural language processing (NLP) *t* sk t label online streaming posts as a rumour or a non-r mour. It intends to recognize potential rumours, especially the emerging ones.

The proposed CanarDeep mod a correspo. 's to the first component, i.e. the recognition C potential rumours. The publicly available PHEME tase. 151 for rumour detection which is compiled using ent-based tweets for classifying tweets into rur to ous or non-rumourous categories is used. It is a collection of 802 tweets, out of which 1972 are labelled as run, urs and the remaining 3830 as nonrumours. The da. shally pre-processed to transform it into a well-formed data for analytics. Preprocessing was done by .o., ting the tokens to lowercase, removing the hyperlinks anwanted characters, symbols, whitespace and stop-words from the text, performing spell check, lemmatiza. n and stemming. StandardScaler from the sklearn librar for Python to scale all the user profile-based feate s. Evaluation of a rumour strongly relies on its context which is formulated using the textual content and the postmeta-data. Characteristics of user profile also help in building trust in the content posted and therefore to train our model we use the context-based, the user-based features and the rumour/non-rumour label to train our model. A total of 11 context-based features and five user-based features are used as shown in Fig. 2.

The description of these features is as follows:

- *Context-Based Features:* These entail textual content of the post as well as the content-based cues called meta-features associated with the post.
 - *Word Vectors:* Word vectors map words or phrases from vocabulary to a corresponding vector of real numbers which are used to find word predictions, word similarities/semantics [27]. In *CanarDeep*, the word vector is built using the ELMo 5.5B word embedding.
 - *POS Tags:* These tags do the part-of-speech annotation. They tag each word in the tweet with the respective grammar tag such as nouns, adverbs, adjectives, etc.
 - *Capital Ratio:* Most of the time, the word which has been spelled in capital letters tends to have more impact than the word written in lower case.
 - *Word Count:* It depicts the count of words in a tweet.



- Question Ma⁺ · Question marks sometimes represent the uncerta by of a saying, disrespect, impatier b or neck of tactfulness. Its presence or absence in a tweet is represented as a binary feature.
 - *E clama, on Mark:* The exclamation marks in the two express surprise, astonishment or any strong of tion resulting in additional emphasis.
- *Period:* Punctuation might represent good writing and hence quality reporting. Its presence or absence in a tweet is represented as a binary feature.
- *Colon:* The use of a colon in tweets helps the user to add two independent clauses, thus allowing them to add two complete thoughts that stand alone as complete sentences. The presence of a colon may suggest careful reporting. Its presence or absence in a tweet is represented as a binary feature.

- *Comma:* The use of a comma in a tweet suggests quality reporting. Its presence or absence in a tweet is represented as a binary feature.
- *Favorite Count:* This depicts the number of users who have signaled a particular tweet as their favorite. The higher the count, the more are the chances of it not being a rumour because a higher favorite count shows that people believe in that tweet.
- *Retweet Count:* This depicts the number of users who have retweeted a particular tweet. Retweeting is defined as the sharing of a tweet by a user so that the user's followers can also read the tweet. If the retweet count of a tweet is high, there is a good chance that the tweet is not a rumour because the users trusted it enough to share it.

- User-based Features: These comprise of user profilebased discrete numeric features as follows:
 - *Tweet Count:* The total number of tweets a user had posted on Twitter.
 - *Listed Count:* The count of lists a user is a part of, i.e. the number of times they were added to a list by other users.
 - *Follow Ratio:* The reputation of a user is assessed on the basis of the count of their followers. But, sometimes, the count of followers does not reflect the true prominence of a user. For example, some users follow many others in order to be followed back. Keeping this scenario in mind, we take the follow ratio as a feature, which is the number of followers someone has divided by the number of people following them. It is basically the follower to following ratio.
 - *Age:* The age of a Twitter user pertains to the years they have been using Twitter. It is the time from the setting up of the account to current tweet time.
 - *Verified:* The account verification status of the user. A verified user account has traceability and accountability making such accounts least probable to spread rumours in comparison to an unverifed account.

There are two primary fusion strategies fc, multiple input types, namely the model-free fusion ap . n. ¹el-leve. fusion (medial). Early fusion (feature-level, and late ision (decision-level) are types of model-ree fusion. Early fusion combines the input types to fe n a single input vector to train a classifier. It basing retere to the fusing (concatenation) of features from nucleon data sources to create a new feature set. The new f ature vector has higher discriminative power ir comparison to the individual input feature vectors. When as, late rusion, individual classifiers are modelled sing disc ete input types and the predictions of the in livia 1 classifiers are combined to decide the final cutput [28, 29]. Model-level fusion pools the benefits of the of bese strategies by concatenating highlevel ture is resentations from diverse classifiers. Figur. de sicts these types of data fusion.

In t is research, two types of data fusion strategies are used. The early fusion strategy is used to combine the textual content with the meta-features of the post to generate a context-based feature vector. That is, the meta-data features which are categorical in nature are concatenated to the word vector generated by the embedding layer as a feature-level fusion strategy. Late fusion is applied to combine the decisions of multiple classifiers, namely HAN and MLP, trained using context-based and user-based features, respectively, to produce a final prediction. There are various abstract methods to accomplish decision-level fusion, such as using logical operators, votes or weighted majority. The proposed hybrid of HAN and MLP is trained using the user-based and context-based features with a mix of fusion strategies. Figure 4 represents the architecture of the proposed *CanarDeep* model.

3.1 Hierarchical Attention Network (HAN

To learn the context-based features, the irchitectur, of the HAN classifier has an embedding lay, encolers and attention layers. In this research, the contex thased ELMo 5.5B model [12] is used to generate the word embedding to seed the classifier. The bi-d' ctic 1 C'.U with attention layer is then used to can use the essential meaning of the document. The mode', cludes t o levels of attentionword-level and sentence-n el. The differential contribution of various p. ts of the document to its essential meaning and conjugation ontext is considered when constructing the representation of the document. The encoders extract rule + context and the attention layers compute the degree of relevance of the sequence of tokens with respect to be document. The bi-directional GRU with atte. on layer is firstly used at word-level and repeated at the sentence level as follows:

• Word-level encoder and attention

An embedding matrix maps the discrete categorical variables into a vector of continuous numbers. For a given sentence with words w_{it} , $t \in [0, T]$, a word to the vector embedding matrix, W_{e} , $x_{it} = W_{e}w_{it}$ is built using ELMo. The vectorized tokens are the inputs for the next layer, the word encoding layer. In this research, a bidirectional GRU is applied to get annotations of the words by summarizing information. The forward GRU

 \vec{f} reads the sentence s_i from w_{il} to w_{iT} as given in (1):

$$\vec{h}_{it} = \overrightarrow{GRU}(x_{it}), t \in [1, T]$$
(1)

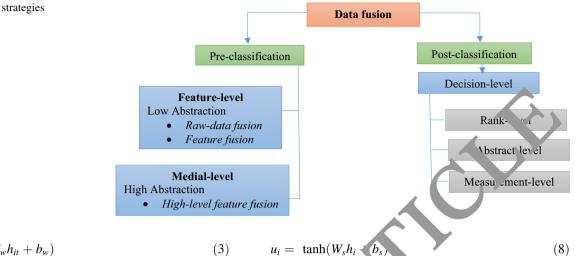
The backward GRU \overleftarrow{f} reads sentences from w_{iT} to W_{i1} , as given in (2):

$$\vec{h}_{it} = \overline{GRU}(x_{it}), t \in [T, 1]$$
(2)

The annotation of the word w_{it} is calculated by combining the forward and backward hidden states i.e.

 $h_{\rm it} = [\overrightarrow{h}_{\rm it}, \overleftarrow{h}_{\rm it}].$

The word-level attention layer extracts the words with major contributions to the essential meaning. These words form the sentence vector. That is, using a one-layer multi-layer perceptron (MLP) we calculate u_{it} to get the hidden representation of the h_{it} as given in (3):



$$u_{it} = \tanh(W_w h_{it} + b_w) \tag{3}$$

The layer uses the tanh function to ensure that the network does not falter. The tanh function achieves this by correcting input values to be between -1 and 1 and also maps zeros to near-zero. Next, the normalized importance, a_{it} is generated using a sigmoid or a softmax function that calculates the impact of the word as a similarity of u_{it} with a word-level context vector u_{w} as given in (4):

$$a_{it} = \frac{\exp(u_{it}^T u_w)}{\Sigma_t \exp(u_{it}^T u_w)}$$

After that, the weighted total of the word and tations is calculated using (5) thus generating the selence vector s_i :

$$s_i = \sum_t a_{it} h_{it} \tag{5}$$

Sentence-level encode d attention

Similar to the w. 1 lev 1 now the entire network is re-run on sentence that 's focusing on the sentence i. There is no erac. I ding layer as we already get sentence vectors s_i from we Uevel as input. The bidirectional GRU s oten e encoder is given in (6) & (7):

$$\vec{h}_{i:} = \overline{GR} \cup (i, L) \quad (6)$$

$$\vec{h}_{i:} = \overrightarrow{GR} \cup (i, L) \quad (7)$$

$$\overrightarrow{(s_i)}, t \in [L, 1] \tag{7}$$

The annotation of sentence i is computed by concatenating the forward and backward hidden states i.e. $h_i = [\overrightarrow{h}_i, \overleftarrow{h}_i].$

Similar to the word-level attention layer, the sentence-level attention layer extracts sentences that significantly convey the meaning of the document. Therefore, a one-layer MLP is used to calculate u_i and get the hidden representation of h_i as given in (8):

Likewise the normalized importance, a_i is also generated us guinoid or a softmax function. The similitude of u_i it a sentence-level context vector $u_{s,i}$ is care. 1 to characterize the significance of the sentence as a as given in (9):

$$\frac{\operatorname{expexp}(u_{i}^{T}u_{s})}{\Sigma_{i}\operatorname{expexp}(u_{i}^{T}u_{s})}$$

$$(9)$$

The weighted total of the sentence annotations is then computed to generate the document vector. The document vector v_i summarizes all the data of the sentences present in the document as given in (10):

$$v_i = \sum_i a_i h_i \tag{10}$$

Trainable weights and biases are again randomly initialized and jointly learned during the training process as shown in (11) and (12).

$$u_i = \tanh(W_s h_i + b_s) \tag{11}$$

$$a_i = \frac{\exp(u_i^T u_s)}{\sum_i \exp(u_i^T u_s)}$$
(12)

The final output is a document vector v_i which can be used as features for document classification as depicted by (13)

$$v_i = \sum_i a_i h_i \tag{13}$$

Finally, the document vector v is used to generate the final class. The final layer which uses a sigmoid activation takes as input v to output the classification result of the HAN sub-network as given in (14)

$$p = \text{ sigmoid } (W_c v + b_c) \tag{14}$$

The training loss is taken as the negative of the loglikelihood of the correct labels as shown in (15)

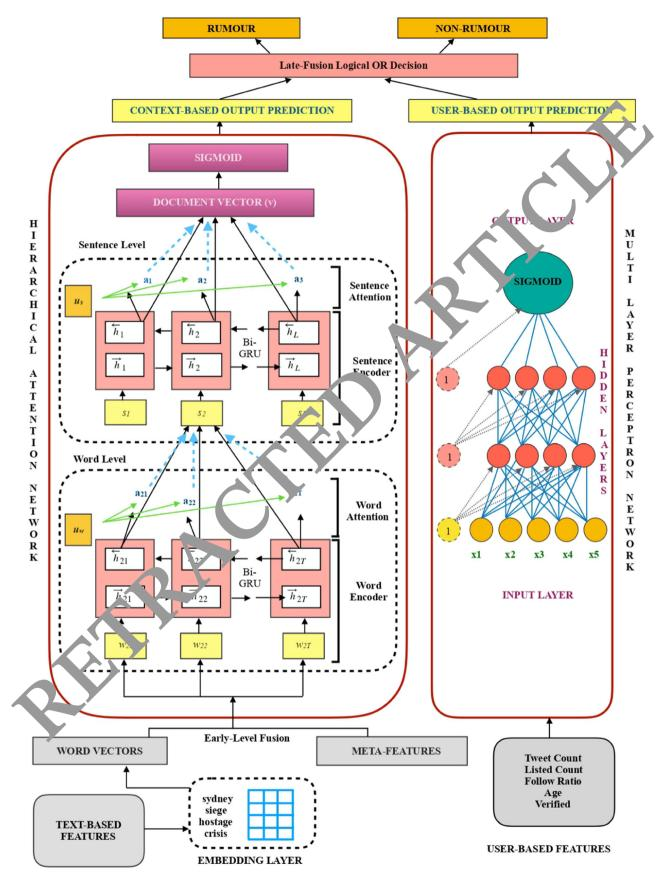


Fig. 4 The proposed *CanarDeep* model

$$L = -\sum_{d} \log p d_j \tag{15}$$

where j stands for the label of document d.

3.2 Multi-Layer Perceptron (MLP)

The MLP forms the second classifier of our hybrid model, and it takes the user-based features as input. It does so by using the back-propagation algorithm and adjusting the weights of the neurons after every backward pass, thus minimizing the error as much as possible and finally attaining convergence [30]. The MLP architecture used in this research is as follows: the input layer consists of five neurons, the two hidden layers consist of four neurons each, and the output layer has a single neuron with a sigmoid activation function which generates the final output class, i.e. rumour (positive class) or non-rumour (negative class).

Next, we fuse the outputs from the two classifiers, i.e. HAN and MLP using the logical OR operation to generate the final class for a particular post.

3.3 Decision-level fusion for classification

In the *CanarDeep* model, the output decisions from an the classifiers, i.e. HAN and MLP, are fused using the logical OR operation. If the decision from e, ther dassifier is that the given input is a rumour, there are input is classified as a rumour. The given input is classified as a non-rumour if and only if both the classifier decide that the input is a non-rumour. Table 1 to trates the logical OR operation.

The OR operation here to d bunk a rumour with maximum possibility. In oth the classifiers detect the post as rumour then it is mefue, by a rumour. Textual content and its meta-feat are provide valuable markers to indicate a rumour, and therefore even if only the context-based classifier i indicative of rumour, the output is marked as rumour. The is b cause rumours are driven based on psychology and behaviour of users which may alter with charge indicates a confusion and anxiety or due to

Table 1 Decision-level fusion using logical OR

HAN	MLP	Decision
+ (Rumour)	+ (Rumour)	Rumour
- (Non- Rumour)	- (Non- Rumour)	Non-Rumour
+ (Rumour)	- (Non-Rumour)	Rumour
- (Non-Rumour)	+ (Rumour)	Rumour

Table 2 Parameters used for HAN and MLP classifier

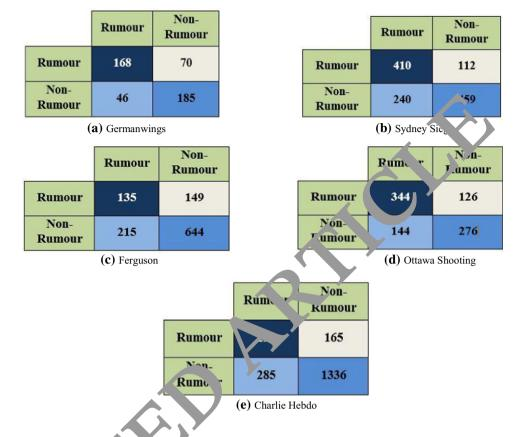
Parameter	Value
HAN	
Embedding Dimension	300
Bi-GRU Units	150
Hidden Units	300
Return Sequences	True
Trainable	Гrue
Non-Linearity Function	. Lu
Loss Function	Bin. Crossentropy
Optimizer	A dam
Dropout	0.5
Word Embedding	ELMo 5.5B
Batch Size	128
Epochs	7
Maximum Vocab lary ize	20,000
Maximum Sentence Tenge.	50
Maximum Sentence N der	5
MLP	
Max Iteratio s	10
er	Adam
Learn g Rate Initializer	0.01
Patch size	200
Ny of Hidden Layers	2
Units in each Hidden Layer	4
Tolerance	1e-4
Activation Function	ReLu

uncertainty. Hence, even a non-suspicious account can spread rumours. Likewise, if a user profile is identified suspicious using the user-based classifier, it is also marked as rumour. The primary notion is that intelligent bots and masqueraded profiles tend to use professional services for believable content writing tactics which can often be missed by the context-based classifier. Thus, the ORing decides to discard a post only if both the classifiers classify it as a non-rumour.

4 Results and discussion

Two events in the PHEME dataset suffer from the class imbalance problem. These are Charlie Hebdo (CH) and Ferguson (FS), where the data are skewed towards the nonrumour category in comparison to the rumour category, while the other three i.e. Germanwings (GW), Ottawa Shooting (OS) and Sydney Siege (SS) do not. To resolve this, the performance of the *CanarDeep* model is examined with respect to each of the individual events to analyse how Fig. 5 Confusion matrices for

individual events in PHEME



well the model performs across the dataset. Data skewn, so or class imbalance sabotages a classification task and using accuracy as a performance metric may load to in prect interpretation & evaluation [31, 32]. A relative-to-eachclass measure (like ROC-AUC) is thus preferre l over the absolute measure (accuracy). *Fl*-Score,ecision and Recall have been used to evaluate the classifier performance.

There are various p^{-1} and ers that have been used for both the sub-network on an proposed model during the experiment. The r^{-1} use of the se parameters are shown in Table 2.

A good inderstanding of how the proposed model performed on dividu I events can be obtained by taking a look each word's confusion matrix. The confusion matrices (29, 30) are calculated by counting four values for each ent, namely, True Positives (TP), False Positives (FP), False Negatives (FN) and True Negatives (TN). The confusion matrices for each PHEME dataset event are shown in Fig. 5a through 5e, wherewith horizontal axis represents the actual class and the vertical axis represents the predicted class.

The AUC scores of the five events present in the PHEME dataset range from 0.64 to 0.74. Figure 6a through e displays the ROC curve for individual events. The proposed *CanarDeep* classifier performs better for two events,

namely, the Germanwings and Sydney Siege in comparison to the other three.

Our model performs fairly uniformly for all the five individual events in the dataset, as shown in Table 3. Precision values generated by the *CanarDeep* model outperform the CRF classifier [15] for three events. Recall values achieved by the *CanarDeep* model are also higher across four out of the five events with CH being an exception. The proposed model manages to achieve a precision-recall equilibrium, transcending the state-of-theart.

The SS event has the highest number of tweets among the events and does not suffer from the class imbalance problem too. The highest improvement in the F1 score is observed for this event with an improvement of 40.43%, as noted in Table 3. A significant improvement in the recall score is observed for four events accounting for CanarDeep's overall superior performance over the CRF classifier. Moreover, the proposed model does not let the event datasets suffering from class imbalance hamper its performance, another qualitative improvement over the CRF classifier. As compared to CRF which has F1 score of 0.636 for CH and 0.465 for FS, CanarDeep achieves F1 of 0.715 for CH and 0.606 for FS, respectively. The proposed model follows a similar trend with datasets that are free from the class imbalance problem. Superior F1 scores are obtained for the GW, SS and OS events in comparison to

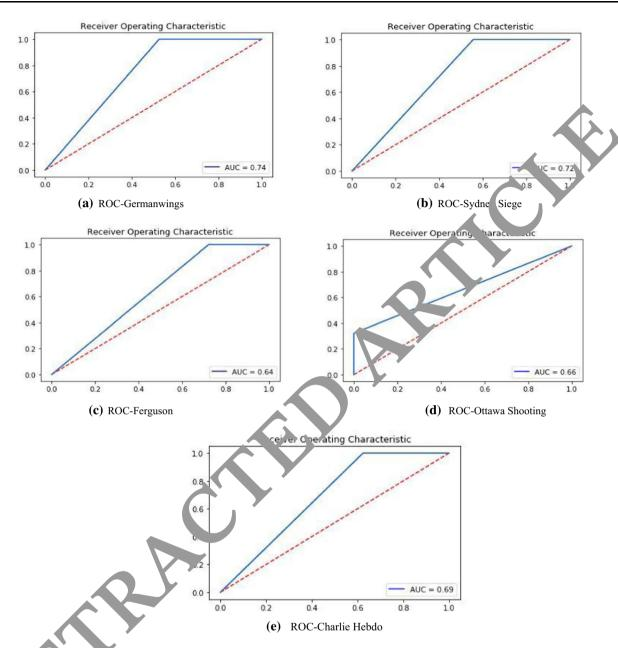


Fig. 6 ROC curve for indiv aual events in PHEME

the CPF clastifier. Our previous work using attentionbar d residual network (ARN) [26] which reported an impromente over the state-of-the-art CRF in terms of recall an F1 scores were also compared to *CanarDeep*. The effectiveness of the *CanarDeep* model is assessed using the whole dataset, i.e. all the five events combined. Table 4 depicts the performance results on the complete data.

Thus, training the hybrid HAN and MLP using userbased and context-based features with a mix of fusion strategies outperforms the existing state-of-the-art model for all the three metrics.

5 Conclusion

Rumours thrive in adversarial situations due to their high manipulative power and the inability of naïve users to differentiate between legit and false content. It is thus imperative to determine the potential rumour candidate at its emergence. As a key to classify online rumours, a deep learning model was proposed which coalesced information from two classifiers to label tweets as rumours in benchmark PHEME dataset. Two different input types, namely context-based and user-based were learned separately using the classifiers (HAN for context-based and MLP for userbased). The output predictions of these were then combined

Table 3	Classifier	performance	for	individual	events
Table J	Classifici	periormanee	101	marviauai	CVCIIIIS

Event	Metric	CRF [15]	CanarDeep
GW	Р	0.743	0.753
	R	0.668	0.755
	Fl	0.704	0.754
СН	Р	0.545	0.732
	R	0.762	0.698
	Fl	0.636	0.715
OS	Р	0.841	0.695
	R	0.585	0.696
	Fl	0.690	0.695
SS	Р	0.764	0.721
	R	0.385	0.717
	Fl	0.512	0.719
FS	Р	0.566	0.613
	R	0.394	0.599
	Fl	0.465	0.606

GW	Germanwings,	CH	Charlie	Hebdo,	OS	Ottawa	Shooting,
SS,S	ydney Siege, FS	Ferg	uson, P F	Precision,	R Re	ecall, F1	F1 score

Table 4 Performance on complete dataset

Model	Metrics			
	Р	R	<i>F</i> .	
CRF [15]	0.667	0.556	0.607	
ARN [26]	0.662	0.570	J.612	
CanarDeep	0.685	0. 92	0.634	

using a logical OR decision-level operation to finally classify the tweets. The constrained asing early-level fusion to concatenate textual and ceta-features as context-based features are the fit coes not isolate interactions between correlated features whereas the advantage of using decision-level usion for final output is that the model needs not synchronize between different types of features. The robustness of the technique is validated for both individual even under a whole dataset. The experimental evaluation reveals operior performance in comparison with the existing state-of-the-art with a 4.45% gain in F1-score.

As rumours can harm and do irreparable damage, it is equally important to achieve high performance with interpretability and verifiability of decisions. We intend to use explainable artificial intelligence (XAI) to realize the action traceability and build robust, trustworthy and unbiased learning models to detect rumours in social data streams. Further future work also includes using characteristics of breaking news and long-standing rumours for training learning models. Also, the current research only uses the rumour and non-rumour categories to label the post but future studies need to develop models that identify fine-grain rumour categories such as dread rumours, wish rumours, wedge-driving rumours and reputation rumours.

Authors' contributions All the authors have equally contributed in he manuscript preparation.

Funding No Funding has been received.

Availability of data and materials Publely accessible data have been used by the authors.

Code availability Can be made availa is on request.

Declarations

Conflict of interest be aumors certify that there is no conflict of interest in the subject. Let discussed in this manuscript.

Ethics approve. In work conducted is not plagiarized. No one has been harmed in this work.

Constant to participate All the authors have given consent to submit the maluscript.

Consent for publication Authors provide their consent for the publication.

References

- Bounegru L, Gray J, Venturini T, Mauri M (2018) A Field Guide to'Fake News' and Other Information Disorders. A Field Guide to" Fake News" and other information disorders: a collection of recipes for those who love to cook with digital methods. Public Data Lab, Amsterdam.
- Li G, Dong M, Yang F, Zeng J, Yuan J, Jin C, Zheng B (2020) Misinformation-oriented expert finding in social networks. World Wide Web 23(2):693–714
- Zubiaga A, Aker A, Bontcheva K, Liakata M, Procter R (2018) Detection and resolution of rumours in social media: a survey. ACM Comput Surveys (CSUR) 51(2):1–36
- Chen C, Wen S, Zhang J, Xiang Y, Oliver J, Alelaiwi A, Hassan MM (2017) Investigating the deceptive information in Twitter spam. Futur Gener Comput Syst 72:319–326
- Kumar A, Sangwan SR (2019) Rumor detection using machine learning techniques on social media. In: International conference on innovative computing and communications. Springer, Singapore, pp 213–221.
- Alrubaian M, Al-Qurishi M, Alamri A, Al-Rakhami M, Hassan MM, Fortino G (2018) Credibility in online social networks: a survey. IEEE Access 7:2828–2855
- Kumar A, Sharma H (2020) PROD: A potential rumour origin detection model using supervised machine learning. In: International Conference on Intelligent Computing and Smart Communication 2019. Springer, Singapore, pp 1269–1276.
- Gu J, Wang Z, Kuen J, Ma L, Shahroudy A, Shuai B, Liu T, Wang X, Wang G, Cai J, Chen T (2018) Recent advances in convolutional neural networks. Pattern Recogn 77:354–377

- 9. Otter DW, Medina JR, Kalita JK (2020) A survey of the usages of deep learning for natural language processing. IEEE Trans Neural
- Netw Learning Syst 32(2):604–624
 10. Young T, Hazarika D, Poria S, Cambria E (2018) Recent trends in deep learning based natural language processing. IEEE Comput Intell Mag 13(3):55–75
- 11. Yang Z, Yang D, Dyer C, He X, Smola A, Hovy E (2016) Hierarchical attention networks for document classification. In: Proceedings of the 2016 conference of the North American chapter of the association for computational linguistics: human language technologies, pp 1480–1489.
- Peters ME, Neumann M, Iyyer M, Gardner M, Clark C, Lee K, Zettlemoyer L (2018) Deep contextualized word representations. arXiv preprint arXiv:1802.05365.
- Kumar A (2021) Contextual semantics using hierarchical attention network for sentiment classification in social internet-ofthings. Multimedia Tools Appl. https://doi.org/10.1007/s11042-021-11262-8
- Ting FF, Sim KS (2017) Self-regulated multilayer perceptron neural network for breast cancer classification. In: 2017 International Conference on Robotics, Automation and Sciences (ICORAS). IEEE, New York, pp 1–5.
- Zubiaga A, Liakata M, Procter R (2017) Exploiting context for rumour detection in social media. In: International Conference on Social Informatics. Springer, Cham, pp 109–123.
- 16. Zubiaga A, Wong Sak Hoi G, Liakata M, Procter R (2016) PHEME dataset of rumours and non-rumours [Internet]. figshare; 2016 [cited 2020 May 24]. Available from: https://figshare.com/ articles/PHEME_dataset_of_rumours_and_non-rumours/ 4010619/1
- Cao J, Guo J, Li X, Jin Z, Guo H, Li J (2018) Automatic rumor detection on microblogs: A survey. arXiv preprint arXiv 1807 03505.
- Takahashi T, Igata N (2012) Rumor detection on treater. In: Tr. 6th International Conference on Soft Computing and a telligent Systems, and The 13th International Symposium on Accured Intelligence Systems. IEEE, New York, pr 452–457.
- Kumar A, Singh V, Ali T, Pal S, Sing J (2020) Empirical evaluation of shallow and deep classifiers or rur or detection. In: Advances in computing and colligent systems. Springer, Singapore, pp 239–252.
- 20. Bhattacharjee U, Srijith PK Desark, MS (2019) Term specific tf-idf boosting for detection i rumo rs in social networks. In: 2019 11th international conference or communication systems & networks (COMSNULTS). I. E, New York, pp 726–731.

- Chen T, Li X, Yin H, Zhang J (2018) Call attention to rumors: Deep attention based recurrent neural networks for early rumor detection. In: Pacific-Asia conference on knowledge discovery and data mining. Springer, Cham, pp 40–52.
- 22. Ma J, Gao W, Mitra P, Kwon S, Jansen BJ, Wong KF, Cha M (2016). Detecting rumors from microblogs with recurrent neural networks. In: Proceedings of IJCAI. 1, 3, 5, 6
- Nguyen TN, Li C, Niederée C (2017) On early-state debunking rumors on twitter: Leveraging the wisdom of task corrers. In: International conference on social informatic. Springer, Cham, pp. 141–158.
- 24. Guo H, Cao J, Zhang Y, Guo J, Li J (2015) mor de ecton with hierarchical social attention network. Proc. ling of the 27th ACM international conference on information and knowledge management, pp 943–951.
- 25. Vijee A, Mahapatra A, Shy nkris, A Jurthy S (2018) A hybrid approach to rumour detersion in microblogging platforms. In: 2018 International conference or advances in computing, communications and internatics (ICACCI). IEEE, New York, pp 337–342.
- 26. Kumar A, Shrivas, (a A (20, 0) Rumour detection in benchmark dataset using tter ion-based residual networks. Int J Adv Sci Technol 29(3): 682. ketrieved from http://sersc.org/journals/ index.obp/IJAST/a_ie/view/31956
- 27. Kuma A 21) Rumour stance classification using A hybrid of capsule p two x and multi-layer perceptron. Turkish J Comput Math Ed c (TURCOMAT) 12(13):4110–4120

Yumar A, Sachdeva N (2021) Multimodal cyberbullying detection using capsule network with dynamic routing and deep convolutional neural network. Multimedia Syst. https://doi.org/10. 1/007/s00530-020-00747-5

- 2^o. Saito T, Rehmsmeier M (2015) The precision-recall plot is more informative than the ROC plot when evaluating binary classifiers on imbalanced datasets. PloS one 10(3):e0118432.
- Hand DJ (2012) Assessing the performance of classification methods. Int Stat Rev 80(3):400–414
- Sangwan SR, Bhatia MPS (2020) D-BullyRumbler: a safety rumble strip to resolve online denigration bullying using a hybrid filter-wrapper approach. Multimedia Syst, pp 1–17.
- Kumar A, Dikshit S, Albuquerque VHC (2021) Explainable Artificial Intelligence for Sarcasm Detection in Dialogues. Wireless Commun Mobile Comput***.

Publisher's Note Springer Nature remains neutral with regard to jurisdictional claims in published maps and institutional affiliations.

