

# City Research Online

## City, University of London Institutional Repository

**Citation:** Qureshi, H. K., Rizvi, S., Saleem, M., Khayam, S. A., Rakocevic, V. & Rajarajan, M. (2013). Evaluation and improvement of CDS-based topology control for wireless sensor networks. Wireless Networks, 19(1), pp. 31-46. doi: 10.1007/s11276-012-0449-9

This is the accepted version of the paper.

This version of the publication may differ from the final published version.

Permanent repository link: https://openaccess.city.ac.uk/id/eprint/15287/

Link to published version: https://doi.org/10.1007/s11276-012-0449-9

**Copyright:** City Research Online aims to make research outputs of City, University of London available to a wider audience. Copyright and Moral Rights remain with the author(s) and/or copyright holders. URLs from City Research Online may be freely distributed and linked to.

**Reuse:** Copies of full items can be used for personal research or study, educational, or not-for-profit purposes without prior permission or charge. Provided that the authors, title and full bibliographic details are credited, a hyperlink and/or URL is given for the original metadata page and the content is not changed in any way.

City Research Online: <a href="http://openaccess.city.ac.uk/">http://openaccess.city.ac.uk/</a> <a href="publications@city.ac.uk/">publications@city.ac.uk/</a>

## Editorial Manager(tm) for Wireless Networks Manuscript Draft

## Manuscript Number:

Title: Evaluation and Improvement of CDS-based Topology Control for Wireless Sensor Networks

Article Type: Manuscript

Keywords: Topology Control, Topology Maintenance techniques, Connected Dominating Set

Corresponding Author: Mr. Hassaan Khaliq Qureshi, M.Phil

Corresponding Author's Institution: City University, London & NUST, Pakistan

First Author: Hassaan Khaliq Qureshi, M.Phil

Order of Authors: Hassaan Khaliq Qureshi, M.Phil; Sajjad Rizvi, B.S; Muhammad Saleem, M.Sc; Syed Ali Khayam, Ph.D; Veselin Rakocevic, Ph.D; Muttukrishnan Rajarajan, Ph.D

# Evaluation and Improvement of CDS-based Topology Control for Wireless Sensor Networks

Hassaan Khaliq Qureshi\*†, Sajjad Rizvi\*, Muhammad Saleem<sup>‡</sup>, Syed Ali Khayam\*,
Veselin Rakocevic<sup>†</sup> and Muttukrishnan Rajarajan<sup>†</sup>

\*School of Electrical Engineering & Computer Science (SEECS)
National University of Sciences & Technology (NUST), Pakistan.
Email: {hassaan.khaliq, sajjad.rizvi, ali.khayam}@seecs.edu.pk

†School of Engineering and Mathematical Sciences, City University, London, UK
Email: {hassaan.qureshi.1, V.Rakocevic, R.Muttukrishnan}@city.ac.uk

<sup>‡</sup>Center for Advanced Studies in Engineering (CASE)

Email: msaleem@case.edu.pk

Abstract—The Connected Dominating Set (CDS) principle has emerged as the predominant method for energy-efficient discovery and clustering of power-/location-unaware WSN nodes. While many CDS discovery protocols have been proposed recently, a one-to-one comparative evaluation of these protocols has not been performed on judicious metrics. In this paper, we perform a simulation-based evaluation of three prominent CDS based protocols (CDS-Rule K, EECDS and A3) on the basis of message and energy overhead, residual energy, number of unconnected nodes, and convergence time. Our analysis shows that the protocols' performances vary significantly with different maintenance techniques and none of the existing protocols can outperform the others on all metrics. Based on this result, we identify somes performance-improving guidelines for CDS-based topology discovery and utilize these guidelines to propose a new protocol, Clique-based CDS Discovery (CCDS). We show that CCDS provides considerably better performance than existing protocols in most operational scenarios.

#### I. INTRODUCTION

Due to their inherent energy, cost and footprint constraints, Wireless Sensor Networks (WSNs) generally have limited computation, storage and communication resources. Moreover, lack of physical access and the anticipated large-scale deployments of sensor nodes prohibit battery recharging/replacement. Most practical WSN deployments employ clustering to conserve energy. In a clustered WSN topology, local nodes in a cluster communicate only with a clusterhead. Clusterheads form a tier-2 overlay networks which is used to rely packets to the base station.

Topology control (TC) for a clustered WSN is divided into two phases: 1) topology construction, in which a desired topology property is established in the network; and 2) topology maintenance, in which nodes switch their roles to cater for topological changes. The graph-theoretic Connected Dominating Set (CDS) principle has emerged as the most popular method for energy-efficient topology discovery [1], [7], [8], [9], [10], [11]. In CDS-based routing, a set of rich connectivity nodes acts as a virtual backbone for relaying

Part of this work appeared in the Proceedings of the 44th Annual Conference on Information Sciences and Systems (CISS), Princeton, USA, March 2010 [18].

packets in the network, while non-CDS nodes conserve energy by turning off their transceivers.

While it is well-established that CDS-based topology control has good energy efficiency [1], [7]-[11], a comprehensive comparative evaluation of these protocols has not been performed. Since the protocols have not been compared with each other, we do not understand the strengths and weaknesses of each protocol and good design principles that we should be mindful of when design CDS-based topology discovery protocols. Moreover, a set of meaningful performance metrics, which can be used for judicious performance evaluation, have not been established; each protocol uses its own metrics which are generally inconsistent with other studies. Finally, all of the existing studies focus solely on energy efficiency and connectivity during topology construction only and ignore the topology maintenance phase which is bound to arise as sensors switch roles due to energy depletion or other causes. Finally, scalability of CDS-based topology is not evaluated on varyingsized sensor fields<sup>1</sup>, which again limits our understanding of the usefulness of these protocols in different deployments.

In this paper, we evaluate and compare three prominent CDS based protocols using simulation studies on different network topologies.<sup>2</sup> The objectives of this study are: 1) to analyze the performance of CDS-based protocols over a large operational landscape in order to understand their strengths and weaknesses; 2) investigate the reasons behind the superior or inferior performances of these protocols; 3) identify a set of judicious performance evaluation metrics; and 4) utilize these insights to propose a new CDS-based protocol that exploits the lessons learnt by the performance evaluation and performs well in most operational scenarios.

We compare the performances of three prominent topology construction protocols, namely CDS-Rule K, EECDS and A3 [9], [10], [11], on the basis of five relevant metrics: message overhead, residual energy, energy overhead, number

<sup>1</sup>The average size of the sensor field used by current studies is 100 nodes [11].

<sup>2</sup>Other protocols [2]-[4] are subsets of these three topology control protocols.

of unconnected nodes and convergence time. Our performance evaluation reveals several interesting insights. For instance, the protocols provide reasonable performance during topology construction, but they fail to maintain the same performance in the topology maintenance phase. We also observe that the performances of these protocols differ considerably in static and dynamic scenarios. Moreover, we show that a lack of consistent performance metrics can be very misleading because a protocol performing well on one metric might incur serious performance degradations for another metric. Finally, we observe that protocols using link/physical layer side-information (e.g., use of signal strength in A3) lead to a non-uniform distribution of energy resources during the topology maintenance phase.

Using the insights from the results of simulation studies, we propose a Clique-based CDS (CCDS) discovery/maintenance protocol which exploits the broadcast nature of the wireless transmissions to reduce the message complexity. To improve the scalability and energy efficiency of the protocol, we use the number of 2-cliques present in the network. We demonstrate through simulations that CCDS performs considerably and consistently better than EECDS, A3 and CDS-Rule K protocols in most operational scenarios.

The rest of this paper is organized as follows. Section II provides background information on topology construction and maintenance. Section III summarizes the empirical evaluation process with discussions on simulation results for CDS-Rule K, EECDS and A3 protocols. Section IV summarizes the performance guidelines for CDS-based topology construction protocols. Section V describes the CCDS protocol. We summarize salient findings of this paper in Section VI.

#### II. BACKGROUND

In this section, we provide background on the topology construction and maintenance phases of a topology control protocol. We also describe three existing topology construction protocols—CDS-Rule K, A3 and EECDS—used for comparative study in this paper. To the best of the authors' knowledge, there are no existing studies on comparison of topology control protocols.

#### A. Topology Construction Protocols

Historically, energy conserving topologies for WSNs were constructed by adjusting the transmission powers of sensor nodes [1], [5]. Some other techniques preserve energy using the nodes' geographical location information [6]. However, power control and location awareness are expensive propositions (in terms of energy consumption, footprint and cost) and hence are difficult to realize in practical WSN deployments. As an alternative to power/location awareness, a CDS-based graph-theoretic solution was proposed in [7] in which a vertex dominating itself and all the adjacent vertices forms a cluster in the graph. Energy is then conserved by routing data through these clusterheads. A similar solution was proposed in [8] which uses independent dominating sets with lower IDs node

acting as the cluster heads. Since these seminal papers, CDS-based WSN clustering has received significant attention and is now widely considered the predominant method for energy-efficient topology construction in WSNs.

In the rest of this section, we only focus on the three protocols used in this study. Other protocols are derived from these three base protocols.

1) CDS-Rule K and EECDS Protocols: In [9], the authors propose a CDS-Rule K protocol by utilizing the marking and pruning rules. CDS-Rule K starts with a big set of nodes and allows nodes to exchange their neighbors lists. A node remains marked if there is at least one pair of unconnected neighbors and un-marks itself if it determines that all of its neighbors are covered with higher priority. This is indicated by a level of the node in the tree. Similarly, the authors of [10] propose an Energy-Efficient CDS (EECDS) protocol for finding a CDS in an arbitrary connected graph. The node elects itself as a clusterhead and all its neighbors are marked as covered for finding a Maximal Independent Set (MIS). The covered nodes further pass this message to 2-hop neighbors which are uncovered and start competing to become clusterheads. Once the clusterhead is chosen, the process repeats with the 4-hop neighbors until no uncovered node is left. Finally, all the covered non-clusterhead nodes compete to become gateways to form a CDS. In EECDS, nodes maintain the clusterhead role by gathering neighbor information which results in large message overhead.

2) The A3 Protocol: A3 is a topology construction protocol [11] that forms a sub-optimal connected dominating set (CDS) acting as a virtual backbone. A3 uses a selection metric based on the remaining energy of the nodes. The nodes at the farthest distance from the parent are selected as active nodes. Consequently, fewer nodes are selected in the CDS tree based on the received signal strength which in turn leads to an overhead of long distance communication. The nodes may enter into active/ dormant states based on the messages exchanged between them.

The protocols described above build the reduced topology but do not maintain it. Consequently, the optimal topology deplete the battery of CDS nodes rapidly which directly reduces the network lifetime. There are other protocols [13]–[16] which improve the overall lifetime of the network through different topology maintenance techniques. However, we skip discussion on these protocols as they are not usable in context of topology construction protocols.

#### B. Topology Maintenance

Topology maintenance techniques are classified as static, dynamic and hybrid techniques and can be further subdivided on the basis of time and energy triggering mechanisms. In this paper, we only focus on maintenance of the protocols based on energy thresholds. In this section, we present the topology maintenance techniques which we subsequently use in the evaluation of the selected CDS-based protocols.

1) Static Topology Maintenance: Static topology maintenance techniques calculate all the possible set of CDS trees

during the initial topology construction time and then rotate the possible set of CDS trees. However, the set of CDS trees can be restricted based on the nodes density.

Static techniques can be triggered based on energy and time thresholds which allow the rotation between the a priori constructed CDS trees. If the network is sparse, static techniques do not build completely disjoint CDS trees. Static techniques make use of notification and reset messages sent to a sink node which then selects a new CDS tree. The performance of static techniques mainly depends on the topology construction protocol. If a topology construction protocol is energy efficient then it is more likely that it will perform better with static maintenance techniques.

- 2) Dynamic Topology Maintenance: Dynamic topology maintenance methods do not make a priori calculations to determine the next possible set of nodes that form a CDS tree after the current set of nodes is no longer optimal, e.g. when the energy threshold is reached. Dynamic techniques are generally more time and energy consuming because they switch the topology based on the actual status of the CDS tree. On the other hand, they are better in terms of selecting the most capable set of nodes in the network. Dynamic techniques can also be time/energy triggered. An example of dynamic topology maintenance can be found in [17] in which network topology is changed in rounds based on a time-based triggering criterion.
- 3) Hybrid Topology Maintenance: In a hybrid mechanism, a set of potential CDS sets are pre-constructed and rotated based on time and energy thresholds. If existing CDS sets degrade performance, a new topology is built by invoking a dynamic technique. This process allows new CDS set in the possible combination that was built at the start with static method. Hybrid methods work best with energy-based triggering because time-based methods invoke CDS tree updates too frequently, thereby resulting in large message overhead.

# III. PERFORMANCE EVALUATION OF CDS-RULE K, EECDS AND A3 PROTOCOLS

Simulation-based performance evaluation is the most widely-used method to ascertain properties of ad-hoc protocols. While topology construction protocols have been an active research for the past few years, several shortcomings exist in the simulation environment which is used to evaluate these protocols. We summarize a few of these shortcomings in the following.

- Lack of consistent evaluation metrics: Existing studies evaluate the performance of their protocols on the basis of a few metrics which are not even used consistently across different studies [9]–[11]. This impacts the credibility of the evaluation process in two ways. First, biases in the performance analysis go unnoticed. Second, the proposed protocols may not be performing well in terms of other metrics thereby limiting their scope.
- Lack of evaluation on diverse network topologies: The reported simulation studies of topology construction protocols assume - in general - a fixed network topology

- and report the selected metric values. On one hand, it represents a biased evaluation affecting the credibility of the whole process. On the other hand, it does not unveil the performance of a protocol on diverse network topologies under topology maintenance. Consequently, its overall standings remains in the shadow.
- Lack of one-to-one comparative evaluation: Mutual comparison of the prominent protocols over a range of relevant metrics has not been done before for different topology construction protocols using maintenance techniques. This is the prime objective of this work as such comparative analysis should help one to identify and learn from the strengths and weaknesses of each protocol.

In the following subsections, we provide a comprehensive performance analysis of the selected protocols. In this context, we first describe our evaluation framework which is followed by the definitions of the metrics used for performance evaluation. Subsequently, we discuss the results obtained from simulation of each protocol in different network topologies.

#### A. Simulation Setup

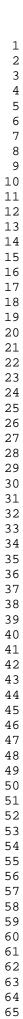
We used the Atarraya Simulator [12] designed specifically for the evaluation of WSN topology control protocols. The simulator allows the scalability of the underlying network with the ease of selecting different network parameters, such as area, transmission range, etc. We report results for experiments with varying node densities while keeping the transmission range of nodes to a fixed value of 42m. We also performed experiments with varying transmission ranges, but we skip those results as they did not provide any new insight. We assumed that the nodes are deployed randomly on a two-dimensional plane of  $600\text{m} \times 600\text{m}$ . The network size was varied from 50--250 nodes. The nodes can communicate with each other using full duplex wireless radios that conform to 802.15.4 wireless standard.

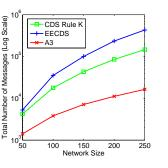
Each reported result is averaged over 50 simulation runs and the data packet size equals 25 bytes with no packet loss at the data link layer. Each node was assigned initial energy level of 1 Joule. The energy consumed during actuation equals 50nJ/bit while the energy consumed during communication is  $100PJ/m^2$ . We assume a energy threshold of 10% for energy triggered technique.

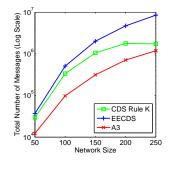
In case of static maintenance, total number of reduced topologies were restricted to three. We do not report results of time-based triggering due to its very minor impact on the performance criteria. We now provide the definitions of the metrics used to compare the performance of the protocols in the following subsections.

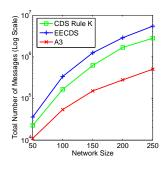
## B. Performance Evaluation Metrics

The major function of a topology construction protocol is to build a routing backbone so that the data can be collected from each individual nodes. The function needs to be carried out under a set of constraints posed by the ad hoc nature of wireless networks and resource-constrained sensor nodes. Therefore, topology must be built with minimum of the



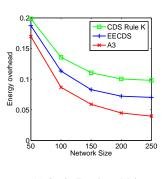


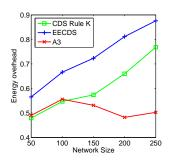


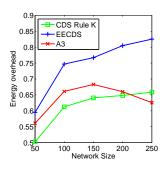


- (a) Static Topology Maintenance
- (b) Dynamic Topology Maintenance
- (c) Hybrid Topology Maintenance

Fig. 1. Total number of exchanged messages under varying network sizes.







- (a) Static Topology Maintenance
- (b) Dynamic Topology Maintenance
- (c) Hybrid Topology Maintenance

Fig. 2. Energy overhead under varying network sizes.

signaling overhead in order to keep the network operational for an extended period of time. Secondly, we would also like to gain maximum network connectivity under topology maintenance. Keeping in view of all these considerations, we carefully select a set of metrics that cover almost every aspect of topology control protocols. The definition of performance metrics are given below.

Definition 1: Message overhead is defined as the total number of control packets—sent or received—generated during one run of an experiment.

Definition 2: Energy overhead is defined as the fraction (or percentage) of the total network energy consumed during one run of an experiment.

Definition 3: Unconnected nodes refers to the number of nodes which are disconnected from the sink node at the end of an experiment.

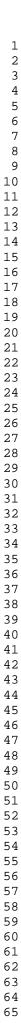
Definition 4: Residual energy is defined as the minimum node energy in the CDS tree at the end of an experiment.

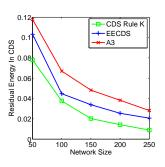
Definition 5: Convergence time is defined as the time taken for the execution of a protocol until the finishing criteria.

#### C. Simulation Results

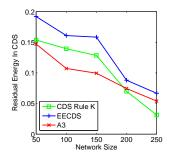
We have divided our discussion on simulation results into four subsections. First, we discuss the results of message overhead for all the three protocols using static, dynamic and hybrid topology maintenance techniques. Subsequently, we elaborate the performance of the protocols under the remaining (energy efficiency, number of unconnected nodes and convergence time) metrics.

1) Message overhead: Fig. 1 shows the metric values for energy-based maintenance techniques. As the network size and node density grow, message overhead of all the three protocols rises exponentially under static, dynamic and hybrid maintenance. Moreover, the number of exchanged messages are greater in dynamic and hybrid cases. Message overhead of EECDS and CDS-Rule K is significantly higher than A3. This is caused by the two phase topology construction process utilized by these protocols. In comparison, A3 generates fewer messages because it chooses the distant nodes which consequently leads to quick convergence of the protocol. For CDS-Rule K, the number of messages starts decreasing with increase in the number of nodes as shown in Fig. 1(b). This is because of only a few nodes remain in the network or CDS

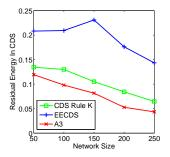




(a) Static Topology Maintenance

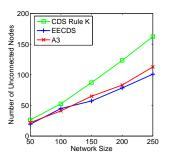


(b) Dynamic Topology Maintenance

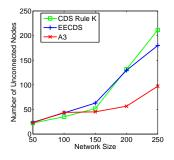


(c) Hybrid Topology Maintenance

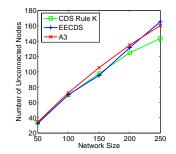
Fig. 3. Residual energy under varying network sizes.



(a) Static Topology Maintenance



(b) Dynamic Topology Maintenance



(c) Hybrid Topology Maintenance

Fig. 4. Number of unconnected nodes under varying network sizes.

tree (see Fig.4(b)).

2) Energy Overhead and Residual Energy: Figs. 2 and 3 show energy overhead and residual energy for the three protocols under static, dynamic and hybrid topology maintenance with energy-based triggering.

The CDS-Rule K protocol uses marking and pruning rules while EECDS uses a two-phase process for topology construction which leads to higher energy overhead. This trend is visible in Fig. 2(a). Remember that in static maintenance we restricted the number of reduced topologies to three. Moreover, in static topology maintenance the reduced topologies are pre-constructed. A3 protocol constructs the topology more efficiently when compared with the other two protocols. This process allows A3 protocol to have more residual energy when compared with EECDS and CDS-Rule K protocol as shown in Fig.3(a). Therefore it can be concluded that protocols with efficient topology construction techniques are well suited with static maintenance techniques.

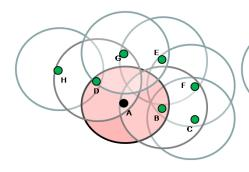
Fig. 2(b) shows the energy overhead for all the three protocols under dynamic topology maintenance. An interesting observation is that, although EECDS consumes higher total energy, it has significantly better residual energy (Fig.3(b)). On the other hand, A3 consumes lesser total energy but its

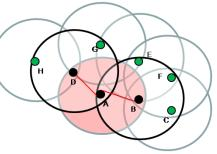
TABLE I Average Convergence Time for Varying Node Densities

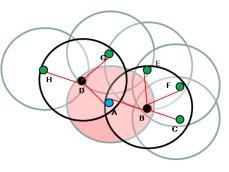
	CDS RuleK	EECDS	A3
Static	109.8456964	145.138414	35.74191423
Dynamic	110.8741247	144.4409789	35.77106899
Hybrid	110.2951523	145.0747253	35.88940367

residual energy is lower than EECDS and CDS-Rule K. This is due to non-uniform distribution of communication overhead which drains the battery of fewer nodes resulting in lower residual energy level.

The energy overhead of EECDS and CDS-Rule K increases with an increase in the number of nodes, while for A3 it starts decreasing with an increase in the number of nodes as shown in Fig. 2(c). As the node density rises, energy overhead of A3 decreases because it generates less message overhead in both static and dynamic cases. In comparison, rest of the protocols generated higher message overhead. Similarly, Fig.3(c) shows that the residual energy decreases with increase in the number of nodes for all the three protocols. As hybrid maintenance uses the properties of static and dynamic maintenance, the trends are similar when compared with dynamic maintenance technique.



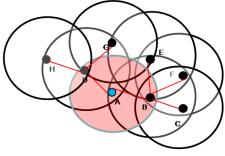


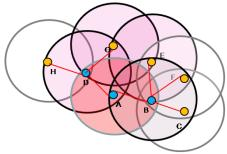


(a) Sink node initiates a clique discovery message.

(b) Neighboring nodes receive clique discovery message and rebroadcast it with their Node IDs which are received by A.

(c) A recognizes B and D as a clique whereas uncovered nodes receive broadcasted clique discovery message from covered nodes.





(d) Uncovered nodes check the Node ID and rebroadcast clique discovery message with their Node IDs.

(e) Nodes not receiving any response to their clique discovery message set a timeout period and go into sleep mode by sending a sleep message to the active clique set.

Fig. 5. An example of CDS discovery using the CCDS Protocol.

- 3) Number of unconnected nodes: The number of unconnected nodes with energy-based triggering for all the three protocols are shown in Fig. 4. A3 protocol have less number of unconnected nodes in the case of static and dynamic topology maintenance schemes. In CDS-Rule K, nodes remained marked if there is at least one pair of unconnected neighbor. The energy depletion of the marked node causes more number of unconnected nodes as shown in Fig. 4(a) and Fig. 4(b) respectively. On the other hand, new nodes become part of CDS due to maximal independent set formation in EECDS which allows to have more connected neighbors. Fig. 4(c) shows the number of unconnected nodes for hybrid topology maintenance. The number of unconnected nodes increases exponentially for all the three protocols and shows almost similar trend in case of all the three protocols.
- 4) Convergence time: The convergence time for all the three protocols are tabulated in Table.I.

A3 takes less execution time due to its nodes selection procedure which is based on signal strength. Since A3 converges quickly, its message overhead in the topology construction process is low as well. Consequently, it incurs less energy overhead leading to longer network lifetime.

# IV. PERFORMANCE GUIDELINES FOR CDS-BASED TOPOLOGY CONSTRUCTION PROTOCOLS

To learn from the performance evaluation of the last section, we now rephrase and summarize our deductions in terms of design guidelines that should be followed by a CDS-based topology control protocol.

Guideline 1: CDS must be formed with a large set of nodes-preferably proportional to the network size-in order to extend the network lifetime.

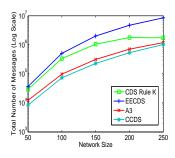
Inclusion of fewer nodes in the CDS tree results in a nonuniform distribution of energy overhead. Consequently, the active nodes run out of battery leading to a network partition.

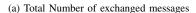
Guideline 2: Instead of relying only on connectivity properties of nodes, it is important that CDS nodes are chosen based on high energy nodes.

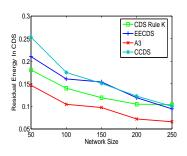
For instance, EECDS forms a maximal independent set and then nodes form a CDS which is more energy efficient than A3.

Guideline 3: Network connectivity can be improved by choosing diverse nodes to form the CDS.

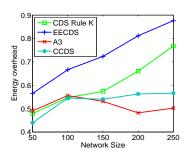
Network connectivity depends on the protocols which provides better coverage in terms of number of unconnected nodes under varying node density. This can be achieved by selecting



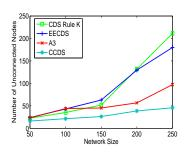




(b) Residual Energy in CDS







(d) Number of Unconnected Nodes

Fig. 6. Message overhead, Energy overhead and Unconnected nodes Vs. network size.

new set of nodes under maintenance operation. The CDS-Rule K (through marking and pruning rule) form a new CDS by selecting a similar set of nodes which remain active causing more unconnected nodes.

Guideline 4: Dynamic topology maintenance must be considered during the design of a topology control protocol.

Most contemporary protocols only focus on energy efficiency during topology construction protocols under static maintenance. However, it is equally important for a protocol to consider the dynamic maintenance operation. Recall that A3 performs differently under static and dynamic environment [see Fig.3].

Guideline 5: Message overhead is a critical parameter which must be reduced by an efficient topology control protocol.

Message overhead is an extremely important parameter and sensor network protocols should be optimized in this respect. It will not only result in optimal usage of network resources but also lead to stable and efficient protocol performance. EECDS and CDS-Rule K has highest message overhead which is partly responsible for their poor (unstable) performance.

In the following section, we utilize these insights to propose a new CDS-based topology construction protocol that outperforms existing protocols under different evaluation metrics.

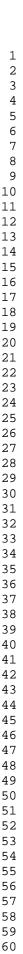
#### V. THE CCDS PROTOCOL

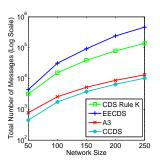
In this section, we introduce a Clique-based CDS Discovery (CCDS) protocol which is inspired from the performance guidelines learnt from existing protocols.

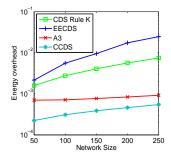
#### A. CCDS Protocol Description

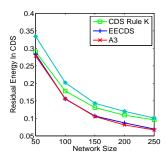
Cliques comprise parts of a graph in which all nodes are connected with each other. A simple arrangement for a node is to form a clique with its one hop neighbors by message broadcast which reduces the number of messages. A CCDS assumes no prior knowledge about the position or orientation of the nodes. However, nodes are aware of other nodes' IDs contained in the received network messages. This information is used to select a clique on first-come-first-serve basis; i.e., nodes in the selected clique receive and process messages in the order of delivery. The CCDS protocol is executed by selecting a node called an initiator node to be a clique of size 1. As the nodes get aware of the total number of nodes in the network, the initiator node then covers the clique of size 2, as discussed below, which is ultimately transformed into an active clique set henceforth referred to as the backbone nodes or CDS.

The CCDS protocol starts with an initiator node which can, for instance, be the sink node. CDS discovery then propagates by message rebroadcasting which is illustrated by









- (a) Total Number of exchanged messages
- (b) Energy overhead in CDS creation
- (c) Residual Energy in CDS Tree

Fig. 7. CCDS analysis under varying network sizes.

the example shown in Fig. 5. In this example, Node A acts as an initiator node and broadcasts a clique discovery message to all its neighbors to announce itself as a clique node. The message will be received by node B and node D located in the transmission range of Node A (see Fig. 5(b)). The nodes on reception of the discovery message, append their IDs and residual energy level to the message and broadcast it further. Note that neighbors of node A do not send any explicit response to node A. Instead, they simply repeat the broadcast of clique discovery message which allows node A to be aware of its neighbors. In this way, CCDS takes advantage of the broadcast mechanism for reducing the total number of messages exchanged during CDS discovery.

The broadcasts of nodes B and D are received by their neighbors enabling node A to recognize the clique of size 2 with node B and node D as shown in Fig. 5(c). Neighbors of node B and node D repeat the broadcast in a similar way and the process continues till the network is completely covered. We also point out here that the node sending a clique discovery message sets a timeout period to be aware of their neighbors. If no discovery message is received during this time interval, the node assumes itself as a leaf node. As the messages are exchanged, nodes send a recognition message back to the nodes from which they first received the message; in Fig. 5(d), uncovered nodes (e.g., nodes E, F and C in the present example) send a clique discovery message back to node B. Similarly, nodes G and H form a clique of size 2 after the exchange of messages with node D. As the nodes get aware of different cliques, they may go into sleep mode by setting up a wakeup timer. This is shown in Fig. 5(e) in which nodes H, G, E, F and C send a sleep message to backbone nodes by setting up a wakeup timer.

This completes the description of the protocol. We now provide the results for all the three protocols with CCDS in the next subsection.

## B. Performance Evaluation of CCDS

We evaluated the CCDS protocol with dynamic topology maintenance on the performance metrics defined earlier. Re-

TABLE II
AVERAGE CONVERGENCE TIME ON VARYING NODE DENSITY

	CCDS
Static	3.344072933
Dynamic	3.352350818
Hybrid	3.328147193

sults shown in Fig. 6 demonstrate that the underlying protocol achieves energy efficiency with low message complexity. The use of the broadcast nature of wireless channels allows the protocol to cover the end nodes, providing better information in constructing a new CDS tree. It also leads to uniform distribution of energy resources [see Fig. 6(b) and Fig. 6(c)]. Moreover, it has less number of unconnected nodes when compared with the other three protocols as shown in Fig. 6(d).

As discussed before, if a protocol constructs the reduced topologies efficiently then it is likely to perform better under static maintenance as CDS trees are rotated. The results shown in Fig.7 demonstrate that CCDS has low message complexity and hence is energy efficient. The convergence time of CCDS is also much lower than the other three protocols [see Table II].

#### VI. CONCLUSION

Performance evaluation is one of the critical component of a protocol engineering cycle. In this paper, we performed simulations to compare the performance of three prominent topology construction protocols; CDS-Rule K, A3 and EECDS over a large operational landscape. Our extensive empirical results demonstrated that A3 consumes less amount of energy due to its low message overhead. On the other hand, EECDS and CDS-Rule K, although consume higher energy than A3, achieve better residual levels that extend the overall network lifetime. We also showed that A3 converges quickly than the other two protocols.

Based on the simulation analysis of existing topology construction protocols, we formulated a set of guidelines that can be used to design efficient - in terms of energy and performance - CDS-based clustered WSN topologies. As a

65

proof of concept, we utilized these guidelines to propose a novel CDS-based protocol using 2-cliques in the network. We have shown through simulations that CCDS - the proposed protocol - performs efficiently and have less associated message overhead.

#### REFERENCES

- P. J. Wan, K. M. Alzoubi, and O. Frieder, "Distributed Construction of Connected Dominating Sets in Wireless Ad Hoc Networks," *IEEE INFOCOM*, 2002.
- [2] J. Wu and H. Li, "On calculating connected dominating set for efficient routing in ad hoc wireless networks," In Proceedings of the ACM international Workshop on Discrete Algorithms and Methods for Mobile Computing and Communications, pp. 7-14, 1999.
- [3] J. Wu and F. Dai, "An extended localized algorithm for connected dominating set formation in ad hoc wireless networks," In Proceedings of the *IEEE Transactions on Parallel and Distributed Systems*, pages 908-920, 2004.
- [4] H. Yanxiang and Z. Yuanyuan, "Topology Control in Wireless Sensor Networks with Interference Consideration," Springer Lecture Notes in Control and Information Sciences, vol. 344, pp. 202-206, October, 2006.
- [5] R. Ramanathan and R. Rosales-Hain, "Topology control of Multihop Wireless Networks Using Transmit Power adjustment," *IEEE Infocom*, pp. 404-413, 2000.
- [6] V. Rodoplu and T. H. Meng, "Minimum Energy Mobile Wireless Networks," *IEEE J. Selected Areas in Comm.*, vol. 17(8), pp. 1333-1344, August, 1999.
- [7] D. J. Baker and A. Ephremides, "The architectural organization of a mobile radio network via a distributed algorithm," *IEEE Transactions* on *Communications*, pp. 1694-1701, 1981.
- [8] M. Gerla and J. T. Tsai, "Multicluster mobile multimedia radio network," ACM Wireless Networks, vol. 1(3), pp. 255-265, 1995.
- [9] J. Wu, M. Cardei, F. Dai, and S. Yang, "Extended dominating set and its applications in ad hoc networks using cooperative communication," *IEEE Trans. on Parallel and Distributed Systems*, vol. 17(8), pp. 851-864, 2006.
- [10] Z. Yuanyuan, X. Jia, and H. Yanxiang, "Energy efficient distributed connected dominating sets construction in wireless sensor networks," In Proceedings of the ACM International Conference on Communications and Mobile Computing, pp. 797-802, 2006.
- [11] P. M. Wightman and M. A. Labrador, "A3: A Topology Construction Algorithm for Wireless Sensor Network," Proc. IEEE Globecom, 2008.
- [12] P. M. Wightman and M. A. Labrador, "Atarraya: A Simulation Tool to Teach and Research Topology Control Algorithms for Wireless Sensor Networks," Create-Net 2nd International Conference on Simulation Tools and Techniq, SIMUTools, 2009.
- [13] Y. Xu, J. Heidemann, and D. Estrin, "Adaptive Energy-Conserving Routing for Multihop Ad Hoc Networks," Research Report 527, USC/Information Sciences Institute, October, 2000.
- [14] Y. Xu, J. Heidemann, and D. Estrin, "Geography-informed Energy Conservation for Ad Hoc Routing," In Proceedings of the 7th Annual International Conference on Mobile Computing and Networking, pp. 70-84, 2001.
- [15] B. Chen, K. Jamieson, H. Balakrishnan, and R. Morris, "Span: An Energy-Efficient Coordination Algorithm for Topology Maintenance in Ad Hoc Wireless Networks," *Wireless Networks*, vol. 8(5), pp. 481-494, 2002.
- [16] R. Iyengar, K. Kar, and S. Banerjee, "Low-coordination Topologies for Redundancy in Sensor Networks," In Proceedings of the 6th ACM International Symposium on Mobile Ad Hoc Networking and Computing, pp. 332-342, 2005.
- [17] W. B. Heinzelman, A. P. Chandrakasan, and H. Balakrishnan, "Energy-Efficient Communication Protocol for Wireless Microsensor Networks," In Proceedings of 33rd Hawaii International Conference on System Sciences, January, 2000.
- [18] H. K. Qureshi, S. Rizvi, M. Saleem, S. A. Khayam, V. Rakocevic, and M. Rajarajan, "An Energy Efficient Clique-based CDS Discovery Protocol for Wireless Sensor Networks," accepted at 44th Annual conference on Information Sciences and Systems (CISS), March, 2010.

Hassaan Khaliq Qureshi completed the bachelor degree in Electrical Engineering with a first class honors. He worked in A.E.S.L (Caterpillar) Private Ltd. as a trainee service engineer and then moved to Sweden to complete Master's of Electrical Engineering with specialization in telecommunications from Blekinge Institute of Technology. He remained Research Assistant in Technical University of Dresden, Germany and worked on European Union OPERA project. He also served as a reviewer for IEEE conferences, including Globecom and DCOSS and for Springer's Wireless Personal communications Journal. Presently he is reading for his Split PhD at City University, London, England and National University of Sciences and Technology, Pakistan. His main research interests include channel modeling, network optimization techniques, Topology control protocols for wireless networks and graph theory.

Sajjad Rizvi is currently an Erasmus Mundus student in European masters in security and mobile computing (NordSecMob) program in Aalto school of science and technology, Finland. He received his bachelor's degree in information technology from NUST school of Electrical Engineering and Computer Sciences (SEECS) in 2007. He joined Teradata corporation in 2007 and worked for 14 months as a software developer in R&D based projects. In 2008, he joined WisNet laboratory in SEECS as a Research Assistant. He has actively participated in several projects in the domain of network security and wireless sensor networks. His current research interests include cryptography, malwares, network security and networking protocols.

**Muhammad Saleem** received the B.Eng degree in electronics from NED University of Engineering and Technology, Karachi, Pakistan, and the M.S. in computer engineering from Center for Advanced Studies in Engineering affiliated with University of Engineering and Technology, Taxila, Pakistan. He is currently pursuing his Ph.D. studies at Center for Advanced Studies in Engineering, Islamabad, Pakistan, in the area of natural computing with application to routing in wireless ad hoc and sensor networks. His other research interests include performance modeling of ad hoc network protocols.

Syed Ali Khayam received his B.E. degree in Computer Systems Engineering from National University of Sciences and Technology (NUST), Pakistan, in 1999 and his M.S. and PhD degrees in Electrical Engineering from Michigan State University in 2003 and 2006, respectively. In February 2007, he joined the School of Electrical Engineering & Computer Science (SEECS), National University of Sciences & Technology (NUST), Pakistan, as an assistant professor. AT NUST-SEECS, he directs the Wireless and Secure Networks (WiSNet) Research Lab. Dr. Khayam has received research awards from Nokia Research, Korean Research Foundation and Pakistan National ICT R&D Fund. He offers consultancy for some Silicon Valley based technology companies. He also worked at Communications Enabling Technologies as a Design Engineer from October 2000 to August 2001. His research interests include analysis and modeling of statistical phenomena in computer networks, network security, cross-layer design for wireless networks, and real-time multimedia communications. He has more than 50 publications and 4 pending

patents in this area.

**Veselin Rakocevic** is a Senior Lecturer at City University London, UK. His research interests include cross-layer control in wireless networks, especially ad hoc and mesh networks. He holds a PhD degree in Electronic Engineering from Queen Mary, University of London (2002), and a Dipl-Ing degree from the University of Belgrade, Serbia (1998). He published over 40 journal and conference papers, and served on a number of Technical Program Committees for IEEE conferences, including Globecom, ICC and MASS.

**Rajarajan Muttukrishnan** received his BEng and PhD degrees from City University in 1994 and 1999 respectively. From 1999 he worked at City University as a Research Fellow. In August 2000 he left City University to join LogicaCMG as a Telecommunication consultant. He joined City as a lecturer in January 2002 where he is now an Associate Professor in Information Security. In 2005 the online travel web services company GOQuo appointed Dr. Rajarajan as their Chief Technical Advisor. Dr Rajarajan is a senior member of IEEE, a member of IET and a member of Technical Committees for ICOCN, PIERS 2008, eHealth 2008, Pervasive Health 2009 and has published more than 100 Journal and conference papers.



Hassaan Khaliq Qureshi



Sajjad Rizvi



**Muhammad Saleem** 



Syed Ali Khayam



**Veselin Rakocevic** 



Muttukrishnan Rajarajan