A secure and effective anonymous authentication scheme for roaming service in global mobility networks

Dawei Zhao^{a,b} Haipeng Peng^{a,b} Lixiang Li^{a,b} Yixian Yang^{a,b}

^a Information Security Center, Beijing University of Posts and Telecommunications, Beijing 100876, China.

^bNational Engineering Laboratory for Disaster Backup and Recovery, Beijing University of Posts and Telecommunications, Beijing 100876, China.

Abstract. Recently, Mun et al. analyzed Wu et al.'s authentication scheme and proposed a enhanced anonymous authentication scheme for roaming service in global mobility networks. However, through careful analysis, we find that Mun et al.'s scheme is vulnerable to impersonation attacks, off-line password guessing attacks and insider attacks, and cannot provide user friendliness, user's anonymity, proper mutual authentication and local verification. To remedy these weaknesses, in this paper we propose a novel anonymous authentication scheme for roaming service in global mobility networks. Security and performance analyses show the proposed scheme is more suitable for the low-power and resource-limited mobile devices, and is secure against various attacks and has many excellent features.

Keyword. Authentication, Key agreement, Anonymity, Roaming, Global mobility networks.

§1 Introduction

GLOBAL mobility network (GLOMONET) [1] provides global roaming service that permits mobile user to use the services provided by his/her home agent (HA) in a foreign agent (FA). When a mobile user roams into a foreign network, mutual authentication must first be solved to prevent illegal use from accessing services and to ensure that mobile users are connected to a trusted networks. A strong user authentication scheme in GLOMONET should satisfy the following requirements: (1) user anonymity; (2) low communication cost and computation complexity; (3) single registration; (4) update session key periodically; (5) user friendly; (6) no password/verifier table; (7) update password securely and freely; (8) prevention of fraud; (9) prevention of replay attack; (10) security; and (11) providing the authentication scheme when a user is located in the home network. More details about these requirements can be found in [2].

In order to achieve secure and effective mutual authentication and privacy protection in GLOM-ONET, many authentication protocols have been proposed [2-17]. In 2004, Zhu and

E-mail address: dwzhao@ymail.com (Dawei Zhao); penghaipeng@bupt.edu.cn (Haipeng Peng).

Ma [3] proposed an authentication scheme with anonymity for wireless environments. However, Lee et al. [4] pointed out that Zhu et al.'s scheme [3] cannot achieve mutual authentication and perfect backward secrecy, and is vulnerable to the forgery attack. At the same time, Lee et al. proposed an enhanced anonymous authentication scheme, but Chang et al. [5] and Wu et al. [6] found that Lee et al.'s scheme also cannot achieve user'anonymity, and an attacker who has registered as a user of an HA can obtain the identity of other users as long as they registered at the same HA. After that, in 2011, Li et al. [2] found Wu et al. [6] is unlikely to provide user's anonymity due to an inherent design weakness and also vulnerable to replay and impersonation attacks. Then they constructed a strong user authentication scheme with smart cards for wireless communications. However, Li and Lee [7] showed that Li et al.'s scheme [2] lacks of user friendliness, and cannot provide user's anonymity and unfairness in key agreement.

Recently, Mun et al. [8] reanalyzed Wu et al.' authentication scheme [6], they point out that Wu et al.'s scheme also fails to achieve user's anonymity and perfect forward secrecy, and discloses of legitimate user's password. Then they proposed an enhanced anonymous authentication scheme for roaming service in global mobility networks. However, through careful analysis, we find that Mun et al.'s scheme is vulnerable to impersonation attacks, off-line password guessing attacks and insider attacks, and cannot provide user friendliness, user's anonymity, proper mutual authentication and local verification. To remedy these weaknesses, in this paper we propose a novel anonymous authentication scheme for roaming service in global mobility networks. Security and performance analyses show the proposed scheme is more suitable for the low-power and resource-limited mobile devices, and is secure against various attacks and has many excellent features.

The remainder of this paper is organized as follows. Section 2 provides some basic knowledge. In Section 3, we review Mun et al.'s scheme and Section 4 shows the security weaknesses of Mun et al.'s scheme. A novel user authentication scheme is proposed in Section 5. In Section 6, we analyze the security of our proposed scheme. Next, we compare the functionality and performance of our proposed scheme and make comparisons with other related schemes in Section 7. Finally, in Section 8 we make some conclusions.

§2 Preliminaries

In this section, we briefly introduce the elliptic curve cryptosystem and some related mathematical assumptions. Compared with other public key cryptography, elliptic curve cryptosystem (ECC) has significant advantages like smaller key sizes, faster computation. It has been widely used in several cryptographic schemes of wireless network environment to provide desired level of security and computational efficiency.

2.1 Elliptic curve cryptosystem

Let $E_p(a, b)$ be a set of elliptic curve points over the prime field E_p , defined by the non-singular elliptic curve equation: $y^2 \mod p = (x^3 + ax + b) \mod p$ with $a, b \in F_p$ and $(4a^3 + 27b^2) \mod p \neq 0$.

Table 1: Notations used in Mun et al.'s scheme.						
Notation	Description					
MU, FA, HA	Mobile User, Foreign Agent, Home Agent					
PW_X	Password of an entity X					
ID_X	Identity of an entity X					
$h(\cdot)$	A one-way hash function					
N_X	Number used only once (Random number) generated by an entity X					
	Concatenation operation					
\oplus	XOR operation					
f_K	MAC generation function by using the key K					
K_{XY}	Session key between entity X and Y					

The additive elliptic curve group defined as $G_p = \{(x, y) : x, y \in F_p \text{ and } (x, y) \in E_p(a, b)\} \cup O$, where the point O is known as "point at infinity". The scalar multiplication on the cyclic group G_p defined as $k \cdot P = \underbrace{P + P + \cdots + P}_{k \text{ times}}$. A point P has order n if $n \cdot P = O$ for smallest integer n > 0. More details about elliptic curve group properties can be found in [18-20].

2.2 Related mathematical assumptions

To prove the security of our proposed protocol, we present some important computational problems over the elliptic curve group which are frequently used to design secure cryptographic schemes.

(1) Computational discrete logarithm (CDL) problem: Given $R = x \cdot P$, where $P, R \in G_p$. It is easy to calculate R given x and P, but it is hard to determine x given P and R.

(2) Computational Diffie-Hellman (CDH) problem: Given $P, xP, yP \in G_p$, it is hard to compute $xyP \in G_p$.

(3) Elliptic curve factorization (ECF) problem: Given two points P and $R = x \cdot P + y \cdot P$ for $x, y \in Z_q^*$, it is hard to find $x \cdot P$ and $y \cdot P$.

§3 Review of Mun et al.'s scheme

In this section, we briefly review the Mun et al.'s scheme [8]. There are three phases in their scheme: registration phase, authentication and establishment of session key phase, and update session key phase. Three entities are involved: MU is a mobile user, FA is the agent of the foreign network, and HA is the home agent of the mobile user MU. Table 1 lists some notations used in Mun et al.s scheme.

3.1 Registration phase

When a mobile user MU wants to become a legal client to access the services, MU needs to register himself/herself to his/her home agent HA. The handshake between MU and HA is depicted in Fig. 1.

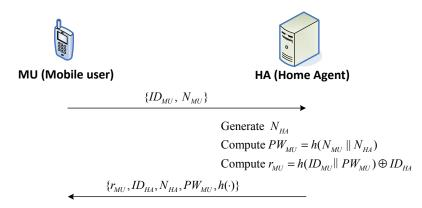


Figure 1: Registration phase of Mun et al.'s scheme.

Step R1: MU sends his/her identity ID_{MU} and a random number N_{MU} to HA.

Step R2: *HA* generates a random number N_{HA} and computes $PW_{MU} = h(N_{MU}||N_{HA})$ and $r_{MU} = h(ID_{MU}||PW_{MU}) \oplus ID_{HA}$.

Step R3: *HA* sends r_{MU} , PW_{MU} , N_{HA} , ID_{HA} , and $h(\cdot)$ to *MU* through a secure channel.

3.2 Authentication and establishment of session key phase

When a mobile user MU roams into a foreign network FA and wants to access services provided by FA. The FA needs to verify the validity of MU with the assistance of HA, and proves to MU that he is a legitimate service provider. The authentication and establishment of session key phase of Mun et al.'s scheme is shown in Fig.2.

Step A1: MU submits ID_{HA} , N_{HA} and r_{MU} to FA.

Step A2: *FA* stores the received message from *MU* for further communications and generates a random number N_{FA} . Then, *FA* sends ID_{FA} , N_{FA} and r_{MU} to *HA*.

Step A3: After receiving the message sent from FA, HA computes $r'_{MU} = h(ID_{MU} || PW_{MU}) \oplus ID_{HA}$ and compares it with the received r_{MU} . If they are not equal, HA considers MU as illegal user and terminates this procedure. Otherwise, HA can authenticate MU. Next, HA computes $P_{HA} = h(PW_{MU} || N_{FA})$ and $S_{HA} = h(ID_{FA} || N_{FA}) \oplus r_{MU} \oplus P_{HA}$. Then, HA sends the computed S_{HA} and P_{HA} to FA.

Step A4: When receiving S_{HA} and P_{HA} sent from HA, FA computes $S'_{HA} = h(ID_{FA}||N_{FA})$ $\oplus r_{MU} \oplus P_{HA}$ and . Then, FA verifies whether S'_{HA} equals the received S_{HA} . If the result is not correct, the procedure is terminated. Next, FA computes $S_{FA} = h(S_{HA}||N_{FA}||N_{HA})$, selects Dawei Zhao, et al.

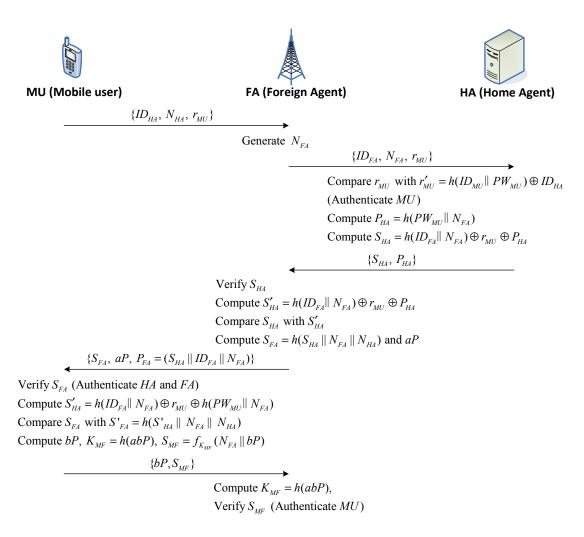


Figure 2: Authentication and establishment of session key phase of Mun et al.'s scheme.

random number a, and computes aP on E by using Elliptic Curve Diffie-Hellman (ECDH) []. After that, FA sends S_{FA} , aP and $P_{FA} = (S_{HA} || ID_{FA} || N_{FA})$ to MU.

Step A5: First, MU computes $S'_{HA} = h(ID_{FA}||N_{FA}) \oplus r_{MU} \oplus h(PW_{MU}||N_{FA})$ and $S'_{FA} = h(S'_{HA}||N_{FA}||N_{HA})$. Then, MU checks whether $S'_{FA} = S_{FA}$. If they are not equal, the procedure is terminated. Otherwise, MU can authenticate FA and HA. Afterwards, MU selects a random number b, and computes bP and a session key $K_{MF} = h(abP)$. Moreover, MU computes $S_{MF} = f_{K_{MF}}(N_{FA}||bP)$, and sends bP and S_{MF} to FA.

Step A6: After receiving the message sent from MU, FA computes $K_{MF} = h(abP)$ and $S'_{MF} = f_{K_{MF}}(N_{FA}||bP)$. FA verifies whether S'_{MF} equals the received S_{MF} . If the result is not correct, session key $K_{MF} = h(abP)$ between MU and FA is not valid and FA terminates the procedure. Otherwise, FA can authenticate MU.

3.3 Update session key phase

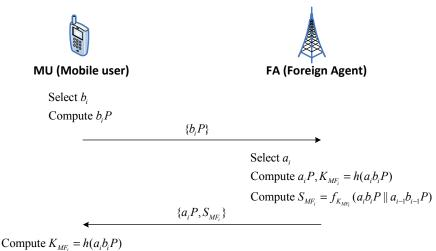
MU and FA need to renew session key for security reasons if user is always within a same FA. When MU visits FA at the *i*th session, the following process is conducted to authenticate FA:

Step U1: *MU* selects a new random number b_i , computes b_iP (i = 1, 2, ..., n), and sends b_iP to FA.

Step U2: *FA* selects a new random number a_i and computes a_iP (i = 1, 2, ..., n). Then *FA* generates a new session key $K_{MF_i} = h(a_ib_iP)$, and then computes $S_{MF_i} = f_{K_{MF_i}}(a_ib_iP||a_{i-1}b_{i-1}P)$. After that, *FA* sends a_iP and S_{MF_i} to *MU*.

Step U3: MU computes session key $K_{MF_i} = h(a_ib_iP)$ by using the received a_iP . MU computes $S'_{MF_i} = f_{K_{MF_i}}(a_ib_iP||a_{i-1}b_{i-1}P)$. Then, MU checks whether $S'_{MF_i} = S_{MF_i}$. If they are equal, the new session key $K_{MF_i} = h(a_ib_iP)$ is established between MU and FA.

Procedure of update session key phase is depicted in Fig.3.



Compare $S'_{MF_{i}} = f_{K_{MF_{i}}}(a_{i}b_{i}P || a_{i-1}b_{i-1}P)$ with $S'_{MF_{i}}$

Figure 3: Update session key phase of Mun et al.'s scheme.

§4 Weaknesses of Mun et al.'s scheme

Recently, Kim and Kwak [21] pointed out that Mun et al.'s scheme [8] cannot withstand replay attacks and man-in-the-middle attacks. Through careful analysis, in this section we show that Mun et al.'s scheme is also vulnerable to impersonation attacks, off-line password guessing attacks and insider attacks, and cannot provide user friendliness, user's anonymity, proper mutual authentication and local verification.

4.1 Impersonation attacks

4.1.1 *MU* impersonation attacks

In Mun et al.'s scheme, an attacker can masquerade as a user MU to cheating any foreign agent FA' and MU's HA if he/she has intercepted a valid login request message $\{ID_{HA}, N_{HA}, r_{MU}\}$ of MU. First, the attacker generates a random number N'_{HA} and sends $\{ID_{HA}, N'_{HA}, r_{MU}\}$ to FA'. Since ID_{HA} and r_{MU} are the real home agent and correct personal information of MU respectively, the login request message can pass the validation of HA. Furthermore, HA will notify the FA' that the attacker who is masquerading as the user MU is a legitimate user. Therefore, the attacker can further establish a session key with FA' and access the services provided by FA'.

4.1.2 FA impersonation attacks

In the authentication and establishment of session key phase of Mun et al.'s scheme, it can be found that the HA only authenticates the MU by verifying the received r_{MU} but do not make any authentication to the FA. At the same time, there is no secret information of FA in the message $\{ID_{FA}, N_{FA}, r_{MU}\}$ sent from FA to MU's HA. Thus an attacker can masquerade as a foreign agent FA to cheating any user MU' and MU''s HA. For example, if the attacker intercepts a login request message $\{ID_{HA}, N_{HA}, r_{MU'}\}$ sent from MU' to FA, the attacker can generate a random number N_{FA} and send $\{ID_{FA}, N_{FA}, r_{MU'}\}$ to HA by masquerading as FA. Since $r_{MU'}$ is the correct personal information of MU' and there is no identity authentication process of HA to FA. Therefore, the message $\{ID_{HA}, N_{HA}, r_{MU'}\}$ can pass the authentication of HA. At the same time, since the authentication of MU' to FA is completely dependent on HA and FA has been authenticated by HA, the FA will pass the authentication of MU'. Therefore, the attacker who is masquerading as the FA can establish a session key with MU'and tricks MU' successfully.

4.1.3 HA impersonation attacks

In the authentication and establishment of session key phase of Mun et al.'s scheme, the FA authenticates MU and HA by verifying whether $S'_{HA} = S_{HA}$. However, there is a security vulnerability in this step such that an attacker can masquerade as a home agent to help any agent pass the authentication of a FA and access the services provided by FA. It is assumed that B is a agent who wants to access the services provided by FA and A is an attacker who masquerades as B's home agent HA to help B pass the authentication of FA.

First, B freely chooses two numbers N' and r', and submits $\{ID_{HA}, N', r'\}$ to FA. Then FA generates a random number N_{FA} and sends the message $\{ID_{FA}, N_{FA}, r'\}$ to HA. Right now, A intercepts this message, freely chooses a number P', and computes $S_{HA} = h(ID_{FA}||N_{FA}) \oplus r' \oplus P'$. Then, A sends the computed S_{HA} and P' to FA. When receiving S_{HA} and P' sent from A who is masquerading as the HA, FA computes $S'_{HA} = h(ID_{FA}||N_{FA}) \oplus r' \oplus P'$. Obviously, the

 S'_{HA} equals the received S_{HA} . Next, FA computes $S_{FA} = h(S_{HA}||N_{FA}||N')$, selects random number a, and computes aP. After that, FA sends $\{S_{FA}, aP, P_{FA} = (S_{HA}||ID_{FA}||N_{FA})\}$ to B. At this point, B does not need to verify the S_{FA} , but directly chooses a random number b and computes $K_{MF} = h(abP)$ and $S_{MF} = f_{K_{MF}}(N_{FA}||bP)$. Then B sends bP and S_{MF} to FA. After receiving $\{bP, S_{MF}\}$ sent from B, FA computes $K_{MF} = h(abP)$ and $S'_{MF} =$ $f_{K_{MF}}(N_{FA}||bP)$. Obviously, this is $S'_{MF} = S_{MF}$. FA thus authenticates B. By the above method, with the assistance of A, B establishes the session key $K_{MF} = h(abP)$ with FA and can access the services provided by FA.

4.2 Off-line password guessing attacks

Most passwords have such low entropy that it is vulnerable to password guessing attacks, where an attacker intercepts useful information from the open channel or the lost smart card. In Mun et al.'s scheme, an attacker is assumed to have intercepted a previous full transmitted messages $\{ID_{HA}, N_{HA}, r_{MU}, ID_{FA}, N_{FA}, r_{MU}, S_{HA}, P_{HA}, S_{FA}, aP, P_{FA} = (S_{HA} || ID_{FA} || N_{FA}),$ $bP, S_{MF}\}$. The attacker can submit the guessing password PW'_{MU} and compute $S'_{HA} =$ $h(ID_{FA} || N_{FA}) \oplus r_{MU} \oplus h(PW'_{MU} || N_{FA})$. If the computed S'_{HA} is equal to S_{HA} , the attacker can regard the guessing password PW'_{MU} as the original password PW_{MU} . Therefore, Mun et al.'s scheme cannot withstand the off-line password guessing attacks.

4.3 Insider attacks

In the registration phase, MU sends ID_{MU} and a random number N_{MU} to HA. Then HA generates a random number N_{HA} , computes $PW_{MU} = h(N_{MU}||N_{HA})$ and $r_{MU} = h(ID_{MU}||PW_{MU}) \oplus$ ID_{HA} , and sends $\{r_{MU}, PW_{MU}, N_{HA}, ID_{HA}, h(\cdot)\}$ to MU through a secure channel. It is obvious that the HA knows all the secret information of MU so that HA can impersonate MUto do anything. Therefore, Mun et al.'s scheme is vulnerable to the insider attack.

4.4 Lack of user friendliness

User friendliness means that the proposed authentication scheme should be easily used by users. However, in the registration phase of Mun et al.'s scheme, the home agent HA sends the information $\{r_{MU}, PW_{MU}, N_{HA}, ID_{HA}, h(\cdot)\}$ to the user MU without using smart card. So that MU needs to remember and enter so much information in the authentication and establishment of session key phase. Therefore, Mun et al.'s scheme is actually infeasible and unrealistic.

4.5 Lack of user's anonymity

In the second phase of Mun et al.'s scheme, MU sends r_{MU} to FA instead of his/her real identity ID_{MU} . Thus the authors claimed that their scheme achieves the user's anonymity. However, in each login message $\{ID_{HA}, N_{HA}, r_{MU}\}$ of MU, the contents of N_{HA} and r_{MU} are always

Dawei Zhao, et al.

unchanged. Any attacker could easily trace MU according to N_{HA} and r_{MU} and thus the user's anonymity cannot achieved.

4.6 Lack of proper mutual authentication

In Mun et al.'s scheme, the HA does not maintain any verification table. Thus after receiving the message $\{ID_{FA}, N_{FA}, r_{MU}\}$ sent from FA, HA cannot recognize which user launched the authentication request to FA. So HA cannot computes r'_{MU} and checks it with the received r_{MU} . On the other hand, even if HA can compute r'_{MU} and check whether $r'_{MU} = r_{MU}$, it only means HA authenticates the legality of MU. However, it is found that HA do not make any authentication to the FA. Therefore, Mun et al.'s scheme cannot provide proper mutual authentication.

4.7 Lack of local verification

In the authentication and establishment of session key phase of Mun et al.'s scheme, the MU directly enters and sends the login message to FA. Note that the smart terminal of MU does not verify the entered information correctly or not. Therefore, even if the MU enters the login message incorrectly by mistake or an attacker sends an forged message, the authentication phase still continue in their scheme. This obviously results to cause unnecessarily having extra communication and computational costs.

§5 The proposed scheme

In this section, we propose a novel anonymous authentication scheme for roaming service in global mobility networks using elliptic curve cryptosystem to not only protect the scheme from security breaches, but also emphasize the efficient features. In addition to including the general registration phase, authentication and establishment of session key phase and update session key phase, our scheme also contains the update password phase and authentication and establishment of session key scheme when a mobile user is located in his/her home network. Table 2 lists some notations used in Mun et al.s scheme.

5.1 Registration phase

When a mobile user MU wants to become a legal client to access the services, MU needs to register himself/herself to his/her home agent HA.

Step R1: MU freely chooses his/her identity ID_{MU} and password PW_{MU} , and generates a random number x_{MU} . Then MU submits ID_{MU} and $h(PW_{MU}||x_{MU})$ to HA for registration via a secure channel.

Step R2: When receiving the message ID_{MU} and $h(PW_{MU}||x_{MU})$, HA computes $Q = h(ID_{MU}||y) \oplus h(PW_{MU}||x_{MU})$ and $H = h(ID_{MU}||h(PW_{MU}||x_{MU}))$. Then HA stores the

Table 2	: Notations used in the proposed scheme.
Notation	Description
MU, FA, HA	Mobile User, Foreign Agent, Home Agent
PW_X	Password of an entity X
ID_X	Identity of an entity X
$h(\cdot)$	A one-way hash function
$Cert_X$	Certificate of an entity X
P_X	Public key of X
S_X	Private key of X
$E_K[\cdot]/D_K[\cdot]$	Symmetric encryption/decryption using key K
$E_K\{\cdot\}/D_K\{\cdot\}$	Asymmetric encryption/decryption using key ${\cal K}$
	Concatenation operation
\oplus	XOR operation

message $\{Q, H, C, ID_{HA}\}$ in a smart card and submits the smart card to MU through a secure channel.

Step R3: After receiving the smart card, MU enters x_{MU} into the smart card. Finally, MU's smart card contains parameters $\{Q, H, C, ID_{HA}, x_{MU}\}$.

The details of user registration phase are shown in Fig.4.

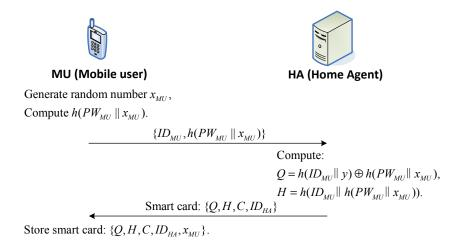


Figure 4: Registration phase of the proposed scheme.

5.2 Authentication and establishment of session key phase

When a mobile user MU roams into a foreign network FA and wants to access services provided by FA. The FA needs to verify the validity of MU with the assistance of HA, and proves to Dawei Zhao, et al.

MU that he is a legitimate service provider. The authentication and establishment of session key phase of our proposed scheme is described as follows:

Step A1: MU inserts his/her smart card into the smart card reader, and inputs identity ID_{MU} and password PW_{MU} . Then the smart card computes $H^* = h(ID_{MU}||h(PW_{MU}||x_{MU}))$, and checks whether $H^* = H$. If they are equal, it means MU is a legitimate user. Otherwise the smart card aborts the session. Next, the smart card generates a random numbers a, and computes A = aP, $R_{AC} = aC$, $N = Q \oplus h(PW_{MU}||x_{MU})$, $DID_{MU} = ID_{MU} \oplus h(R_{AC})$ and $V_1 = h(N||R_{AC}||ID_{HA})$. Then the smart card sends the request message $\{A, DID_{MU}, C, V_1, ID_{HA}\}$ to FA over a public channel.

Step A2: After receiving the message $\{A, DID_{MU}, C, V_1, ID_{HA}\}$, FA generates a random numbers b, and computes B = bP, $R_{BC} = bC$, $W_2 = E_{R_{BC}}[A, Cert_{FA}, V_1, DID_{MU}]$ and $V_2 = E_{S_{FA}}\{h(A, V_1, DID_{MU})\}$. Here, S_{FA} is the private key of FA, and $Cert_{FA}$ is FA's certificate. Then FA sends $\{B, W_2, V_2\}$ to HA.

Step A3: When receiving $\{B, W_2, V_2\}$, HA first computes $R_{BC} = cB$ and decrypts $D_{R_{BC}}[W_2]$ to reveal $A, Cert_{FA}, V_1$ and DID_{MU} . Then, HA verifies the certificate $Cert_{FA}$ and the FA's public key P_{FA} . If they are valid, HA verifies the FA's signature V_2 by using the FA's public key P_{FA} . If they are valid, FA is authenticated. After that, HA computes $R_{AC} = cA$, $ID_{MU} = DID_{MU} \oplus h(R_{AC})$ and $V_1^* = h(h(ID_{MU}||y)||R_{AC}||ID_{HA})$. Then HA checks whether $V_1^* = V_1$. If they are equal, MU is authenticated by HA. Next, HA computes $W_1 = h(h(ID_{MU}||y)||A||B||ID_{FA}||ID_{HA})$, $W_3 = E_{R_{BC}}[ID_{FA}, Cert_{HA}, A, B, W_1]$ and $V_3 = E_{S_{HA}}\{h(Cert_{HA}, W_1)\}$. At last, HA sends $\{W_3, V_3\}$ to FA.

Step A4: *FA* decrypts $D_{R_{BC}}[W_3]$ to reveal ID_{FA} , $Cert_{HA}$, A, B and W_1 . Then, the *FA* verifies the *HA*'s signature V_3 by using the *HA*'s public key P_{HA} . If it is valid, *HA* is authenticated which also means that *HA* claimed *MU* is a legitimate user. After that, *FA* computes the common session key SK = h(bA) and sends $\{B, ID_{FA}, W_1\}$ to *MU*.

Step A5: After receiving the message $\{B, ID_{FA}, W_1\}$, MU computes $W_1^* = h(N||A||B||$ $ID_{FA}||ID_{HA})$ and checks whether $W_1^* = W_1$. If they are equal, FA and HA are all authenticated by MU. Then MU establishes the common session key SK = h(aB).

The authentication and establishment of session key phase is depicted in Fig.5.

5.3 Update session key phase

MU and FA need to renew session key for security reasons if user is always within a same FA. When MU visits FA at the *i*th session, the following process is conducted to authenticate FA:

Step U1: *MU* selects a new random number a_i , computes $A_i = a_i P$ (i = 1, 2, ..., n), and sends A_i to FA.

Step U2: FA selects a new random number b_i and computes $B_i = b_i P$ (i = 1, 2, ..., n). Then FA generates a new session key $SK_i = h(b_iA_i)$, and then computes $S_i = h(b_iA_i||SK_{i-1})$. After that, FA sends B_i and S_i to MU.

Step U3: MU computes $S'_i = h(a_i B_i || SK_{i-1})$ and checks whether $S'_i = S_i$. If they are not equal, MU aborts the session. Otherwise, MU computes the new session key $SK_i = h(a_i B_i)$.







MU (Mobile user)FACompute $H^* = h(ID_{MU} || h(PW_{MU} || x_{MU}))$,Check $H^* ?= H$.Generate random number a,Compute :A = aP, $R_{AC} = aC$, $N = Q \oplus h(PW_{MU} || x_{MU})$, $DID_{MU} = ID_{MU} \oplus h(R_{AC})$, $V_1 = h(N || R_{AC} || ID_{HA})$. $\{A, DID_{MU}, C, V_1, ID_{HA}\}$

Generate random number b, Compute : B = bP, $R_{BC} = bC$, $W_2 = E_{R_{BC}}[A, Cert_{FA}, V_1, DID_{MU}]$, $V_2 = E_{S_{FA}}\{h(A, V_1, DID_{MU})\}$. $\{B, W_2, V_2\}$

Compute: $R_{BC} = cB$, $D_{R_{BC}}[W_2] \rightarrow A, Cert_{FA}, V_1, DID_{MU}$. Verify signature V_2 , If V_2 is valid, FA is authenticated. Compute: $R_{AC} = cA$, $ID_{MU} = DID_{MU} \oplus h(R_{AC})$, $V_1^* = h(h(ID_{MU} \parallel y) \parallel R_{AC} \parallel ID_{HA})$. Check $V_1^*? = V_1$, If they are equal, MU is authenticated. Compute: $W_1 = h(h(ID_{MU} \parallel y) \parallel A \parallel B \parallel ID_{FA} \parallel ID_{HA})$, $W_3 = E_{R_{BC}}[ID_{FA}, Cert_{HA}, A, B, W_1]$, $V_3 = E_{S_{HA}} \{h(Cert_{HA}, W_1)\}$.

$$D_{R_{HC}}[W_3] \rightarrow ID_{FA}, Cert_{HA}, A, B, W_1$$

Verify signature V_3 , If V_3 is valid, *FA* and *MU* is authenticated. Session key SK = h(bA).

 $W_1^* = h(N || A || B || ID_{FA} || ID_{HA}),$ Check $W_1^* ? = W_1,$ If they are equal, *FA* and *HA* are authenticated. Session key SK = h(aB).

 $\{B, ID_{FA}, W_1\}$

Figure 5: Authentication and establishment of session key phase of the proposed scheme.

12

FA (Foreign Agent)Select a_i , Compute $A_i = a_i P$. $\underbrace{\{A_i\}}$ Select b_i , Compute $B_i = b_i P$. New session key $SK_i = h(b_i A_i)$. Compute $S^{+}_i = h(a_i B_i || SK_{i,1})$. Check $S^{+}_i ? = S_i$. New session key $SK_i = h(a_i B_i)$.

The details of update session key phase of the proposed scheme are shown in Fig.6.

Figure 6: Update session key phase of the proposed scheme.

5.4 Update password phase

This phase is invoked whenever MU wants to change his password PW_{MU} to a new password PW_{MU}^{new} . There is no need for a secure channel for password change, and it can be finished without communicating with his/her HA.

Step U1: MU inserts his/her smart card into the smart card reader, and inputs identity ID_{MU} and password PW_{MU} . Then the smart card computes $H^* = h(ID_{MU}||h(PW_{MU}||x_{MU}))$, and checks whether $H^* = H$. If they are not equal, the smart card rejects the password change request. Otherwise, MU inputs a new password PW_{MU}^{new} and a new random number x_{MU}^{new} .

Step U2: The smart card computes $Q^{new} = Q \oplus h(PW_{MU} || x_{MU}) \oplus h(PW_{MU}^{new} || x_{MU}^{new})$ and $H^{new} = h(ID_{MU} || h(PW_{MU}^{new} || x_{MU}^{new}))$. Then, the smart card replaces Q, H and x_{MU} with Q^{new} , H^{new} and x_{MU}^{new} to finish the password change phase.

5.5 Authentication and establishment of session key scheme when a mobile user is located in his/her home network

Corresponding to the authentication and establishment of session key phase when a mobile user is located in a foreign network, in this subsection we propose an authentication and establishment of session key scheme for that when a mobile user is located in his/her home network. The detail processes are described as follows and depicted in Fig.7.

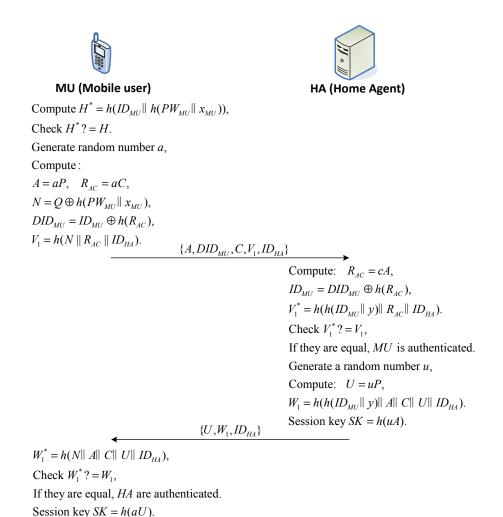


Figure 7: Authentication and establishment of session key scheme when a mobile user is located in his/her home network.

Step A1: MU inserts his/her smart card into the smart card reader, and inputs identity ID_{MU} and password PW_{MU} . Then the smart card computes $H^* = h(ID_{MU}||h(PW_{MU}||x_{MU}))$, and checks whether $H^* = H$. If they are equal, it means MU is a legitimate user. Otherwise the smart card aborts the session. Next, the smart card generates a random numbers a, and computes A = aP, $R_{AC} = aC$, $N = Q \oplus h(PW_{MU}||x_{MU})$, $DID_{MU} = ID_{MU} \oplus h(R_{AC})$ and $V_1 = h(N||R_{AC}||ID_{HA})$. Then the smart card sends the request message $\{A, DID_{MU}, C, V_1, ID_{HA}\}$ to HA over a public channel.

Step A2: After receiving the message $\{A, DID_{MU}, C, V_1, ID_{HA}\}, HA$ first computes $R_{AC} = cA$ and $ID_{MU} = DID_{MU} \oplus h(R_{AC})$ and $V_1^* = h(h(ID_{MU}||y)||R_{AC}||ID_{HA})$. Then HA checks whether $V_1^* = V_1$. If they are equal, MU is authenticated by HA. Next, HA generates a random number u, and computes U = uP and $W_1 = h(h(ID_{MU}||y)||A||C||U||ID_{HA})$. At last,

HA computes the session key SK = h(uA) and sends $\{U, W_1, ID_{HA}\}$ to MU.

Step A3: When receiving the message $\{U, W_1, ID_{HA}\}$, MU computes $W_1^* = h(N||A||C||U||$ ID_{HA}) and checks whether $W_1^* = W_1$. If they are equal, HA is authenticated by MU. Then MU establishes the common session key SK = h(aU).

§6 Security analysis of the proposed scheme

In this section, we show that the proposed scheme can withstand all possible security attacks and can work correctly.

Proposition 1. The proposed scheme can provide user's anonymity.

Proof. In our proposed scheme, the mobile user MU sends the login request message $\{A, DID_{MU}, C, V_1, ID_{HA}\}$ to FA, where $DID_{MU} = ID_{MU} \oplus h(aC)$ is used to protect the real identity ID_{MU} of MU. Based on the CDL problem, any attacker cannot obtain the random number a form A and thus cannot retrieve ID_{MU} from DID_{MU} . At the same time, the attacker cannot trace the moving history and current location of MU according to the login request message since A, DID_{MU} and V_1 are dynamically changed in different login request messages of MU. Therefore, the proposed scheme can provide user's anonymity.

Proposition 2. The proposed scheme can provide proper mutual authentication and thus prevent impersonation attack.

Proof. In order to impersonation attack, the mobile user MU, the foreign agent FA, and the home agent HA should authenticate each other, which requires that our protocol provides mutual authentication mechanism between any two of them. The proposed scheme can efficiently prevent impersonation attacks by considering the following scenarios:

(1) The proposed scheme provides authentication of FA and HA to MU, and thus attacker cannot impersonate MU to cheat FA and HA. In the proposed scheme, whether MU is located in a foreign network or in his/her home network, the HA authenticates MU by verifying the computed $V_1^* = h(h(ID_{MU}||y)||R_{AC}||ID_{HA})$ with the received $V_1 = h(N||R_{AC}||ID_{HA})$. Since the attacker does not possess MU's password PW_{MU} , he/she cannot compute the correct $N = Q \oplus h(PW_{MU}||x_{MU})$ and thus cannot cheat HA by forging a login request message. At the same time, since a is a one-time random number and only possessed by MU, V_1 is dynamically changed in each login request message. Therefore, the attacker cannot cheat the HA by replaying a previous login request message. Beside, when MU is located in a foreign network, the authentication of FA to MU is completely dependent on the authentication of HA to MU. If an attacker cannot successfully cheat HA by masquerading as MU, he/she cannot cheat FAsuccessfully.

(2) The proposed scheme provides authentication of HA and MU to FA, and thus attacker cannot impersonate FA to cheat HA and MU. In the proposed scheme, the HA authenticates FA by checking whether $D_{P_{FA}}\{V_2\}$ equals $h(A, V_1, DID_{MU})$, where V_2 is FA's digital signature. Obviously, the attacker cannot compute the correct FA's digital signature without knowing FA's private key S_{FA} . Therefore, the attacker cannot cheat HA successfully by masquerading as FA. At the same time, the authentication of MU to FA is completely dependent on the authentication of HA to FA. If an attacker cannot successfully cheat HA by masquerading as FA, he/she cannot cheat MU successfully.

(3) The proposed scheme provides authentication of FA and MU to HA, and thus attacker cannot impersonate HA to cheat FA and MU. In the proposed scheme, the FAauthenticates HA by checking whether $D_{P_{HA}}\{V_3\}$ equals $h(Cert_{HA}, W_1)$, where V_3 is HA's digital signature. Obviously, the attacker cannot compute the correct HA's digital signature without knowing HA's private key S_{HA} . Therefore, the attacker cannot cheat FA successfully by masquerading as HA. Besides, the MU authenticates HA by verifying the computed $W_1^* = h(N||A||B||ID_{FA}||ID_{HA})$ with the received $W_1 = h(h(ID_{MU}||y)||A||B||ID_{FA}||ID_{HA})$. Since any attacker cannot compute the correct W_1 without knowing ID_{MU} and y, the attacker cannot cheat MU successfully.

Proposition 3. The proposed scheme can withstand the replay attack.

Proof. An attacker might replay an old login request message $\{A, DID_{MU}, C, V_1, ID_{HA}\}$ to FA and receive the message $\{B, ID_{FA}, W_1\}$ from FA. However, the attacker still cannot compute the correct session key SK = h(aB) since he/she cannot derive the secret information a form A = aP based on the security of CDL problem. Thus, the proposed scheme can prevent the replay attack.

Proposition 4. The proposed scheme meets the security requirement for perfect forward secrecy.

Proof. Perfect forward secrecy means that even if an attacker compromises all the passwords of the entities of the system, he/her still cannot compromise the session key. In the proposed scheme, the session key SK = h(abP) is generated by two one-time random numbers a and b in each session. These two one-time random numbers are only held by the MU and FA respectively, and cannot be retrieved from A = aP, B = bP, $R_{AC} = aC = cA$ and $R_{BC} = bC = cB$ based on the security of CDL and CDH problem. Thus, even if an adversary obtains all the passwords of the entities, previous session keys and all the transmitted messages, he/her still cannot compromise other session key. Hence, the proposed scheme achieves perfect forward secrecy.

Proposition 5. Our scheme can resist off-line password guessing attack with smart card security breach.

Proof. In the proposed scheme, it is assume that if a smart card is stolen, physical protection methods cannot prevent malicious attackers to get the stored secure elements. At the same time, attacker can access to a big dictionary of words that likely includes user's password and intercept the communications between the user and server.

It is assumed that an attacker has obtained the information $\{Q, H, C, ID_{HA}, x_{MU}\}$ from the stolen MU's smart card and has intercepted a previous full transmitted messages $\{A, DID_{MU}, C, V_1, ID_{HA}, B, W_2, V_2, W_3, V_3, B, ID_{FA}, W_1\}$. In the proposed scheme, MU's password only makes two appearances as $H = h(ID_{MU} || h(PW_{MU} || x_{MU}))$ and $V_1 = h((Q \oplus h(PW_{MU} || x_{MU})) || aC ||ID_{HA})$. Obviously, the attacker cannot launch an off-line password guessing attack with-

out knowing the ID_{MU} and a. Since it has been demonstrated that our scheme can provide user anonymity and a is MU's secret random number, the proposed scheme can resist off-line password guessing attack with smart card security breach.

Proposition 6. The proposed scheme can withstand insider attack.

Proof. If an insider of the home agent HA has obtained a user MU's password PW_{MU} , he/she can impersonate as MU to access any foreign agent. In the registration phase of the proposed scheme, MU sends identity ID_{MU} and $h(PW_{MU}||x_{MU})$ to HA. Thus, the insider cannot derive PW_{MU} without x_{MU} . Besides, in the password change phase, MU can change his/her default password PW_{MU} without the assistance of his/her HA. Therefore the insider has no chance to obtain MU's password, our scheme can withstand the insider attack.

Proposition 7. There is no verification table in the proposed scheme.

Proof. In the proposed scheme, it is obvious that the user, the foreign agent and the home agent do not maintain any verification table.

Proposition 8. The proposed scheme can provide local password verification.

Proof. In the proposed scheme, smart card checks the validity of MU's identity ID_{MU} and password PW_{MU} before logging into FA. Since the attacker cannot compute the correct H without the knowledge of ID_{MU} and PW_{MU} to pass the verification equation $H^* = H$, thus our scheme can avoid the unauthorized accessing by the local password verification.

§7 Performance comparison and functionality analysis

In this section, we compares the performance and functionality of our proposed scheme with some previously schemes. It is well-known that most of the mobile devices have limited energy resources and computing capability. Hence, one of the most important issues in wireless networks is power consumption caused by communication and computation. In fact, the communication cost in the GLOMONET is higher than computation cost in terms of power consumption. In table 3, we list the numbers of the message exchanges in the login, authentication and session key establish phases of our scheme and some related previous schemes. And the bit-length of communication of the mobile client in these phases is also shown since the foreign agent and home agent are regarded as powerful devices. Table 4 shows the computational cost of our proposed scheme and some other related protocols. Here we mainly focus on the computational cost of the login, authentication and session key establish phases because these phases are the principal part of an authentication scheme. In general, our proposed scheme spends relatively few communication and computational cost. It is suitable for the low-power and resource-limited mobile devices.

Table 5 lists the functionality comparisons among our proposed scheme and other related schemes. It is obviously that our scheme has many excellent features and is more secure than other related schemes.

Table 3: Communication cost comparison of our scheme and other schemes.

	Our scheme	He et al. $[2]$	Li et al. $[7]$	Mun et al. $[8]$
Communication (bits)	3808	2240	8224	4192
Communication (rounds)	4	4	4	5

The bit-length of different parameter: xP: 1024, $g^x \mod p$: 1024, identity ID_x : 160, time: 128, random number: 128, hash function h(x): 160, encryption/decryption: 1024.

		Add	Hash	Mod	Mul	Esym	Dsym	Easym	Dasym	Gsign	V sign
Our scheme	MU	2	6	N/A	1+2Pre	N/A	N/A	N/A	N/A	N/A	N/A
	FA	N/A	1	N/A	2+Pre	1	1	N/A	N/A	1	1
	HA	1	4	N/A	2	1	1	N/A	N/A	1	1
He et al. [2]	MU	5	10	N/A	N/A	1	1	N/A	N/A	N/A	N/A
	FA	N/A	2	N/A	N/A	1	N/A	N/A	1	1	1
	HA	2	3	N/A	N/A	N/A	2	1	N/A	1	1
Li-Lee [7]	MU	4	2	1+3Pre	N/A	3	1	N/A	N/A	N/A	N/A
	FA	N/A	1	3+2Pre	N/A	2	2	N/A	N/A	1	1
	HA	2	3	3+Pre	N/A	1	3	N/A	N/A	1	1
Mun et al. [8]	MU	2	4	N/A	1+Pre	1	N/A	N/A	N/A	N/A	N/A
	FA	2	3	N/A	1+Pre	1	N/A	N/A	N/A	N/A	N/A
	HA	3	3	N/A	N/A	N/A	N/A	N/A	N/A	N/A	N/A

Table 4: Computational cost comparison of our scheme and other schemes.

Note: Pre: pre-computed operation, Add: XOR operation, Hash: hash operation, Mod: modular exponentiation, Mul: point scalar multiplication, Esym: Symmetric encryption $E_K[\cdot]$, Dsym: Symmetric decryption $D_K[\cdot]$, Easym: Asymmetric encryption $E_K\{\cdot\}$, Dasym: Asymmetric decryption $D_K\{\cdot\}$, Gsign: Signature generation $E_K\{h(\cdot)\}$, Vsign: Signature verification $D_K\{h(\cdot)\}$.

	Our	Wu	Chang	He	He	Mun	Li
	scheme	et al.					
		[6]	[5]	[2]	[9]	[8]	[7]
User's anonymity	Yes	No	No	No	No	No	Yes
Proper mutual authentication	Yes	No	Yes	Yes	No	No	Yes
Resist MU impersonation attack	Yes	No	Yes	Yes	No	No	Yes
Resist FA impersonation attack	Yes	Yes	Yes	Yes	Yes	No	Yes
Resist HA impersonation attack	Yes	Yes	Yes	Yes	Yes	No	Yes
Resist replay attack	Yes	No	Yes	Yes	No	No	No
Perfect forward secrecy	Yes	No	No	No	No	Yes	Yes
Resist off-line password guessing attack	Yes	No	No	Yes	No	No	Yes
Resist insider attack	Yes	No	No	Yes	No	No	Yes
No verification table	Yes	Yes	No	Yes	No	Yes	Yes
Local password verification	Yes	No	No	Yes	Yes	No	No
Correct password change	Yes	No	No	Yes	No	No	Yes
Provid the authentication scheme when							
user is located in his/her home network	Yes	No	No	Yes	No	No	No

Table 5: Functionality comparison between the related schemes and our scheme.

§8 Conclusion

In this paper, we show that the recently proposed Mun et al.'s authentication scheme for roaming service cannot provide user friendliness, user's anonymity, proper mutual authentication and local verification and also vulnerable to several attacks. In order to withstand security flaws in Mun et al.'s scheme, we propose a novel anonymous authentication scheme for roaming service in global mobility networks. Security and performance analyses show the proposed scheme is more suitable for the low-power and resource-limited mobile devices, and is secure against various attacks and has many excellent features.

§9 Acknowledgment

This paper was supported by the National Natural Science Foundation of China (Grant Nos. 61070209, 61202362, 61121061), and the Asia Foresight Program under NSFC Grant (Grant No. 61161140320).

References

[1] S. Suzukiz, K. Nakada, An authentication technique based on distributed security management for the global mobility network, IEEE Journal Selected Areas in Communications 15 (8) (1997) 1608-1617.

- [2] Daojing He, Maode Ma, Yan Zhang, Chun Chen, Jiajun Bu. A strong user authentication scheme with smart cards for wireless communications. Computer Communications, 2011, 34(3): 367-374.
- [3] J. Zhu, J. Ma. A new authentication scheme with anonymity for wireless environments. IEEE Transactions on Consumer Electronics 51 (1) (2004) 230-234.
- [4] C.C. Lee, M.S. Hwang, I.E. Liao, Security enhancement on a new authentication scheme with anonymity for wireless environments, IEEE Transactions on Industrial Electronics 53 (5) (2006) 1683-1686.
- [5] C.C. Chang, C.Y. Lee, Y.C. Chiu, Enhanced authentication scheme with anonymity for roaming service in global networks, Computer Communications 32 (4) (2009) 611-618.
- [6] C.C. Wu, W.B. Lee, W.J. Tsaur, A secure authentication scheme with anonymity for wireless communications, IEEE Communications Letters 12 (10) (2008) 722-723.
- [7] Chun-Ta Li, Cheng-Chi Lee. A novel user authentication and privacy preserving scheme with smart cards for wireless communications. Mathematical and Computer Modelling, 2012, 55(1-2): 35-44.
- [8] Hyeran Mun, Kyusuk Han, Yan Sun Lee, Chan Yeob Yeun, Hyo Hyun Choi. Enhanced secure anonymous authentication scheme for roaming service in global mobility networks. Mathematical and Computer Modelling, 2012, 55(1-2): 214-222
- [9] Daojing He, Sammy Chan, Chun Chen, Jiajun Bu, Rong Fan. Design and Validation of an Efficient Authentication Scheme with Anonymity for Roaming Service in Global Mobility Networks. Wireless Personal Communications, 2011, 61(2): 465-476.
- [10] Ashok Kumar Das. A secure and effective user authentication and privacy preserving protocol with smart cards for wireless communications. Networking Science, 2 (1-2) (2013) 12-17.
- [11] Eun-Jun Yoon, Kee-Young Yoo, Keum-Sook Ha. A user friendly authentication scheme with anonymity for wireless communications. Computers & Electrical Engineering, 37 (3) 2011, 356-364.
- [12] Hsia-Hung Ou, Min-Shiang Hwang, Jinn-Ke Jan. A cocktail protocol with the Authentication and Key Agreement on the UMTS. Journal of Systems and Software, 83 (2) (2010) 316-325.
- [13] Guomin Yang, Qiong Huang, Duncan S. Wong, and Xiaotie Deng, Universal authentication protocols for anonymous wireless communications, IEEE TRANSACTIONS ON WIRE-LESS COMMUNICATIONS, VOL. 9, NO. 1, JANUARY 2010, 168-174.

- [14] Wang, R., Juang, W., Lei, C. (2009). User authentication scheme with privacy-preservation for multi-server environment. IEEE Communications Letters, 13(2), 157-159.
- [15] Juang, W., Chen, S., Liaw, H. (2008). Robust and efficient password-authenticated key agreement using smart cards. IEEE Transactions on Industrial Electronics, 55(6), 2551-2556.
- [16] Yang, G., Wong, D., Deng, X. (2007). Anonymous and authenticated key exchange for roaming networks. IEEE Transactions on Wireless Communications, 6(9), 1035-1042.
- [17] Qi Jiang, Jianfeng Ma, Guangsong Li, Li Yang, An Enhanced Authentication Scheme with Privacy Preservation for Roaming Service in Global Mobility Networks, Wireless Personal Communications, 68 (4) 2013 1477-1491.
- [18] Hankerson, D., Menezes, A., Vanstone, S., 2004. Guide to Elliptic Curve Cryptography. Springer-Verlag, New York, USA.
- [19] Koblitz, N., 1987. Elliptic curve cryptosystem. Journal of Mathematics of Computation 48 (177), 203-209.
- [20] Miller, V.S., 1985. Use of elliptic curves in cryptography. In: Proceeding on Advances in Cryptology-CRYPTO' 85. Springer-Verlag, New York, pp. 417-426.
- [21] Jun-Sub Kim, Jin Kwak, Improved secure anonymous authentication scheme for roaming service in global mobility networks, International Journal of Security and Its Applications, Vol. 6, No. 3, 2012, 45-54.