Mixed states on neural network with structural learning

Tomoyuki Kimoto

Oita National College of Technology, 1666, Maki, Oita-shi, Oita 870-0152, Japan

Masato OKADA

Brain Science Institute, RIKEN, 2-1 Hirosawa, Wako-shi, Saitama 351-0198, Japan,

ERATO Kawato Dynamic Brain Project, 2-2 Hikaridai, Seika-cho, Soraku-gun, Kyoto 619-0288,

Japan

(November 20, 2018)

Abstract

We investigated the properties of mixed states in a sparsely encoded associative memory model with a structural learning method. When mixed states are made of s memory patterns, s types of mixed states, which become equilibrium states of the model, can be generated. To investigate the properties of s types of the mixed states, we analyzed them using the statistical mechanical method. We found that the storage capacity of the memory pattern and the storage capacity of only a particular mixed state diverge at the sparse limit. We also found that the threshold value needed to recall the memory pattern is nearly equal to the threshold value needed to recall the particular mixed state. This means that the memory pattern and the particular mixed state can be made to easily coexist at the sparse limit. The properties of the model obtained by the analysis are also useful for constructing a transform-invariant recognition model.

I. INTRODUCTION

When an associative memory model is made to store memory patterns as a result of correlation learning, not only the memory patterns but also states generated by mixing of arbitrary memory patterns automatically become the equilibrium state of the model. These states are called the *mixed states*, and they are not simply a side effect unnecessary for information processing. For example, Amari discussed "concept formation" using the stability of the mixed states [1]. The correlated attractor [2] [3], which is a model of the Miyashita attractor [?], is considered to be a mixed state in a broad sense.

The sparse coding scheme is thought to be used in the brain according to some physiological findings [4] and theoretical viewpoints [5] [6] [7] [8] [9]. Thus, it is necessary to analyze the properties of mixed states in the sparsely encoded associative memory model. Kimoto and Okada analyzed the mixed states in a sparsely encoded associative memory model [10]. They found that when the s memory patterns are mixed, s types of the mixed states can be generated by them and all mixed states can become equilibrium states by adjusting the threshold value of the model. Moreover, among s types of the mixed states, the performance of OR mixed state generated by OR operation through each element of memory patterns is the highest at the sparse limit for two reasons. (1) At the sparse limit of firing rate $f \rightarrow 0$, the storage capacity of the OR mixed state diverges as $1/|f \log f|$, and the storage capacities of the other mixed states become 0. (2) At the sparse limit of firing rate $f \rightarrow 0$, the threshold value needed to recall the memory pattern approximately corresponds to the threshold values needed to recall the OR mixed states. Therefore, the memory pattern and the OR mixed state becomes the equilibrium state without any readjustment to the threshold value.

Parga and Rolls proposed a transform-invariant recognition model based on an associative memory model and analyzed the properties of the model using the statistical mechanics [11]. Their proposed model uses a modified Hebbian learning method that includes crosscorrelation terms between various views (memory patterns) of the same object. When the strength of the cross-correlation terms is small, the equilibrium state of the model becomes the view itself. When the strength exceeds a certain threshold, the equilibrium state of the model becomes the mixed state, which is generated by all views of the same object, independent of the particular view that was presented as a stimulus. Parga and Rolls showed that, in the case of strong cross-correlation terms, the state of the model is drawn into a peculiar mixed state of the object, and the model becomes able to recognize the object by observing the drawn mixed state regardless of the coordinate transformation. Their model is very interesting for two reasons. (1) Since all views of the same object are related by cross-correlation terms and the views of different objects are not related, there is a structure in the learning method. (2) The equilibrium state changes from the view to the mixed state depending on the strength of the cross-correlation terms.

Elliffe et al. added a sparse coding scheme to the model proposed by Parga and Rolls and examined the properties of the mixed state by computer simulation [12]. Since the sparse coding scheme is thought to be used in the brain, their model is very interesting. Then the model should be analyzed not only by computer simulation but also by the statistical mechanics. Moreover, though their model uses $sgn(\cdot)$ as the neuron output function, its storage capacity does not diverge at the sparse limit for this output function. The advantage of using the sparse coding scheme is thus reduced by half, so the output function should be modified.

We have therefore added a sparse cording scheme and a modified output function to an associative memory model with a learning method including cross-correlation terms and analyzed the properties of the model using the statistical mechanical method.

II. MODEL

We consider an associative memory model consisting of N neurons with output function $\Theta(\cdot)$. We use synchronous dynamics,

$$x_i^{t+1} = \Theta(\sum_{j \neq i}^N J_{ij} x_j^t + h^t), \qquad i = 1, 2 \cdots, N,$$
(1)

$$\Theta(u) = \begin{cases} 1 & u \ge 0\\ 0 & u < 0 \end{cases}, \tag{2}$$

where x_i^t represents the state of the *i*th neuron at discrete time *t*, and J_{ij} denotes the synaptic coupling from the *j*th neuron to the *i*th neuron. The threshold value h^t is assumed to be independent of the serial number *i* of a neuron. Its concrete value is described later. The output function $\Theta(\cdot)$ is assumed to be a step function, as shown in Eq. (2). Elliffe's model (1999) used the output function as follows,

$$\operatorname{sgn}(u) = \begin{cases} +1 & u \ge 0\\ -1 & u < 0 \end{cases},$$
(3)

In this function, the storage capacity does not grow at the sparse limit [9].

Memory pattern $\eta^{\mu\nu}$ is a vector of N dimensions composed of the elements 0-1, μ stands for the number of group to which the memory pattern belongs, and ν stands for the number of memory patterns in that group. Each group includes s memory patterns. Each component $\eta_i^{\mu\nu}$ of memory pattern $\eta^{\mu\nu}$ is independently generated by the firing rate f,

$$Prob[\eta_i^{\mu\nu} = 1] = 1 - Prob[\eta_i^{\mu\nu} = 0] = f,$$

 $i = 1, 2, \cdots, N.$ (4)

A memory pattern with a small firing rate is called a *sparse pattern*, and the use of a sparse pattern for the memory pattern is called *sparse coding*. The synaptic coupling J_{ij} is determined by the following learning method,

$$J_{ij} = \frac{1}{Nf(1-f)} \sum_{\mu=1}^{\alpha N} \sum_{\nu=1}^{s} \sum_{\nu'=1}^{s} (\eta_i^{\mu\nu} - f) B_{\nu\nu'}(\eta_j^{\mu\nu'} - f),$$
(5)

where αN is the number of stored groups, α is the loading rate, and $B_{\nu\nu'}$ is the strength of the cross-correlation terms between the memory patterns (ν and ν') of the same group.

$$B_{\nu\nu'} = \delta_{\nu\nu'} + b(1 - \delta_{\nu\nu'}).$$
(6)

Next, we explain "mixed state". We discuss the mixed state composed of the *s* memory patterns that belong to the same group. We explain the generating method of a mixed state as an example of the memory patterns $\eta^{1,1}, \eta^{1,2}, \dots, \eta^{1,s}$, belonging to the first group. The *i*th element of the mixed state is set to '1' if the number of firing state '1' is *k* or more in the *i*th elements $\eta_i^{1,1}, \eta_i^{1,2}, \dots, \eta_i^{1,s}$ of the *s* memory patterns $\eta^{1,1}, \eta^{1,2}, \dots, \eta^{1,s}$. Otherwise, it is set to '0'. According to this definition, the *s* types of mixed states exist because $1 \leq k \leq s$. Even if the discussion is limited only to the mixed states generated by the memory patterns belonging to the first group, as mentioned above, the result does not lose generality. Hereafter, we discuss the mixed states under this assumption, and describe the mixed state as $\gamma^{(s,k)}$. Therefore, among *s* types of mixed states, mixed state $\gamma^{(s,1)}$ is considered to be the OR mixed state, where its *i*th element is given by the OR operation through the *i*th elements of the *s* memory patterns. The mixed state $\gamma^{(s,s)}$ is considered to be the AND mixed state, where its *i*th element is given by the AND operation. Mixed state $\gamma^{(s,[\frac{s+1}{2}])}$ is the majority-decision mixed state that regards the element value with more numbers of 0 or 1 for the *i*th elements of *s* memory patterns.

symbol. These mixed states can be made to automatically become the equilibrium states by choosing an appropriate threshold value, even if they are under the un-learning condition.

Threshold value h in Eq. (1) is determined as follows. The threshold value is calculated using the firing rate of the recalled pattern as described below. The threshold value obtained by this method corresponds approximately with the optimum threshold value by which the storage capacity is maximized [9]. Since the firing rate of the equilibrium state is f when the memory pattern is recalled, threshold value h is determined by solving the equation,

$$f = \frac{1}{N} \sum_{i=1}^{N} \Theta\left(\sum_{j\neq i}^{N} J_{ij} x_j^t + h^t\right).$$
(7)

When recalling mixed state $\gamma^{(s,k)}$, f in Eq. (7) is replaced with the firing rate $f^{(s,k)}$ of mixed state $\gamma^{(s,k)}$,

$$f^{(s,k)} = \mathbf{E}[\gamma_i^{(s,k)}] = \sum_{v=k}^s {}_s \mathbf{C}_v f^v (1-f)^{s-v},$$
(8)

to determine the threshold value. Where, C is the number of combinations. The overlap between the state \boldsymbol{x} and the memory pattern $\boldsymbol{\eta}^{\mu\nu}$ is defined as

$$m^{\mu\nu} = \frac{1}{Nf(1-f)} \sum_{i=1}^{N} (\eta_i^{\mu\nu} - f) x_i.$$
(9)

If the state \boldsymbol{x} is completely equal to $\boldsymbol{\eta}^{\mu\nu}$, then $m_{\mu} = 1$. The overlap between the state \boldsymbol{x} and the mixed state $\boldsymbol{\gamma}^{(s,k)}$ is defined in a manner similar to Eq. (9),

$$M^{(s,k)} = \frac{1}{Nf^{(s,k)}(1-f^{(s,k)})} \sum_{i=1}^{N} (\gamma_i^{(s,k)} - f^{(s,k)}) x_i.$$
(10)

If the state \boldsymbol{x} is completely equal to $\boldsymbol{\gamma}^{(s,k)}$, then $M^{(s,k)} = 1$.

III. RESULTS

A. OR mixed state

In this section, we explain why the storage capacity of the OR mixed state diverges at the sparse limit, and why the storage capacity of the other mixed states becomes 0.

We first discuss whether the memory pattern $\eta^{1,1}$ can become the equilibrium state of the present model, by the following 1step-S/N analysis [8] [9]. If initial state \boldsymbol{x}^0 of the model is set as the memory pattern $\eta^{1,1}$, internal potential u_i of the *i*th neuron is described as follows using Eqs. (5) and (9).

$$u_{i} = \sum_{j \neq i}^{N} J_{ij} \eta_{j}^{1,1} + h$$

= $\sum_{\nu=1}^{s} \sum_{\nu'=1}^{s} (\eta_{i}^{1,\nu} - f) B_{\nu\nu'} m^{1,\nu'} + h + \bar{z}_{i},$ (11)

$$m^{1,\nu} = \frac{1}{Nf(1-f)} \sum_{i=1}^{N} (\eta_i^{1,\nu} - f) \eta_i^{1,1},$$
(12)

$$\bar{z}_i = \frac{1}{Nf(1-f)} \sum_{\mu=2}^{\alpha N} \sum_{\nu=1}^s \sum_{\nu'=1}^s \sum_{j\neq i}^N (\eta_i^{\mu\nu} - f) B_{\nu\nu'} (\eta_j^{\mu\nu'} - f) \eta_j^{1,1},$$
(13)

where, at the limit of $N \to \infty$, each overlap becomes $m^{1,1} = 1$, $m^{1,2} = \cdots = m^{1,s} = 0$ by Eqs. (4) and (9). The internal potential becomes

$$u_i = (\eta_i^{1,1} - f) + b \sum_{\nu=2}^s (\eta_i^{1,\nu} - f) + h + \bar{z}_i.$$
 (14)

The first term in this equation is a signal term to recall the memory pattern $\eta^{1,1}$. The second term is the contribution from the other memory patterns belonging to the same group. The third term is the threshold value, which distributes the internal potential to the positive value or negative value. And the fourth term \bar{z}_i is the cross-talk noise that prevents recalling the memory pattern. According to Eq. (13), \bar{z}_i has a normal distribution, $N(0, \alpha f s(1 + b^2(s - 1)))$, at the limit $N \to \infty$. When the number of memory patterns is O(1) in $N \to \infty$, the loading rate α becomes 0, and the variance of \bar{z}_i becomes 0.

To keep $\eta_i^{1,1}$ as an equilibrium state of the model, state x_i should be 1 at the next step if the neuron is set to $\eta_i^{1,1} = 1$, and state x_i should be 0 at the next step if the neuron is set to $\eta_i^{1,1} = 0$. This method of evaluating the stability of the memory pattern using the condition above is called the 1step-S/N analysis. The input (the first and second terms in Eq. (14)) of the neuron set to $\eta_i^{1,1} = 1$ becomes

$$(1-f) + b \sum_{\nu=2}^{s} (\eta_i^{1,\nu} - f).$$
(15)

According to this equation, the input of the neuron that has $\eta_i^{1,2} = \cdots = \eta_i^{1,s} = 0$ is the smallest, and the value is given by

$$(1-f) - b(s-1)f.$$
 (16)

On the other hand, the input of the neuron set to $\eta_i^{1,1} = 0$ becomes

$$-f + b \sum_{\nu=2}^{s} (\eta_i^{1,\nu} - f).$$
(17)

According to this equation, the input of the neuron that has $\eta_i^{1,2} = \cdots = \eta_i^{1,s} = 1$ is the largest, and the value is given by

$$-f + b(s-1)(1-f).$$
 (18)

Let us choose the threshold value between Eqs. (16) and (18). If we assume that the threshold value is the mean value of Eqs. (16) and (18),

$$h = -(1 - 2f)(1 + b(s - 1))/2,$$
(19)

the memory pattern $\eta^{1,1}$ can become the equilibrium state of the model. At sparse limit $f \to 0$, the threshold value becomes

$$h = -(1 + b(s - 1))/2.$$
⁽²⁰⁾

Next, we analyze whether mixed state $\gamma^{(s,k)}$ can become the equilibrium state of the model, and explain why the OR mixed state $\gamma^{(s,1)}$ is the only object that should be discussed. If initial state \mathbf{x}^0 of the model is set as the mixed state $\gamma^{(s,k)}$, the internal potential u_i of the *i*th neuron is described as follows using Eqs. (5) and (9).

$$u_{i} = \sum_{j \neq i}^{N} J_{ij} \gamma_{j}^{(s,k)} + h$$

= $\sum_{\nu=1}^{s} \sum_{\nu'=1}^{s} (\eta_{i}^{1,\nu} - f) B_{\nu\nu'} m^{1,\nu'} + h + \bar{z}_{i},$ (21)

$$m^{1,\nu} = \frac{1}{Nf(1-f)} \sum_{i=1}^{N} (\eta_i^{1,\nu} - f) \gamma_i^{(s,k)},$$
(22)

$$\bar{z}_i = \frac{1}{Nf(1-f)} \sum_{\mu=2}^{\alpha N} \sum_{\nu=1}^s \sum_{\nu'=1}^s \sum_{j\neq i}^N (\eta_i^{\mu\nu} - f) B_{\nu\nu'} (\eta_j^{\mu\nu'} - f) \gamma_j^{(s,k)}.$$
(23)

At the limit $N \to \infty$, since the overlaps become $m^{1,1} = m^{1,2} = \cdots = m^{1,s}$ by Eqs. (4) and (9), these overlaps are put with $m^{(s,k)}$ and the internal potential becomes

$$u_i = m^{(s,k)}(1 + b(s-1)) \sum_{\nu=1}^s (\eta_i^{1,\nu} - f) + h + \bar{z}_i.$$
 (24)

The first term in this equation is a signal term to recall the mixed state $\gamma^{(s,k)}$, the second term is the threshold value, and the third term \bar{z}_i is cross-talk noise. Since the overlap $m^{(s,k)}$ determines the strength of the signal term, let us evaluate its value. At the sparse limit, the overlap $m^{(s,k)}$ is calculated based on Eqs. (4) and (22) and becomes

$$m^{(s,k)} = \sum_{v=0}^{s-1} \sum_{s=1}^{s-1} C_v (1-f)^{s-v-1} f^v \left[\Theta(1+v-k) - \Theta(v-k)\right],$$
(25)

where, C is the number of combinations. Let us evaluate this equation at the sparse limit. At sparse limit $f \to 0$, $(1-f)^{s-v-1}$ is 1, and f^v is 1 in v = 0 and 0 in $v \ge 1$. Consequently, the summation for v in the equation has to be taken into account only when v = 0. Therefore, the Eq. (25), at the sparse limit, becomes

$$m^{(s,k)} = [\Theta(1-k) - \Theta(-k)].$$
(26)

This equation says that $m^{(s,k)} = 1$ only when k = 1 (the OR mixed state), and that $m^{(s,k)} = 0$ when $k \ge 2$ (the other mixed states), at the sparse limit. Note that $\Theta(0) = 1$ as in Eq. (2).

Figure 1 shows the relationship between the firing rate f and the overlap $m^{(s,k)}$ for s = 3. It shows that $m^{(s,k)} \to 1$ only when k = 1 and that $m^{(s,k)} \to 0$ when $k \ge 2$, at the sparse limit. From these results, mixed states excluding the OR mixed state do not become

the equilibrium state of the model at the sparse limit. Therefore, we limit our remaining discussion to the OR mixed state.

To keep the OR mixed state $\gamma_i^{(s,1)}$ as an equilibrium state of the model, state x_i should be 1 at the next step if the neuron is set to $\gamma_i^{(s,1)} = 1$, and state x_i should be 0 at the next step if the neuron is set to $\gamma_i^{(s,1)} = 0$. If the neuron is set to $\gamma_i^{(s,1)} = 1$, since one or more of the *s* memory patterns included in the signal term is 1, the input (the first term in Eq. (24)) of the neuron becomes

$$m^{(s,1)}(1+b(s-1))(n-sf), \quad (1 \le n \le s).$$
 (27)

According to this equation, the input of the neuron with n = 1 is the smallest, and the value is given by

$$m^{(s,1)}(1+b(s-1))(1-sf).$$
 (28)

In the neuron set to $\gamma_i^{(s,1)} = 0$, since all of the memory patterns included in the signal term are 0, the input of the neuron is

$$m^{(s,1)}(1+b(s-1))(-sf).$$
(29)

Let us choose the threshold value between Eqs. (28) and (29). If we assume the threshold value is the mean value of Eqs. (28) and (29),

$$h = -m^{(s,1)}(1 + b(s-1))(1 - 2sf)/2,$$
(30)

The OR mixed state $\gamma^{(s,1)}$ can become the equilibrium state of the model. At sparse limit $f \to 0$, the threshold value reaches the following value because $m^{(s,k)} = 1$,

$$h = -(1 + b(s - 1))/2.$$
(31)

Since this threshold value and that of the memory pattern in Eq. (20) are the same forms, those values are the same even if the b and/or s change.

From these results, we found that only the memory pattern and the OR mixed state become the equilibrium states at the sparse limit, and that the memory pattern and the OR mixed state can be made to easily coexist at the sparse limit because their threshold values are the same. We proved that the properties of the present model does not change from those of the sparsely encoded conventional model (Kimoto & Okada, 2001).

B. Quantitative evaluation using SCSNA analysis

Using the 1step-S/N analysis, we proved that the memory pattern and the OR mixed state are the objects that should be evaluated. However, the cross-talk noise in Eqs. (13) and (23) cannot be quantitatively evaluated using the 1step-S/N analysis. In this section, we quantitatively analyze the storage capacities and the threshold values of the memory pattern and of the OR mixed state using the SCSNA(self-consistent signal-to-noise analysis) proposed by Shiino and Fukai (1992). The order parameter equations of the equilibrium state

derived by the SCSNA reach the order parameter equations of the equilibrium state derived by the replica theory of the statistical mechanical theory.

We consider the case where the equilibrium state \boldsymbol{x} has nonzero overlaps, $m^{1,\nu} = \frac{1}{Nf(1-f)} \sum_{i=1}^{N} (\eta_i^{1,\nu} - f) x_i$, with s memory patterns $\boldsymbol{\eta}^{1,\nu}$, $(1 \leq \nu \leq s)$. This means the case where the memory pattern belonging to the first group or the mixed state generated by the memory patterns of the first group is recalled. To derive the SCSNA order parameter equations of the present model, we first transform J_{ij} into the following form, which can easily be applied to the SCSNA. The synaptic coupling J_{ij} is divided into the term related to the first group memory pattern and the other term:

$$J_{ij} = \frac{1}{Nf(1-f)} \sum_{\nu=1}^{s} \sum_{\nu'=1}^{s} (\eta_i^{1,\nu} - f) B_{\nu\nu'}(\eta_j^{1,\nu'} - f) + \frac{1}{Nf(1-f)} \sum_{\mu=2}^{\alpha N} \sum_{\nu=1}^{s} \sum_{\nu'=1}^{s} (\eta_i^{\mu\nu} - f) B_{\nu\nu'}(\eta_j^{\mu\nu'} - f).$$
(32)

We introduce a set of i.i.d. patterns $\sigma_i^{\mu\nu}$ to the $(\eta_i^{\mu\nu} - f)$:

$$\mathbf{E}[\sigma_i^{\mu\nu}] = 0,\tag{33}$$

$$\mathbf{E}[\sigma_i^{\mu\nu}\sigma_i^{\mu\nu'}] = 0. \quad (\nu \neq \nu') \tag{34}$$

The second term of the synaptic coupling in Eq. (32) is rewritten using $\sigma_i^{\mu\nu}$ as

$$J_{ij} = \frac{1}{Nf(1-f)} \sum_{\nu=1}^{s} \sum_{\nu'=1}^{s} (\eta_i^{1,\nu} - f) B_{\nu\nu'}(\eta_j^{1,\nu'} - f) + \frac{1}{Nf(1-f)} \sum_{\mu=2}^{\alpha N} \sum_{\nu=1}^{s} \sum_{\nu'=1}^{s} \sigma_i^{\mu\nu} B_{\nu\nu'} \sigma_j^{\mu\nu'}.$$
(35)

Let $\mathbf{e}^{\nu}, (\nu = 1, 2, \dots, s)$ be a set of *s* dimensional normalized eigenvectors of the matrix **B** in Eq. (6). We introduce a set of rotated patterns, $\bar{\boldsymbol{\sigma}}_{i}^{\mu} = (\bar{\sigma}_{i}^{\mu,1}, \bar{\sigma}_{i}^{\mu,2}, \dots, \bar{\sigma}_{i}^{\mu,s})$:

$$\boldsymbol{\sigma}_{i}^{\mu} = \mathbf{T}\bar{\boldsymbol{\sigma}}_{i}^{\mu},\tag{36}$$

$$\mathbf{T} = (\mathbf{e}^1, \mathbf{e}^2, \cdots, \mathbf{e}^s). \tag{37}$$

Since the rotated patterns $\bar{\boldsymbol{\sigma}}_{i}^{\mu}$ is simply rotated using the matrix **T**, the distribution is the same as that of $\boldsymbol{\sigma}_{i}^{\mu}$. Using rotated pattern $\boldsymbol{\sigma}_{i}^{\mu}$, the synaptic coupling J_{ij} in Eq. (35) is rewritten as

$$J_{ij} = \frac{1}{Nf(1-f)} \sum_{\nu=1}^{s} \sum_{\nu'=1}^{s} (\eta_i^{1,\nu} - f) B_{\nu\nu'}(\eta_j^{1,\nu'} - f) + \frac{1}{Nf(1-f)} \sum_{\mu=2}^{\alpha N} \sum_{\nu=1}^{s} \lambda^{\nu} \bar{\sigma}_i^{\mu\nu} \bar{\sigma}_j^{\mu\nu},$$
(38)

where λ^{ν} is the eigenvalue of the matrix **B** for normalized eigenvector \mathbf{e}^{ν} : $\lambda^{1} = 1 + (s-1)b^{2}\mathbf{C}$ $\lambda^{\nu} = 1 - b^{2}, (2 \leq \nu \leq s)$. The internal potential u_{i} is written as follows, using J_{ij} in Eq. (38) and the overlap $m^{1,\nu}$ in Eq. (9):

$$u_{i} = \sum_{j \neq i}^{N} J_{ij} x_{j}$$

= $\sum_{\nu=1}^{s} \sum_{\nu'=1}^{s} (\eta_{i}^{1,\nu} - f) B_{\nu\nu'} m^{1,\nu'} + \sum_{\mu=2}^{\alpha N} \sum_{\nu=1}^{s} \lambda^{\nu} \bar{\sigma}_{i}^{\mu\nu} \bar{m}^{\mu\nu} - \alpha s x_{i},$ (39)

where,

$$\bar{m}^{\mu\nu} = \frac{1}{Nf(1-f)} \sum_{i=1}^{N} \bar{\sigma}_{i}^{\mu\nu} x_{i}.$$
(40)

Hereafter, following the SCSNA [13] [14] [15], we can easily derive the SCSNA order parameter equations:

$$Y_{i} = \Theta\left(\sum_{\nu=1}^{s}\sum_{\nu'=1}^{s} (\eta_{i}^{1,\nu} - f)B_{\nu\nu'}m^{1,\nu'} + \Gamma Y_{i} + \sqrt{\alpha r}z + h^{t}\right),\tag{41}$$

$$m^{1,\nu} = \frac{\int_{-\infty}^{\infty} D_z < (\eta_i^{1,\nu} - f) Y_i > \eta}{f(1-f)},\tag{42}$$

$$q = \int_{-\infty}^{\infty} D_z < (Y_i)^2 > \boldsymbol{\eta},\tag{43}$$

$$U = \frac{1}{\sqrt{\alpha r}} \int_{-\infty}^{\infty} D_z z < Y_i > \eta, \tag{44}$$

$$D_z = \frac{dz}{\sqrt{2\pi}} \exp(-\frac{z^2}{2}),\tag{45}$$

$$r = q \sum_{\nu=1}^{s} \frac{(\lambda^{\nu})^2}{(1 - \lambda^{\nu} U)^2},$$
(46)

$$\Gamma = \alpha \sum_{\nu=1}^{s} \frac{(\lambda^{\nu})^2 U}{1 - \lambda^{\nu} U},\tag{47}$$

where, $\langle \cdots \rangle \eta$ stands for an ensemble average over the first group memory patterns, $\eta = (\eta_i^{1,1}, \eta_i^{1,2}, \cdots, \eta_i^{1,s})$. Equation (41) may have more than one solution by the "Maxell equal area rule", which originated in thermodynamics. According to this rule, Y_i in Eq. (41) can be rewritten as

$$Y_{i} = \Theta\left(\sum_{\nu=1}^{s}\sum_{\nu'=1}^{s} (\eta_{i}^{1,\nu} - f)B_{\nu\nu'}m^{1,\nu'} + \frac{1}{2}\Gamma + \sqrt{\alpha r}z + h^{t}\right).$$
(48)

We can continuously obtain the following SCSNA order parameter equations by integrating Eqs. (42)-(48):

$$m^{1,\nu} = \langle \frac{\eta^{1,\nu} - f}{2f(1-f)} \operatorname{erf}(\frac{\sum_{\nu=1}^{s} \sum_{\nu'=1}^{s} (\eta^{1,\nu} - f) B_{\nu\nu'} m^{1,\nu'} + h^{t} + \frac{\Gamma}{2}}{\sqrt{2\alpha r}}) > \eta,$$

$$(1 \le \nu \le s),$$

$$(49)$$

$$q = \frac{1}{2} + \frac{1}{2} < \operatorname{erf}(\frac{\sum_{\nu=1}^{s} \sum_{\nu'=1}^{s} (\eta^{1,\nu} - f) B_{\nu\nu'} m^{1,\nu'} + h^{t} + \frac{\Gamma}{2}}{\sqrt{2\alpha r}} > \eta,$$
(50)

$$U = \frac{1}{\sqrt{2\pi\alpha r}} < \exp\left(-\left(\frac{\sum_{\nu=1}^{s} \sum_{\nu'=1}^{s} (\eta^{1,\nu} - f) B_{\nu\nu'} m^{1,\nu'} + h^{t} + \frac{\Gamma}{2}}{\sqrt{2\alpha r}}\right)^{2} > \eta,$$
(51)

$$r = q \sum_{\nu=1}^{s} \frac{(\lambda^{\nu})^2}{(1 - \lambda^{\nu} U)^2},$$
(52)

$$\Gamma = \alpha \sum_{\nu=1}^{s} \frac{(\lambda^{\nu})^2 U}{1 - \lambda^{\nu} U}.$$
(53)

We can derive the relationship between $m^{1,\nu}$ and α by solving the simultaneous equations (49)-(53). Note that threshold value h must be determined to solve these equations (49)-(53) because they include h. The following order parameter equation, which determines the threshold value, is derived from Eq. (7):

$$f = \int_{-\infty}^{\infty} D_z < Y_i > \eta,$$

= $\frac{1}{2} + \frac{1}{2} < \operatorname{erf}(\frac{\sum_{\nu=1}^{s} \sum_{\nu'=1}^{s} (\eta^{1,\nu} - f) B_{\nu\nu'} m^{1,\nu'} + h^t + \frac{\Gamma}{2}}{\sqrt{2\alpha r}}) > \eta.$ (54)

In the case of recalling the OR mixed state $\gamma^{(s,1)}$, the threshold value is determined by the following order parameter equation in which f in Eq. (54) is replaced with the firing rate $f^{(s,1)}$ of the OR mixed state:

$$f^{(s,1)} = \frac{1}{2} + \frac{1}{2} < \operatorname{erf}(\frac{\sum_{\nu=1}^{s} \sum_{\nu'=1}^{s} (\eta^{1,\nu} - f) B_{\nu\nu'} m^{1,\nu'} + h^{t} + \frac{\Gamma}{2}}{\sqrt{2\alpha r}}) > \eta .$$
 (55)

The overlap $M^{(s,1)}$ between the equilibrium state \boldsymbol{x} and the OR mixed state $\boldsymbol{\gamma}^{(s,1)}$ is defined by

$$M^{(s,1)} = < \frac{\gamma^{(s,1)} - f^{(s,1)}}{2f^{(s,1)}(1 - f^{(s,1)})} \operatorname{erf}(\frac{\sum_{\nu=1}^{s} \sum_{\nu'=1}^{s} (\eta^{1,\nu} - f) B_{\nu\nu'} m^{1,\nu'} + h^{t} + \frac{\Gamma}{2}}{\sqrt{2\alpha r}}) > \eta .$$
 (56)

Next, to investigate the effectiveness of the SCSNA to the present model, we compare the results of the SCSNA with those of the computer simulation. Figure 2 shows the overlaps $m^{1,1}, m^{1,2}$, and $m^{1,3}$ for various loading rates α , when recalling the memory pattern $\eta^{1,1}$. We used s = 3, b = 0.25, and f=0.1. The data points and error bars show the results of the computer simulation, and the lines connecting the data points are the results of the SCSNA. In the computer simulation, number of neurons N was set to 10,000, and the simulation was run 11 times for each parameter. The data points show the median, and the ends of the error bars show the 1/4 and 3/4 deviations. The results of the SCSNA show that the overlap $m^{1,1}$ gradually decreased from 1 as the loading rate α was increased from 0, and that the equilibrium state disappeared at $\alpha \simeq 0.08$. The storage capacity α_c was then $\alpha_c \simeq 0.08$. The results of the SCSNA when $0 \le \alpha \le 0.08$, and the equilibrium state became unstable at $\alpha > 0.08$. The results of the SCSNA and the simulation also corresponded well for the overlaps $m^{1,2}$ and $m^{1,3}$.

Figure 3 shows the overlap $M^{(3,1)}$ for various loading rates when recalling the OR mixed state $\gamma^{(3,1)}$. We used s = 3, b = 0.25, and f=0.1. The data points and error bars show

the results of the computer simulation, and the line connecting the data points shows the result of the SCSNA. The results of both corresponded well. Since the results of the SCSNA explain the results of simulation fairly well, as shown in Figs. 2 and 3, we hereafter examine the properties of the memory pattern and of the OR mixed state using the SCSNA.

Figure 4 shows the storage capacity of the memory pattern and of the OR mixed state for various value b. We used s = 3 and f=0.01. The storage capacity α_c of the memory pattern was about 1.4 at b = 0. Since each group includes s memory patterns, the total number of memory patterns that can become an equilibrium state is $s\alpha_c N \simeq 4.2N$. Since b = 0 means the model without the cross-correlation term, the storage capacity is equal that of the conventional model which sparsely encoded by the firing rate f = 0.01. The storage capacity of the memory pattern gradually decreased as b was increased. The storage capacity of the OR mixed state was about 0.5 at b = 0, gradually increased as b was increased, and was about 1.45 at b = 1.0. Thus, the b dependency of the storage capacity of the memory pattern is different from that of the OR mixed state.

To analyze the properties of the memory pattern and of the OR mixed state at the sparse limit $f \rightarrow 0$, we plotted the asymptotes of the storage capacity in Fig. 5. We used b = 0, 0.25, 0.6. Since b = 0 means the model without the cross-correlation term, the present model corresponds to the conventional model. The asymptotes of the memory pattern and of the OR mixed state diverged as $1/|f \log f|$ at the sparse limit, as reported by Kimoto and Okada (2001). Even when b was 0.25 or 0.6, at sparse limit $f \rightarrow 0$, the asymptotes of the memory pattern and of the OR mixed state diverged as $1/|f \log f|$ at the same as those of the asymptotic properties of the storage capacity of the present model are the same as those of the conventional model. Moreover, the storage capacity of the memory pattern decreased as b was increased, and the storage capacity of the OR mixed state increased as b was increased. These results correspond to those shown in Fig. 4.

Figure 6 shows the threshold values calculated using Eqs. (54) and (55) to recall the memory pattern and the OR mixed state. We used f = 0.01, s = 3, b = 0, 0.25, 0.6. The lines are drawn to the point where the loading rates reach the storage capacities. As shown in the figure, when the loading rate was small, the threshold values needed to recall the memory pattern were nearly equal to the threshold values needed to recall the OR mixed state. When the loading rate was increased, the threshold values at b = 0 approximately corresponded, while at b = 0.25 or 0.6 they gradually separated. Although the threshold value of the memory pattern corresponded to that of the OR mixed state in the 1step-S/N analysis, they did not necessarily correspond in the quantitative analysis using SCSNA. In the conventional model, the threshold value needed to recall the memory pattern approximately corresponds to the threshold value needed to recall the memory pattern approximately corresponds to the threshold value needed to recall the memory pattern approximately corresponds to the threshold value needed to recall the memory pattern approximately corresponds to the threshold value needed to recall the memory pattern approximately corresponds to the threshold value needed to recall the memory pattern approximately corresponds to the threshold value needed to recall the memory pattern approximately corresponds to the threshold value needed to recall the mixed state at the sparse limit (Kimoto & Okada, 2001). We found that the properties of the threshold value of the present model differ from those of the conventional model.

Here, we examine whether the results obtained by the 1step-S/N analysis are much different from the properties of the threshold value of the model. Consider, a slight change in the threshold value set in the model from that shown in Fig.6. The equilibrium state of the model will shift to the neighborhood of the equilibrium state from the memory pattern or from the OR mixed state. Moreover, when the threshold value exceeds the boundary value, a first order phase transition will occur, and the equilibrium state of the model will rapidly change to a state having zero overlap with the memory pattern or with the OR mixed

state. Figure 7 shows the regions of the threshold values in which the equilibrium state of the model stayed in the neighborhood of the memory pattern or of the OR mixed state. We used f = 0.01, s = 3, b = 0, 0.25, 0.6. These regions narrowed gradually as the loading rate was increased, and the regions disappeared when the loading rate reached the storage capacity. Let's see the regions until either the loading rate of the memory pattern or of the OR mixed state reached the storage capacity. When b = 0 or 0.6, the regions overlapped each other, meaning that the memory pattern and the OR mixed state can coexist at the same threshold value. When b = 0.25, the region overlapped each other until the loading rate α reached 0.6. Thus, the memory pattern and the OR mixed state can become the equilibrium state of the model using the same threshold value, if the equilibrium state can be expanded to the neighborhood of the memory pattern or of the OR mixed state. These results confirm that the results of the 1step-S/N analysis qualitatively indicate the properties of the model.

IV. CONCLUSION

We investigated the properties of the mixed states in an associative memory model that includes cross-correlation terms in the learning method.

We found that, under the condition of a fixed firing rate, the storage capacities of the memory pattern decreases and that of the OR mixed state increases, as the strengths of the cross-correlation terms are increased. We also found that, at the sparse limit, the storage capacity of the memory pattern and of the OR mixed state diverges, and that of the other mixed states becomes 0. Additionally, we found that the threshold value needed to recall the memory pattern does not correspond to the threshold value needed to recall the mixed state in the present model. However, if the equilibrium state can be expanded to the neighborhood of the memory pattern and the OR mixed state, both thresholds can be set to the same value.

Of further interest, although the present model, that of Parga and Rolls, and that of Elliffe et al. use uniformly distributed patterns (uncorrelated patterns), in general, the views of the same object do not appear to be mutually uncorrelated patterns. We will discuss about the associative memory model storing correlated patterns elsewhere.

REFERENCES

- Amari, S. (1977). Neural theory of association and concept-formation. *Biological Cyber*netics, 26, 175-185.
- [2] Griniasty, M., Tsodyks, M. V., & Amit, D. J. (1993). Conversion of temporal correlations between stimuli to spatial correlations between attractors. *Neural Computation*, 5, 1-17.
- [3] Amit, D. J., Brunel, N., & Tsodyks, M. V. (1994). Correlations of cortical Hebbian reverberations: theory versus experiment. *Journal of Neuroscience*, **14**, 6435-6445.
- [4] Miyashita, Y. (1988). Neuronal correlate of visual associative long-term memory in the primate temporal cortex. *Nature*, **335**, 817-820.
- [5] Tsodyks, M. V., & Feigel'man, M. V. (1988). The enhanced storage capacity in neural networks with low activity level. *Europhysics Letters*, 6, 101-105.
- [6] Buhmann, J., Divko, R., & Schulten, K. (1989). Associative memory with high information content. *Physical Review A*, **39**, 2689-2692.
- [7] Amari, S. (1989). Characteristics of sparsely encoded associative memory. *Neural Networks*, 2, 451-457.
- [8] Perez-Vicente, C. J., & Amit, D. J. (1989). Optimized network for sparsely coded patterns. Journal of Physics A: Mathematical and General, 22, 559-569.
- [9] Okada, M. (1996). Notions of associative memory and sparse coding. Neural Network, 9, 1429-1458.
- [10] Kimoto, T., & Okada, M. (2001). Mixed state on a sparsely encoded associative memory model. *Biological cybernetics*, 85 319-325.
- [11] Parga, N., & Rolls, E. (1998). Transformation-invariant recognition by association in a recurrenct network. *Neural Computation*, 10, 1507-1525.
- [12] Elliffe, M., Rolls, E., Parga, N., & Renart, A. (1999). A recurrent model of tranceformation invariance by association. *Neural Networks*, 13, 225-237.
- [13] Shiino, M., & Fukai, T. (1992) Self-consistent signal-to-noise analysis and its application to analogue neural networks with asymmetric connections. *Journal of Physics A: Mathematical and General*, 25, L375-L381.
- [14] Fukai, T., Kimoto, T., Doi M., & Okada, M. (1999). Coexistence of uncorrelated and correlated attractors in a nonmonotonic neural network. *Journal of Physics A: Mathematical and General*, **32** 5551-5562.
- [15] Toya, K., Fukushima, K., Kabashima, Y., & Okada, M. (2000). Bistability of mixed states in a neural network storing hierarchical patterns. *Journal of Physics A: Mathematical and General*, **33** 2725-2737.

FIGURES

FIG. 1. Relationship between firing rate f and overlap $m^{(s,k)}$ for s = 3.

FIG. 2. Overlap $m^{1,1}, m^{1,2}$, and $m^{1,3}$ for various loading rates α when recalling memory pattern $\eta^{1,1}$; f = 0.1, b = 0.25, s = 3, N = 10,000.

FIG. 3. Overlap $M^{(3,1)}$ for various loading rates α when recalling OR mixed state $\gamma^{(3,1)}$; f = 0.1, b = 0.25, s = 3, N = 10,000.

FIG. 4. Storage capacity α_c of memory pattern and OR mixed state for various b; f = 0.01, s = 3.

FIG. 5. Asymptotic properties of storage capacity α_c for memory pattern and OR mixed state; b = 0, 0.25, 0.6, s = 3.

FIG. 6. Threshold values needed to recall memory pattern and OR mixed state; f = 0.01, s = 3, b = 0, 0.25, 0.6.

FIG. 7. Threshold values in which equilibrium state stay in neighborhood of memory pattern and OR mixed state; f = 0.01, s = 3, b = 0, 0.25, 0.6.

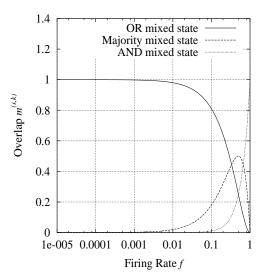


Figure 1: Relationship between firing rate f and overlap $m^{(s,k)}$ for s = 3.

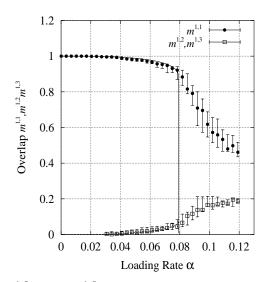


Figure 2: Overlap $m^{1,1}, m^{1,2}$, and $m^{1,3}$ for various loading rates α when recalling memory pattern $\eta^{1,1}$; f = 0.1, b = 0.25, s = 3, N = 10,000.

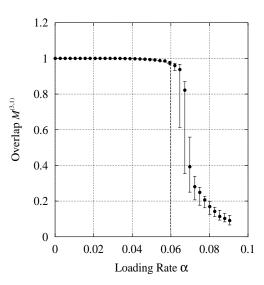


Figure 3: Overlap $M^{(3,1)}$ for various loading rates α when recalling OR mixed state $\gamma^{(3,1)}$; f = 0.1, b = 0.25, s = 3, N = 10,000.

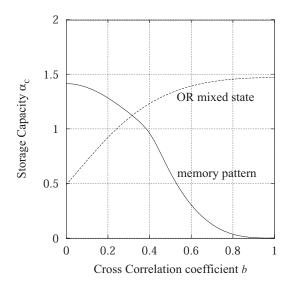


Figure 4: Storage capacity α_c of memory pattern and OR mixed state for various b; f = 0.01, s = 3.

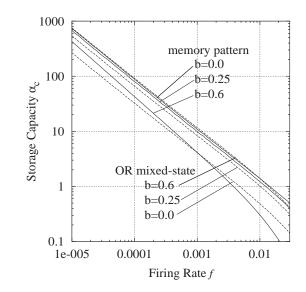


Figure 5: Asymptotic properties of storage capacity α_c for memory pattern and OR mixed state; b = 0, 0.25, 0.6, s = 3.

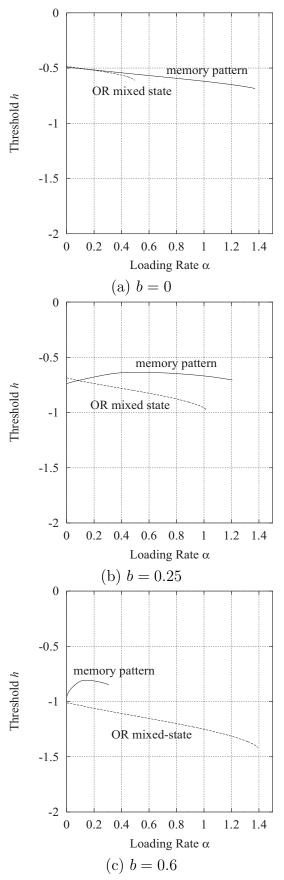


Figure 6: Threshold values needed to recall memory pattern and OR mixed state; f = 0.01, s = 3, b = 0, 0.25, 0.6.

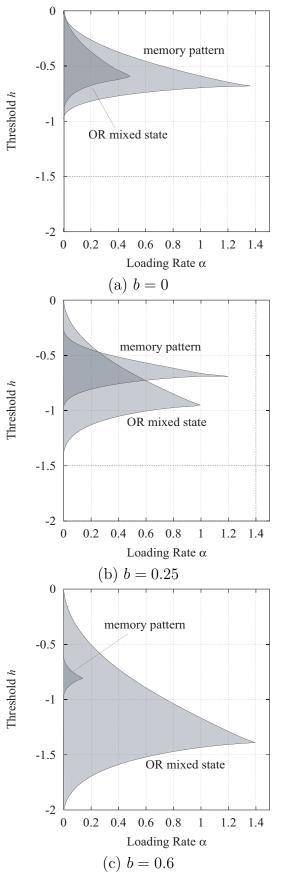


Figure 7: Threshold values in which equilibrium state stay in neighborhood of memory pattern and OR mixed state; f = 0.01, s = 3, b = 0, 0.25, 0.6.