

Edinburgh Research Explorer

Propagating XML constraints to relations

Citation for published version:

Davidson, SB, Fan, W & Hara, CS 2007, 'Propagating XML constraints to relations', *Journal of Computer and System Sciences*, vol. 73, no. 3, pp. 316-361. https://doi.org/10.1016/j.jcss.2006.10.022

Digital Object Identifier (DOI):

10.1016/j.jcss.2006.10.022

Link:

Link to publication record in Edinburgh Research Explorer

Document Version:

Early version, also known as pre-print

Published In:

Journal of Computer and System Sciences

General rights

Copyright for the publications made accessible via the Edinburgh Research Explorer is retained by the author(s) and / or other copyright owners and it is a condition of accessing these publications that users recognise and abide by the legal requirements associated with these rights.

Take down policy
The University of Edinburgh has made every reasonable effort to ensure that Edinburgh Research Explorer content complies with UK legislation. If you believe that the public display of this file breaches copyright please contact openaccess@ed.ac.uk providing details, and we will remove access to the work immediately and investigate your claim.



Propagating XML Constraints to Relations

Susan Davidson*Wenfei Fan†Carmem HaraJing QinU. of PennsylvaniaBell LabsU. Federal do Parana, BrazilTemple U.

Abstract

We present a technique for refining the design of relational storage for XML data based on XML key propagation. Three algorithms are presented: one checks whether a given functional dependency is propagated from XML keys via a predefined view; the others compute a minimum cover for all functional dependencies on a universal relation given XML keys. Experimental results show that these algorithms are efficient in practice. We also investigate the complexity of propagating other XML constraints to relations, and the effect of increasing the power of the transformation language. Computing XML key propagation is a first step toward establishing a connection between XML data and its relational representation at the semantic level.

1 Introduction

Over the past five years, XML has become enormously popular as a data exchange format. A common paradigm is for a data provider to export its data using XML; on the other end, the data consumer imports some or all of the XML data and stores it using database technology. Since the XML data being transmitted is often large in size and fairly regular in structure, the database technology used is frequently relational.

A problem with XML is that it is only syntax and does not carry the semantics of the data. To address this problem, a number of constraint specifications have recently been proposed for XML which include a notion of keys; such proposals have also found their way into XML-Data [18] and XML Schema [28]. A natural question to ask, therefore, is how information about constraints can be used to determine when an existing consumer database design is incompatible with the data being imported, or to generate de-novo a good consumer database. We illustrate the problem below.

Example 1.1: Suppose that the XML data (represented as a tree) in Fig. 1 is being exchanged and that the initial design of the consumer database has a single table Chapter with fields bookTitle, chapterNum

bookTitle	chapterNum	chapterName	
XML	1	Introduction	
XML	10	Conclusion	
XML	1	Getting Acquainted	

(a) Chapter: the initial design

isbn	chapterNum	chapterName	
123	1	Introduction	
123	10	Conclusion	
234	1	Getting Acquainted	

(b) Chapter: a refined design

Figure 2. Sample relational instances

and chapterName (written Chapter (bookTitle, chapterNum, chapterName)). The table is populated from the XML data as follows: For each book element, the value of the title subelement is extracted. A tuple is then created in the Chapter relation for each chapter subelement containing the title value for bookTitle, the number value for chapterNum, and the name value for chapterName (see Fig. 2(a) for the resulting relational instance.) The key of the Chapter table has been specified as bookTitle and chapterNum. While importing this XML data, violations of the key are detected because two different books have the same title ("XML") and disagree on the name of chapter one ("Introduction" versus "Getting Acquainted"). After digging through the documentation accompanying the XML data, the database designers decide to change the schema to Chapter (isbn, chapter Num, chapterName) with a key of isbn and chapterNum (populated in the obvious way from the XML data). The resulting relational instance is shown in Fig. 2(b). While importing the XML data, no violations of the key constraint are detected. However, the designers are not sure whether they were lucky with this particular XML data set, or whether such violations will never occur.

It turns out that given the following keys on the XML data, the designers of the consumer database could prove that the key of Chapter in their modified design is correct:

- 1. isbn uniquely identifies a book element.
- 2. Within each book, number is a key for chapter, i.e., number is a key for chapter *relative to* book.
- 3. Each book has a unique title, and within each

^{*}Research supported by NSF DBI-9975206.

[†]Research supported in part by NSF Career Award IIS-0093168. Currently on leave from Temple University.

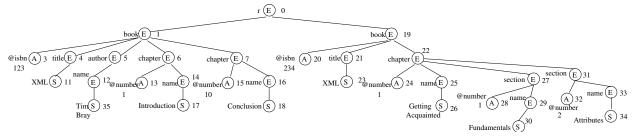


Figure 1. Tree representation of XML data

book, each chapter has a unique name.

That is, if these XML keys hold on the data being imported, then isbn, chapterNum \rightarrow chapterName is a functional dependency (FD) that is guaranteed to hold on the Chapter relation generated (in other words, (isbn, chapterNum) is a key of the relation). We refer to the FD as one that is *propagated* from these XML keys.

In general, given a transformation to a predefined relational schema and a set Σ of XML keys, one wants to know whether or not an FD is propagated from Σ via the transformation. Let us refer to this problem as *XML key propagation*. The ability to compute XML key propagation is important in checking the consistency of a predefined relational schema for storing XML data.

On the other hand, suppose that the relational database is designed from scratch or can be re-designed to fit the constraints (and thus preserve the semantics) of the data being imported. A common approach to designing a relational database is to start with a rough schema and refine it into a normal form (such as BCNF or 3NF [1]) using FDs. In our scenario, we assume that the designer specifies the rough schema by a mapping from the XML document. The FDs over that rough schema must then be inferred from the keys of the XML document using the mapping. However, it is impractical to compute the set F of all the FDs propagated since F is exponentially large in the number of attributes. We would therefore like to find a minimum cover [1] of F, that is, a subset F_m of F that is equivalent to F (i.e., all the FDs of F can be derived from F_m using Armstrong's Axioms) and is non-redundant (i.e., none of the FDs in F_m can be derived from other FDs in F_m).

Example 1.2: Returning to our example, suppose that the database designers decide to start from scratch and initially propose a schema of Chapter(isbn, booktitle, author, chapterNum, chapterName), with the obvious mapping from the data in Fig. 1. From the three keys given earlier, the following minimum cover for Chapter can be derived: 1) isbn \rightarrow bookTitle, and 2) isbn, chapterNum \rightarrow chapterName. Taking advantage of these FDs, the following BCNF decomposition of the initial design would be produced: Book(isbn, bookTitle), Chapter(isbn, chapterNum,

chapterName), and Author(isbn, author). Note that isbn \rightarrow author is not mapped from the keys since a book may have several authors.

Contributions. In this paper, we propose a framework for improving consumer relational database design. Our approach is based on inferring functional dependencies from XML keys through a given mapping (transformation) of XML data to relations. The class of XML keys considered includes those commonly found in practice, and is a subset of those in XML Schema [27]. More specifically, we make the following contributions:

- A polynomial time algorithm for checking whether an FD on a predefined relational database is propagated from a set of XML keys via a transformation.
- A polynomial-time algorithm that, given a universal relation specified by a transformation rule and a set of XML keys, finds a minimum cover for all the functional dependencies mapped from XML keys.
- Undecidability results that show the difficulty of XML constraint propagation.
- Experimental results which show that the algorithms are efficient in practice.

Note that the polynomial-time algorithm for finding a minimal cover from a set of XML keys is rather surprising, since it is known that a related problem in the relational context – finding a minimum cover for functional dependencies *embedded* in a subset of a relation schema – is inherently exponential [16].

The undecidability results give practical motivation for the restrictions adopted in this paper. In particular, one result shows that it is impossible to effectively propagate all forms of XML constraints supported by XML Schema, which include keys and foreign keys, even when the transformations are trivial. This motivates our restriction of constraints to a simple form of XML keys. Another undecidability result shows that when the transformation language is too rich, XML constraint propagation is also not feasible, even when only keys are considered. Since XML to relational transformations are subsumed by XML to XML transformations expressible in query languages such as XQuery [8], this negative result applies to most popular XML query languages.

Related Work. In [14, 13], a chase/backchase method is presented which can be used for determining constraint propagation in a semistructured data model when views are expressed in CRPQ (conjunctive regular path queries) and dependencies are DERPDs (disjunctive embedded regular path dependencies). However, the method does not compute a minimum cover for propagated FDs; it is also too general to be efficient for checking propagation of XML keys. The CPI algorithm of [19] is orthogonal to our work and derives constraints from DTDs. Our work also parallels that of [2], which investigates propagation of type constraints through queries.

The problem of finding a cover for FDs embedded in a subset of a relational schema has been studied in [16] and shown to be inherently exponential. It is worth mentioning that the problem of computing embedded FDs cannot be reduced to ours since the XML key language cannot capture relational FDs, and vice versa.

Approaches for using a relational database to store XML data include [21, 24, 25, 5]. However, our framework and algorithms are the first results on mapping XML constraints through relational views. The transformation language developed in this paper is also similar to that of Stored [12] and aspects of the new release of Oracle (9i) [22].

Organization. The next section describes the class of XML keys considered and our transformation language. Section 3 states the constraint propagation problem and establishes the undecidability results. Sections 4 and 5 present algorithms for computing XML key propagation and minimum cover. Experimental results are given in Section 6, followed by our conclusions in Section 7. Complete details are given in the full version of the paper [11].

2 XML Keys and Transformations

XML keys. To define a key we specify three things: 1) the *context* in which the key must hold; 2) a *target* set on which we are defining a key; and 3) the *values* which distinguish each element of the target set. For example, the second key specification of Example 1.1 has a context of book, a target set of chapter, and a single key value, @number. Specifying the context node and target set involve path expressions.

The path language we adopt is a common fragment of regular expressions [17] and XPath [10]:

$$Q ::= \epsilon \mid l \mid Q/Q \mid //$$
 where ϵ is the empty path, l is a node label, "/" denotes concatenation of two path expressions (*child* in XPath), and "//" means *descendant-or-self* in XPath. To avoid confusion we write $P//Q$ for the concatenation of P , $//$ and Q . A path ρ is a sequence of labels $l_1/\ldots/l_n$. A path expression Q defines a set of paths, while "//" can match any path. We use $\rho \in Q$ to denote that ρ is in the set of paths defined by Q . For example, $book/author/name \in //name$.

Following the syntax of $[6]^1$ we write an XML key as: $K: (C, (T, \{P_1, \dots, P_p\}))$

where K is the name of the key, path expressions C and T are the context and target path expressions respectively, and $P_1, ..., P_p$ are the key paths. For the purposes of this paper, we restrict the key paths to be simple attributes $@A_1, ..., @A_p$, and denote this class of keys as \mathcal{K}_a . A key is said to be *absolute* if the context path C is the empty path ϵ , and *relative* otherwise.

Example 2.1: Using this syntax, the sample constraints from Section 1 and others can be written as follows:

- $KS_1: (\epsilon, (//book{\{ @isbn \} \}))$: within the context of the entire document $(\epsilon \text{ denotes the root})$ a book element is identified by its @isbn attribute. The book node can occur anywhere in the tree.
- KS_2 : (//book (chapter,{@number})): within the context of any subtree rooted at a book node, a chapter is identified by its @number attribute. The chapter node must be immediately under the book node.
- KS_3 : (//book; (title, {})): each book has at most one title; similarly,
- $KS_4: (//book/chapter, (name, \{\}))$ for the name of a chapter, and
- KS_5 : $(//book/chapter/section, (name, {}))$ for section name.
- KS_6 : (//book/chapter, (section, {@number})): within the context of a chapter of a book, each section is identified by its @number attribute.
- KS₇: (//book; (author/contact, {})): a book can have multiple authors, but at most one has contact information (the contact author). □

To define the meaning of an XML key, we use the following notation: in an XML document (tree), $n \llbracket P \rrbracket$ denotes the set of node identifiers that can be reached by following path expression P from the node with identifier n. $\llbracket P \rrbracket$ is an abbreviation for $r \llbracket P \rrbracket$, where r is the root node of the tree.

Example 2.2: In Fig. 1, $[book] = \{1,19\}$, $1[chapter] = \{6,7\}$ and $[/(0number)] = \{1315242832\}$.

Definition 2.1: An XML tree T satisfies an XML key $\varphi:(C,(T,\{@A_1,\ldots,@A_p\}))$, denoted $T\models\varphi$, iff for any n in $[\![C]\!]$ and any n_1,n_2 in $n[\![T]\!]$, (1) n_1 and n_2 each has a unique attribute $@A_i$ for all $i\in[1,p]$, and (2) if $val(n_1.@A_i)=val(n_2.@A_i)$ for all $i\in[1,p]$ then $n_1=n_2$, where $val(n'.@A_i)$ denotes the text value associated with the attribute $@A_i$ of n'.

Example 2.3: The XML tree of Fig. 1 satisfies our sample constraints. For example, KS_1 is satisfied since $\llbracket//book\rrbracket = \{1,19\}$ and $val(1.@isbn) \neq val(19.@isbn)$. One can check KS_2 by verifying the absolute key

¹We adopt this syntax for keys because it is more concise than that of XML Schema.

 $(\epsilon, (chapter, \{@number\}))$ in the context of each of the subtree rooted at 1 and the one rooted at 19; similarly for KS_3 to KS_7 .

This definition of keys has several salient features: First, keys can be scoped within the context of the entire document (an *absolute key*), or within the context of a subdocument (a *relative key*). Second, the specification of keys is orthogonal to the typing specification for the document (e.g. DTD or XML Schema). The type of documents will therefore be ignored throughout this paper. Combining keys with schema information, as is done in XML Schema, adds complexity to the inference problem. As demonstrated by [3], it is NP-hard even to check whether XML Schema keys are satisfiable, i.e., whether there exist any XML document which satisfies those keys. In contrast, the keys studied here are always satisfiable [7].

Transformation Language. The transformation language forms a core of many common transformations found throughout the literature, in particular those of [25].

Definition 2.2: A transformation σ from XML data to relations of schema $\mathbf{R} = (R_1, \ldots, R_n)$ is specified as $(\text{Rule } (R_1), \ldots, \text{Rule } (R_n))$, where each $\text{Rule}(R_i)$, referred to as the table rule for R_i , is defined with:

- a set X_i of variables, in which x_r is a distinguished variable, referred to as the root variable;
- a set of field rules {l : value(x) | l ∈ att(R_i)}, where
 x is a distinct variable in X_i, and att(R_i) denotes the set of attributes in the schema of relation R_i;
- a set of variable mapping rules of the form $x \leftarrow y/P$, where $x, y \in X_i$ and P is a path expression.

In addition, each variable $x \in X_i$ is *connected* to the root r; that is, x is specified with either $x \leftarrow x_r/P$ in the rule, or $x \leftarrow y/P$ and y is connected to the root r; moreover, for any $x \leftarrow y/P$, 1) P is a simple path (i.e. without //) unless y is x_r , and 2) no field rule is defined as l: value(y) when there exists a variable x specified with $x \leftarrow y/P$.

Example 2.4: Expanding on Example 1.1, consider the following schema **R** (with keys underlined):

```
book(<u>isbn</u>, title, author, contact), chapter(<u>inBook, number</u>, name), section(<u>inChapt</u>, number, name).
```

A transformation σ from the XML data of Fig. 1 to **R** could be specified as:

```
\sigma = (\text{Rule}(\text{book}), \text{Rule}(\text{chapter}), \text{Rule}(\text{section}))
\text{Rule}(\text{book}) = \{ \text{ isbn: value}(x_1), \text{ title: value}(x_2), \\ \text{author: value}(x_3), \text{ contact: value}(x_4) \},
x_b \leftarrow x_r / \text{book}, \ x_1 \leftarrow x_b / \text{@isbn}, \ x_2 \leftarrow x_b / \text{title}, \\ x_a \leftarrow x_b / \text{author}, \ x_3 \leftarrow_a x / \text{name}, \ x_4 \leftarrow_a x / \text{contact};
\text{Rule}(\text{chapter}) = \{ \text{ inBook: value}(y_1), \text{ number: value}(y_2), \text{ name: value}(y_3) \},
```

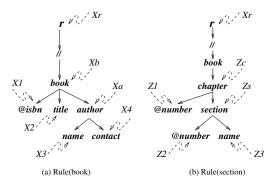


Figure 3. Table trees

```
y_b \leftarrow x_r / \text{book}, \ y_1 \leftarrow y_b / \text{@isbn}, \ y_c \leftarrow y_b / \text{chapter}, \ y_2 \leftarrow y_c / \text{@number}, \ y_3 \leftarrow y_c / \text{name};
\text{Rule(section)} = \{ \text{ inChapt: value}(z_1), \text{ number: value}(z_2), \text{ name: value}(z_3) \}, \ z_c \leftarrow x_r / \text{book/chapter}, \ z_1 \leftarrow z_c / \text{@number}, \ z_s \leftarrow z_c / \text{section}, \ z_2 \leftarrow z_s / \text{@number}, \ z_3 \leftarrow z_s / \text{name}. \ \square
```

Table trees. Throughout the remainder of the paper, we will use an abstract representation of a table rule called a *table tree*. The idea is that by treating "//" as a special node label, each table rule can be represented as a node-labeled tree. For example, Fig. 3 depicts the table trees for Rule (book) and Rule (section) in Example 2.4. In a table tree T_R representing Rule(R), each variable in Rule(R) corresponds to a unique node, and each node corresponds to at most one variable.

Semantics. Given an XML tree T, each $\mathtt{Rule}\ (R_i)$ maps T to an instance I_i of R_i . More specifically, given a variable specification $x \leftarrow y/P, x$ ranges over $y[\![P]\!]; x_r$ is always interpreted as the root r. A field rule l:value(x) populates the l field with values in $\{value(x) \mid x \in y[\![P]\!]\}$, where function value returns a string representing the pre-order traversal of the subtree rooted at x. Let $att(\![R]\ i) = \{l_1, \ldots, l_k\}$ and each variable x be specified with $x \leftarrow x'/P_x$. Then the instance I_i is generated by $I_i = \{(l_1:value(x_1), \ldots, l_k:value(x_k)) \mid x_r = r, x \in x'[\![P]\!], x \in X_i\}$.

Example 2.5: Rule (section) is interpreted as:

```
 \begin{aligned} \{ (inChap: value(z_1), \ number: value(z_2), \\ name: value(z_3)) \mid z_c \in r[\![//book/chapter]\!] \\ z_1 \in z_c [\![@number]\!], \ z_s \in z_c [\![section]\!], \\ z_2 \in z_s [\![@number]\!], \ z_3 \in z_s [\![name]\!] \}. \end{aligned}
```

Referring to the XML tree T in Fig. 1, value(6) returns (@number:1, name: (S: Introduction)). The interpretation of the rule for section (Example 2.4) over T generates following instance:

section	inChapt	number	name
	1	1	Fundamentals
	1	2	Attributes

Several subtleties are worth mentioning. First, since XML data is semistructured it is possible that for $x \leftarrow y/P$, $y \llbracket P \rrbracket$ is empty. In this case value(x) is defined to be null. Second, if $y \llbracket P \rrbracket$ has multiple elements, then to generate the relation, an implicit Cartesian product is computed so that all nodes in $y \llbracket P \rrbracket$ are covered in the relation.

3 Problem Statement and Limitations

Key propagation. The question of key propagation asks if given a transformation σ from XML data to relations of a fixed schema \mathbf{R} and an XML tree T satisfying a set Σ of XML keys, whether $\sigma(T)$ satisfies an FD φ (on a schema R in \mathbf{R}). We write $\Sigma \models_{\sigma} R : \varphi$ if the implication holds for all XML trees satisfying Σ , and refer to φ as an FD propagated from Σ . With respect to a transformation specification language, the key propagation problem is to determine, given any σ expressed in the language, any XML keys Σ and an FD φ , whether or not $\Sigma \models_{\sigma} R : \varphi$. Note that we do not require the XML data to conform to any type specification.

A subtle issue arises from null values in $\sigma(T)$, the relations generated from an XML tree T via σ . In particular, there may exist R tuples in $\sigma(T)$ with FD $X \to Y$ such that their X or Y fields contain null. The presence of null complicates FD checking since comparisons of null with any value do not evaluate to a Boolean value [23]. A brutal solution is to restrict the semantics of the transformation σ so that a tuple is not included if it has a null field. Since XML is semistructured, this could exclude a large number of "incomplete" tuples from $\sigma(T)$. We therefore adopt the following semantics of FDs: $\sigma(T)$ satisfies FD $X \to Y$, denoted by $\sigma(T) \models X \rightarrow Y$, iff (1) for any tuple t in R, if $\pi_X(t)$ contains null then so does $\pi_Y(t)$; and (2) for tuples t_1, t_2 in R, if neither t_1 nor t_2 contains null and $\pi_X(t_1) = \pi_X(t_2)$, then $\pi_Y(t_1) = \pi_Y(t_2)$. The motivation behind the first condition is that an FD is possibly treated as a key when normalizing the relational schema, and an "incomplete key" X cannot determine complete Y fields.

Another issue we should address is the simplicity of the transformation language, which can only express projection (π) , Cartesian product (\times) and a limited form of set union (\cup) . One might be tempted to develop a richer language which can express all relational algebra operators: projection, selection (σ) , Cartesian product, set union and difference (-). Although these operators can be generalized to XML trees, the following negative result holds:

Theorem 3.1: The key propagation problem from XML to relational data is undecidable when the transformation language can express all relational algebra operators.

The undecidability is established by reduction from the equivalence problem for relational algebra queries (see [11] for a proof); the latter is a well-known undecidable problem [1]. In contrast, for our transformation language there is a polynomial time algorithm in the size of Σ and σ .

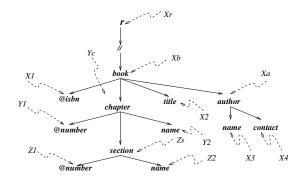


Figure 4. Rule (\mathbf{U})

Minimum cover. The problem of finding a minimum cover is to compute, given a universal relation \mathbf{U} and a set Σ of XML keys, a minimum cover F_m for the set F^+ of all FDs on \mathbf{U} propagated from Σ . Guided by F_m , one can then decompose \mathbf{U} into a normal form as illustrated by Example 1.2. This is analogous to techniques for designing relational databases [1]. In our context, a universal relation is simply the collection of all the fields of interest, along with a table rule that defines these fields.

Example 3.1: Recall the schema **R** and the transformation given in Example 2.4. A universal relation **U** here is the collection of all the fields of **R**, defined as follows:

U = (bookIsbn, bookTitle, bookAuthor, authContact, chapNum, chapName, secNum, secName),

Rule (U) = {bookIsbn: value(x_1), bookTitle: value(x_2), bookAuthor: value(x_3), authContact: value(x_4), chapNum: value(y_1), chapName: value(y_2), secNum: value(z_1), secName: value(z_2)},

 $x_b \leftarrow x_r \text{//book}, \ x_1 \leftarrow x_b \text{/@isbn}, \ x_2 \leftarrow x_b \text{/title},$

 $x_a \leftarrow x_b$ /author, $x_3 \leftarrow x_a$ /name, $x_4 \leftarrow x_a$ /contact,

 $y_c \leftarrow x_b$ /chapter, $y_1 \leftarrow y_c$ /@number, $y_2 \leftarrow y_c$ /name,

 $z_s \leftarrow y_c$ /section, $z_1 \leftarrow z_s$ /@number, $z_2 \leftarrow z_s$ /name

The table tree of Rule (U) is depicted in Fig. 4. ¿From the set of XML keys of Example 2.1 the following minimum cover for the FDs on U can be computed:

bookIsbn \rightarrow bookTitle,

bookIsbn → authContact,

bookIsbn, chapNum → chapName,

bookIsbn, chapNum, secNum \rightarrow secName.

Guided by these FDs, we can decompose **U** into BCNF:

book(bookIsbn, bookTitle, authContact),

author(bookIsbn, bookAuthor),

chapter(bookIsbn, chapNum, chapName),

section(bookIsbn, chapNum, secNum, secName)

Although in the relational context algorithms have been developed for computing a minimum cover for a set of FDs [4, 16, 20], they cannot be used in our context since the FDs must be computed from the XML keys Σ via the transformation σ , instead of being provided as input for those relational algorithms. Furthermore, relational FDs are not capable of expressing XML keys and vice versa.

Propagation of other XML constraints. XML Schema supports keys and foreign keys. Although it is tempting to develop algorithms to compute the propagation of both keys and foreign keys, we have the following negative result:

Theorem 3.2: The propagation problem for XML keys and foreign keys is undecidable for any transformation language that can express identity mapping.

The "identity" mapping is one in which the XML representation of relations is mapped to the same relations (in our language this corresponds to a small class of transformations defined with paths of length 3). The undecidability result is established by reduction from implication of relational keys and foreign keys, which is undecidable [15] (see [11] for a reduction). Because of this we restrict our attention to the propagation of XML keys.

4 Checking Key Propagation

Checking key propagation is nontrivial for a number of reasons: First, XML data is semistructured in nature, which complicates the analysis of key propagation by the presence of null values. Second, XML keys which are not in Σ but are consequences of Σ may yield FDs on a relational view. Thus key propagation involves XML key implication. Third, XML data is hierarchically structured and thus XML keys are relative in their general form – they hold on a sub-document. However, its relational view collapses the hierarchical structures into a flat table and thus FDs are "absolute" – they hold on the entire relational view. Thus one needs to derive a unique identification of a sub-document from a set of relative keys.

Before presenting our polynomial-time algorithm for checking XML key propagation (Algorithm propagation), we first discuss the notion of a "keyed" node and the implication of XML keys.

Transitive set of XML keys. To uniquely identify a node within the entire document we need a set of XML keys identifying unique contexts up to the root. To formalize this, we use the following notion [7]: $(Q_1,(Q_1',S_1))$ immediately precedes $(Q_2,(Q_2',S_2))$ if $Q_2=Q_1/Q_1'$. The precedes relation is the transitive closure of the immediately precedes relation. A set Σ of keys is transitive if for any relative key $(Q_1,(Q_1',S_1))$ in Σ there is an absolute key $(E_1,(Q_2',E_2))$ in E which precedes $(E_1,(E_1',E_1))$. We say that a node is keyed if there exists a transitive set of keys to uniquely identify the node.

Example 4.1: The set $\{KS_1, KS_2\}$ is transitive since any chapter in the document can be identified by providing @isbn of a book and @number of a chapter. Thus every chapter node is keyed. In contrast, $\{KS_2\}$ is *not* transitive since with it alone there is no way to uniquely identify a book in the document, which is necessary before identifying a chapter of that book.

Implication of XML keys. One aspect of key propagation is to determine whether an XML key φ must hold provided that a set Σ of XML keys holds, denoted by $\Sigma \models \varphi$. In other words, $\Sigma \models \varphi$ iff for any XML tree T, T satisfies φ as long as T satisfies all the keys in Σ . An algorithm for implication analysis, implication, can be found in [11]. The algorithm takes as input a set Σ and φ of XML keys of \mathcal{K}_a and returns true iff $\Sigma \models \varphi$. It is based on a set of *inference* rules that, along the same lines as the Armstrong's Axioms for implication of FDs in relational databases, allows one to derive key implication systematically. One example of the rules is target-to-context: if $(Q, (Q_1/Q_2, S))$ is a key then so is $(Q/Q_1, (Q_2, S))$. Intuitively, the rule states that if S can uniquely identify a set N of nodes in the entire tree T, then it can also identify nodes of N in any subtree of T; observe that for any nodes $n \in [Q]$ and $n' \in n[Q_1]$, the subtree rooted at n' is a subtree of the one rooted at n. Another example of a trivial rule is *epsilon*: for any path Q, it is true that $(Q, (\epsilon, \{\}))$. Intuitively, it states that any subtree has a unique root node. Algorithm implication determines whether or not $\Sigma \models \varphi$ in $O(|\Sigma|^2 |\varphi|^2)$ time, where $|\Sigma|$ and $|\varphi|$ are the sizes of Σ and φ .

Table tree. Algorithm propagation uses the tree representation of a transformation to bridge the gap between XML keys and the FD ϕ to be checked. Without loss of generality, assume that ϕ is of the form $Y \to l$ with $l \in att \mathbb{R}$ and $Y \subset att(R)$, and that for the relation R, Rule (R) is $\{l_i : value(x_i) \mid i \in [1, m]\}$ along with a set X of variables and mappings $x \leftarrow y/P$ for each $x \in X$. In the table tree T_R representing Rule (R), any variable x in X has a unique node corresponding to it, referred to as the xnode. In particular, the x_r -node is the root of T_R . Observe that for any $x, y \in X$, if the x-node is a descendant of the y-node in T_R , then there is a unique path in T_R from the y-node to x-node, which is a path expression. We denote the path by P(y, x), which exists only if there are variables x_1, \ldots, x_k in X such that $x_1 = y$, $x_k = x$ and for each $i \in [1, k-1], x_{i+1} \leftarrow x_i/P_i$ is a mapping in Rule (R). We use descendants(y) to denote the set of all the variables that are descendants of y; we define ancestors(y) similarly. In particular, if x is specified with $x \leftarrow y/P$ then the variable y is called the parent of x, denoted by parent(x). Referring to Fig. 3 (b), for example, x_r is the parent of Z_c , and $P(x_n Z_c)$ is //book/chapter.

Algorithm. The intuition behind Algorithm propagation is as follows. Given an FD $\phi = Y \to l$ on R, assume that l is specified with value(x), and that the table tree representing $\mathtt{Rule}\left(R\right)$ is T_R . Then $\Sigma \models_{\sigma} \phi$ iff (1) either ϕ is trivial, that is, $l \in Y$, or there exists an ancestor target of x in T_R such that target is keyed with fields of Y and moreover, x is unique under target; that is, there is a set of transitive keys that uniquely identifies target with only those attributes which define

```
Algorithm propagation
Input: XML keys \Sigma, FD \phi = Y \rightarrow l over R,
and \mathtt{Rule}(R) in transformation \sigma, in which l: value(x).
Output: true iff \Sigma \models_{\sigma} R : \phi.
1. ancestor[x] := nil;
2. w := x;
3. while w \neq x_r do
4.
       w := parent(w);
       ancestor[x] \coloneqq w :: ancestor[x];
5.
6. Ycheck := Y - \{l\};
7. if l \in Y
8. then keyFound := true;
9. else keyFound := false;
10. context := x_r;
11. while ancestor[x] \neq nil do
       target := head(ancestor[x]);
12.
13.
       S := \{ @a \mid l' \in Y, l' : value(y) \in Rule(R), \}
                   y \leftarrow target/@a is a variable mapping}
14.
       \text{if not } keyFound \\
15.
       then if implication (\Sigma, (P(x_r, context),
             (P(context, target), S)))
16.
             then context := target;
17.
                  if implication(\Sigma, (P(x_r, target),
                     (P(target, x), \{\}))
18.
                  then keyFound := true;
19.
       if exist(P(x_r, target), S)
20.
       then L:=\{l' \mid l' \in Y, l' : value(y) \in Rule(R),
                   y \leftarrow target/@a is a variable mapping}
21.
             Ycheck := Ycheck - L;
22.
       ancestor[x] := tail(ancestor[x]);
23. return keyFound and (Ycheck = \{ \});
function exist (Q, S)
Input: Q: path expression; S: a set of attributes.
Output: true iff for all l \in S and n \in [Q], n.@l exists.
     for each key \phi = (Q_1, (Q'_1, S_1)) in \Sigma do
3.
         if Q \subseteq Q_1/Q_1'
4.
         then X := X - S_1;
5. return (X = \{ \});
```

Figure 5. XML key propagation algorithm

fields of Y, and $\Sigma \models (P(x_r, target), (P(target, x), \{ \}));$ (2) every field of Y is defined with an attribute of some ancestor of x that is required to exist. The first condition asserts that for any R tuples t_1 and t_2 , if they agree on their Y fields and do not contain \mathtt{null} , then they agree on their l fields. The second condition excludes the possibility that in some R tuple t, the l field is defined while some of their Y fields are \mathtt{null} .

Putting everything together, Algorithm propagation is shown in Fig. 5. The algorithm first computes the list of all the ancestors of x (Lines 1 to 5); it then traverses the table-tree T_R top-down along the ancestor path from the root x_r to x (Lines 11 to 22), and for each ancestor

target in this path, checks if target is keyed (Lines 15). The central part of the algorithm is to check whether there is a set of transitive keys for target. To do so, it uses variable context to keep track of the closest ancestor for which a key has been found, and collects the attributes of target that populate fields in Y in a set S. Thus target is keyed iff $\Sigma \models (P(x_r, context), (P(context, target), S)),$ i.e., S is a key of target relative to its closest ancestor with a key. XML key implication is checked by invoking Algorithm implication mentioned above. If it holds, the algorithm moves context down to target (Line 16; the correctness of this step is ensured by the target-to-context rule given above); then, it sets the Boolean flag keyFound to true if x is unique under target (Line 17). To ensure that all the fields of Y are defined with attributes of ancestors of x that are required to exist, it uses a variable Ycheck (with an initial value of $Y - \{l\}$) and removes from *Ycheck* the field names that correspond to the set S of attributes (Lines 19) to 21). The algorithm returns true iff keyFo und is true and Ycheck becomes empty, i.e., the two conditions given above are satisfied.

Example 4.2: To illustrate the algorithm, recall the transformation σ of Example 2.4 and the set Σ of XML keys of Example 2.1. Consider FD: $isbn \rightarrow contact$ over relation book defined by Rule(book), which is depicted in Fig. 3 (a). Note that the field contact in the FD is specified with variable x_4 . Given Σ , σ and the FD, the algorithm computes the ancestors of x_4 , which consists of x_r , x_b and x_a . Then, it first checks if x_r is keyed by inspecting $\Sigma \models (\epsilon, \{\})$. Since this holds by the *epsilon* rule given above, the algorithm then checks whether x_b is keyed by inspecting $\Sigma \models (//book\{@isbn\})$. Since this is also true, the algorithm proceeds to check whether x_4 is unique under x_b , i.e., whether $\Sigma \models (//book \ (author/contact, \{\}))$. This is also the case. In addition, the field isbn in the FD is defined in terms of an attribute of x_b that is required to exist. That is, by the semantics of keys, $(//book{} @isbn{})$ requires every book element to have an @isbn attribute. Thus the algorithm concludes that the FD is derived from Σ via σ and returns true.

Next, let us consider Rule(section) of Example 2.4, represented by the table tree of Fig. 3 (b), and let ϕ be an FD: inChapt, number \rightarrow name over relation section. After successfully verifying that x_r is keyed, the algorithm checks whether its next ancestor is keyed, i.e., whether $\Sigma \models (//book/chapter, \{@number\})$. This fails. Thus it attempts to verify another key relative to the root: $\Sigma \models (//book/chapter/section, \{@number\})$, which fails again. At this point the algorithm concludes that the FD cannot be derived from Σ and returns false. \square

The complexity of the algorithm is $O(m^2n^3)$, where m and n are the sizes of XML keys Σ and table tree T_R , re-

spectively (see [11] for details as well as for a proof of correctness of the algorithm).

5 Computing Minimum Cover

In this section we present two algorithms for finding a minimum cover for FDs propagated from XML keys. The first algorithm is a direct generalization of Algorithm propagation of Fig. 5, and always takes exponential time. We use this naive algorithm to illustrate the difficulties in connection with finding a minimum cover. The second algorithm takes polynomial time in the size of input, by reducing the number of FDs generated in the following way: a new FD is inserted in the resulting set only if it cannot be implied from the FDs already generated, using the inference rules for FDs. To the best of our knowledge, this is the first effective algorithm for finding a minimum cover for FDs propagated from XML keys.

A Naive Algorithm. Algorithm propagation given in the last section allows us to check XML key propagation. Thus a naive algorithm for finding a minimum cover is to generate each possible FD on U, check whether or not it is in F^+ , the set of all the FDs mapped from the XML keys, using Algorithm propagation, and then eliminate both extraneous attributes and redundant FDs from F^+ using standard relational database techniques; this yields a minimum cover F_m for F^+ . The algorithm, Algorithm naive, can be found in [11]. It takes exponential time in the size of U for any input since it computes all possible FDs on U. It should be mentioned that the function invoked by the algorithm for eliminating redundancy, Function minimize given below [4], takes quadratic time in the size of its input FDs, since FD implication can be checked in linear time using the Armstrong's Axioms; but when invoked in naive, the set of input FDs is exponentially large.

```
function minimize (F)
Input: F: a set of FDs.
Output: A non-redundant cover of F.
1. for each (Y \to l) \in F do /* eliminate extra attributes */
2.
        for each l' \in Y do
3.
            if F \models (Y - \{l'\}) \rightarrow l
            then Y := Y - \{l^i\};
4.
5. G := F;
                                 /* eliminate redundant FDs */
   for each \phi in F do
6.
        if (G - \{\phi\}) \models \phi
        then G := G - \{\phi\};
9. return G;
```

Obviously, Algorithm naive is too expensive to be practical. The problem is that it needs to compute F^+ , which is exponential in the size of ${\bf U}$ even with trivial FDs removed. This observation motivates us to develop an algorithm that directly finds F_m without computing F^+ .

A Polynomial-Time Algorithm. We next present a more efficient algorithm for finding a minimum cover for all the

propagated FDs. The algorithm takes $O(m\hbar^{-6})$ time, where m and n are the sizes of XML keys Σ , and the transformation σ , respectively. The algorithm works as follows. Recall that the transformation Rule (U) can be depicted as a table tree T, in which each variable x in the set X of Rule (U) is represented by a unique node, referred to as the x-node. The algorithm traverses T top-down starting from the root of T, x_r , and generates a set F of FDs that is a cover of F^+ , i.e., a superset of F_m . More specifically, at each x-node encountered, it expands F by including certain FDs propagated from Σ . It then removes redundant FDs from F to produce a minimum cover F_m .

The obvious question is what new FDs are added at each x-node. As in Algorithm propagation, at each x-node a new FD $Y \rightarrow l$ is included into F only if (1) x is keyed with a set of attributes that define the fields in Y; (2) the field l is defined by the value of a node y and y is unique under x.

Example 5.1: Recall the universal relation \mathbf{U} defined by the transformation σ of Example 3.1, the table tree depicted in Fig. 4, and the set Σ of XML keys of Example 2.1. An FD derived from Σ at the z_2 node is book \mathtt{Bbn} , chapNum, $\mathtt{secNum} \to \mathtt{secName}$. The left-hand side of the FD corresponds to a transitive set of keys for the z_s node consisted of a section @number which is an attribute of z_s , as well as a chapter @number and a book @isbn, which are a key of z_s 's ancestor y_c . The right-hand side of the FD is defined by a node z_2 unique under z_s , by KS_5 in Σ . Thus the key for the z_s node actually consists of the key of its ancestor y_c as well as a key for section (@number) relative to y_c .

Critical to the performance of the algorithm is to minimize the number of FDs added at each x-node while ensuring that no FDs in F_m are missed. This is done in two ways: First, we reduce our search for candidate FDs to those whose left-hand side corresponds to attributes of keys in Σ . Second, we observe that an ancestor target of an x-node may have several keys, but that in creating a transitive key for x only one of them needs to be selected as long as the following property is enforced: for any two transitive keys K_1 and K_2 of the x-node, F includes $Y_1 \to l$ for each $l \in Y_2$ and $Y_2 \to l'$ for each $l' \in Y_1$, where Y_1, Y_2 are sets of U fields defined by K_1 and K_2 , respectively. Given this, Y_1 and Y_2 are equivalent by Armstrong's Axioms.

There is a subtlety caused by the troublesome null value. Let K_2 be a transitive key for an x-node, K_1 be a transitive key for an ancestor y of x, Y_1 and Y_2 be the sets of U fields defined by K_1 and K_2 , respectively, and Z be another set of U fields. Then the following is a rule for populating F: if $(Y_1 \cup Z \to l)$ is in F and l is a U field defined by a descendant z of x, then $(Y_2 \cup Z \to l)$ should be also be included in F. The intuition behind this rule is that a key for x is also a key for its ancestor y, provided that the existence of x under y is assured. This is because

```
Algorithm minimumCover
Input: XML keys \Sigma, a universal relation U defined
        by Rule(U) along with a set X of variables.
Output: a minimum cover F_m for all FDs on U
        propagated from \Sigma.
 1. for each x in X do
       keys[x] \coloneqq nil; \ keyAnc[x] \coloneqq \{\};
3.
       unique[x]:= \{\}; \ att[x]:= \{\}; \ desc[x]:= \{\};
4.
       for each y in descendant(x) do
5.
          if l: value(y) is in Rule(U) then
            desc[x] \coloneqq desc[x] \cup \{l\};
6.
7.
            if \operatorname{implication}(\Sigma, (P(x_r, x), (P(x, y), \{\})))
8.
            then unique[x] := unique[x] \cup \{l\};
9.
               if y \leftarrow x/@l' is a variable mapping then
10.
                  att[x] := att[x] \cup \{@l'\};
 11. allVars:=x_r::nil;\ keys[x_r]:=\{\}::nil;
 12. keyAnc[x_r] := \{\}; \ ancestor[x_r] := nil; \ F := \{\};
 13. for each l in unique[x_r] do F := F \cup \{\emptyset \rightarrow l\};
 14. for each x in children(x_r) do genFDs(x);
 15. while allVars \neq nil do
 16.
       x := head(allVars);
 17.
       for each R \in keyAnc[x] do
          for each (Y \rightarrow l) in F do
 18.
19.
            if l \in desc[x] and R is subset of Y then
               for each K \in keys[x] do
20.
21.
                  F:=F\cup\{(K\cup(Y-R))\to l\};
       allVars := tail(allVars);
23. F_m := \min \min ze(F); return F_m;
procedure genFDs(x)
Input: x: a variable in Rule(U).
Output: expanded F.
1. allVars:= x :: allVars; w := parent(x);
2. ancestor[x] := ancestor[w] + (w :: nil);
3. while keys[w] = nil do w = parent(w);
4. keyAnc[x] := keyAnc[x] \cup head(keys[w]);
5. for each (Q, (Q', S)) in \Sigma do
6.
       K := \{l \mid @l' \in S, l : value(y) \in Rule(\mathbf{U}), \}
            y \leftarrow x/@l' is a variable mapping};
7.
       if S \subseteq att[x] and |K| = |S| then
          traverse[x] := ancestor[x]; keyAncestor := false
          while traverse[x] \neq nil and not keyAncestor do
10.
            target := head(traverse[x]);
11.
            if keys[target] \neq nil and implication
               (\Sigma, (P(x_r, target), (P(target, x), S)))
12.
            then keyAncestor:= true
            else traverse[x] := tail(traverse[x]);
13.
 14.
          if keyAncestor then
             K:=K \cup head(keys[target]);
 15.
            keys[x] {:=} \ K :: keys[x];
 16.
            keyAnc[x] \hbox{:=} keyAnc[x] \cup head(keys[target]);
17.
 18.
            for each l in unique[x] - K do
 19.
                 F:=F\cup\{K\to l\};
20. for each y in children(x) do genFDs(y);
```

Figure 6. Computing minimum cover

there is a unique ancestor y of x in a tree that connects to x via the path P(y,x). Thus, provided the existence of x under y, we have $Y_2 \to l'$ for any $l' \in Y_1$. As a result, if $Y_1 \cup Z \rightarrow l$ then $Y_2 \cup Z \rightarrow l$, by the transitivity of FD implication. The existence of x under y is ensured by the existence of z: if $Y_2 \cup Z \rightarrow l$, then by the definition of FDs, z must exist under y; hence, x must be on the path from y to z, i.e., x exists. It is worth remarking that when l is not defined by a descendant of x, the rule may not be sound since $Y_2 \rightarrow l'$ may not hold for an $l' \in Y_1$; more specifically, Y_2 consists of null if x does not exist under y, while l'may not be. As an example, consider two transitive keys at a node x: $K_1 = \{(Q_1, \{@A_1\}), (Q_1, (Q_2, \{@A_2\}))\}$ and $K_2 = \{(Q_1/Q_2, \{@A_3\})\}$, with each attribute $@A_i$ populating a field l_i in **U**. Note that $(Q_1, \{@A_1\})$ is a key of the ancestor y of x that connects to x via the path Q_2 . Consider the following FDs: $f_1 = (l_1, l_2) \rightarrow l_3$, $f_2 = l_3 \rightarrow l_1$, and $f_3 = l_3 \rightarrow l_2$. Although f_1 and f_3 are indeed propagated from K_1 and K_2 , f_2 is not. This is because the existence of attribute $@A_1$ of node y in $[Q_1]$ does not guarantee the existence of attribute $@A_3$ of x in $y[\![Q_2]\!]$; therefore, l_1 can have a non-null value even when l_3 is null, violating the FD. Thus f_2 should not be included in F. However, if F contains $l_1
ightarrow l_4$ for some l_4 defined with a descendent of x, then F should also include $l_3 \rightarrow l_4$.

To keep track of the information needed to generate FDs at each x-node, we associate the following with each variable x in Rule(U):

- keys[x]: a list of sets of U fields, each set mapped from a transitive key of the x-node;
- keyAnc[x]: a set of sets of U fields, each mapped from a transitive key of an ancestor of x;
- desc[x]: the set of all descendants of the x-node;
- unique[x]: the set of all the unique descendants of the x-node;
- att[x]: the set of attributes of the x-node;
- ancestor[x]: the list of all the ancestors of x starting from the root;

Note that unique[x] is a subset of desc[x], and att[x] is a subset of unique[x] since any node in an XML tree has at most one attribute labeled with a particular name.

Using this notation, at each x-node, we expand the cover F of FDs as follows: First, for each (Q,(Q',S)) in Σ we compute K, the set of fields of \mathbf{U} defined by attributes in S. We check whether S is contained in att[x] and whether every attribute of S defines a \mathbf{U} field (by comparing the cardinalities of S and K). If it is the case then we traverse the ancestor path of x starting from the root. We find the first ancestor target of x that is keyed, and check whether S is a key for the x-node relative to target using Algorithm implication. If these conditions are met we construct a transitive key K' for x by combining S with an arbitrary transitive key for the ancestor target of the x-node, which is in keys[target]. We increment keys[x] by adding

this transitive key, and insert keys[target] in keyAnc[x]. Second, we expand F by including $Y \rightarrow l$ for each l in unique[x] (excluding Y), where Y is a set of U fields defined by K'. That is, the transitive key of the x-node determines the unique descendants of x. After the set F is computed by traversing all variables x in Rule(U), it is expanded by applying transitivity on keys in keyAnc[x], which includes a key of x's closest keyed ancestor. That is, if $K_1 \in keyAnc[x]$, we inspect each $Y \rightarrow l$ in F, checking if K_1 is a subset of Y, i.e., whether there exists Z such that $Y = K_1 \cup Z$. If this is the case and $l \in desc[x]$, then for each K_2 in keys[x] we add $(K_2 \cup Z) \rightarrow l$ to F. One can show that the sizes of keys[x] and keyAnc[x] are quadratic in the size of Σ , unique[x] is bounded by the size of Rule(U), and the set X is no larger than the size of Rule(U); thus the set F is bounded by m^4n^3 , i.e., the size (thus the cardinality) of F is at most $O(m^4n^3)$, a polynomial in the input size.

Algorithm. Based on these observations, we show Algorithm minimumCover in Fig. 6. After computing desc[x], att[x], unique[x] and initializing keys[x], and keyAnc[x]for each variable x in Rule(U) (Lines 1 to 10), the algorithm initializes these variables for the root node (Lines 11, 12), and inserts in F FDs of the form $\emptyset \rightarrow l$ for each unique field under the root (Line 13). It then invokes a recursive procedure genFDs to process the children of the root node (Line 14). Procedure genFDs expands F given an input x-node as described above, and recursively processes the children of the x-node. After F is computed, Algorithm minimumCover expands it by applying the transitivity rule (Lines 15 to 22) and invokes function minimize given in the last section to eliminate redundant FDs from F, and thus yields a minimum cover F_m (Lines 23). The correctness of the algorithm is established in [11].

Example 5.2: Given the transformation σ of Example 3.1 and the set Σ of XML keys of Example 2.1, Algorithm minimumCover returns the FDs given in Example 3.1, which are a minimum cover for all the FDs propagated from Σ via σ . Specifically, the algorithm traverses the table tree of Fig. 4 (a) top-down starting at the root. At node x_b , two FDs are generated: one is bookIsbn \rightarrow bookTitle, and the other is bookIsbn \rightarrow authContact. Here $keys[x_b] = [\{@isbn\}]$. At node y_c , FD bookIsbn, chapNum \rightarrow chapName is included in F and $keys[y_c]$ is changed to $[\{@isbn, @number\}]$, which is constructed by combining @number, a key of y_c relative to x_b , and the key in $keys[x_b]$. Similarly, at node z_s FD bookIsbn, chapNum, secNum \rightarrow secName is inserted into F. No FDs are generated at any other nodes.

The complexity of the algorithm is $O(m^8n^6)$ time, where m and n are the sizes of XML keys Σ and table

tree T_R , respectively (see [11] for details). Since Σ and Rule(U) are usually small, this algorithm is efficient in practice. The experimental results of the next section also show that it substantially outperforms Algorithm naive.

A final remark is that, although one can generalize Algorithm minimumCover to check XML key propagation instead of using Algorithm propagation, there are good reasons for not doing so. The complexity of Algorithm minimumCover is much higher than that of Algorithm propagation $(O(m^8n^6)$ vs. $O(m^2n^3)$). In short, Algorithm propagation is best used to inspect a predefined relational schema, whereas Algorithm minimumCover helps normalize a universal relation at the early stage of relational design.

6 Experimental Study

The various algorithms presented in this paper have been implemented, and a number of experiments performed. The results of these experiments show that despite their $O(m^2n^3)$ and $O(m^8n^6)$ worst-case performance, both Algorithms propagation and minimumCover work well in practice: they take merely a few seconds even given large transformation and XML keys. For computing minimum cover, Algorithm minimumCover is several orders of magnitude faster than Algorithm naive, and for checking key propagation Algorithm propagation significantly outperforms the generalization of Algorithm minimumCover. Our results also reveal that Algorithm minimumCover is more sensitive to the number of XML keys than to the size of the transformation. This is nice since in many applications the number of keys does not change frequently, whereas a relational schema may define tables with a variety of different arities (number of fields). Our results also show that Algorithm propagation has a surprisingly low sensitivity to the size of the transformation, and that its execution time grows linearly with the size of XML keys.

To perform these experiments, we synthetically generated transformations and XML keys based on the number of fields in a relation, the depth of a table-tree, and the number of XML keys. All experiments were conducted on the same 1.6GHz Pentium 4 machine with 512MB memory. The operating system is Linux RedHat v7.1 and the program was implemented in C++.

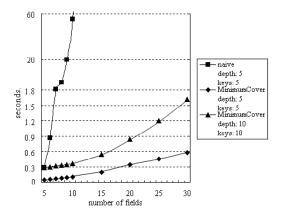
The first experiment evaluates the performance of the two algorithms for computing minimum cover (see Fig. 7(a)). These results tell us the following. First, the average complexity of Algorithm minimumCover in practice is much better than its $O(m^8n^6)$ worst-case complexity. Consider, for example, the execution time of the algorithm for depth = 10 and key = 10. When the number of fields is increased (which corresponds roughly to increasing the size of the transformation), the execution time grows in the power of two in average instead

of in the power of six. Second, the algorithm needs less than 35 seconds for 200 fields, and a little over 2 minutes even for 500 fields. Since in most applications the number of fields in a relation is much less than 500, we can say that Algorithm minimumCover performs well in practice. Third, the performance of Algorithm minimumCover is much better than Algorithm naive. For example, when the number of fields is incremented by 5, the execution time of minimumCover at most doubles, while for naive it grows almost two-hundred-fold.

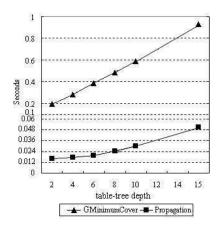
We next consider checking XML key propagation. An algorithm for doing so, Algorithm propagation, was presented in Section 4. An alternative algorithm can also be developed by means of Algorithm minimumCover as follows: Given a transformation σ , a set of keys Σ , and an FD $\phi = Y \to l$, the algorithm first invokes minimumCover (Σ,σ) to compute a minimum cover F_m of all the FDs propagated; it then checks whether or not F_m implies ϕ using relational FD implication, and whether all the fields in Y are guaranteed to have a non-null value when l is not null. It returns true iff these conditions are met. In what follows, we refer to this generalized algorithm as GminimumCover since the performance is roughly comparable to the original algorithm.

Our second experiment serves two purposes: to compare the effectiveness of these two algorithms for checking key propagation, and to study the impact of the depth of table-tree (depth) on the performance of Algorithms propagation and GminimumCover. Fig. 7(b) depicts the execution time of these algorithms for field = 15 and keys = 10 with depth varying from 2 to 15. (These parameters were chosen based on the average tree depth found in real XML data [9].) The results in Fig. 7(b) reveal the following. First, Algorithm propagation works well in practice: it takes merely 0.05 second even when the table tree is as deep as 15. Second, these algorithms are rather insensitive to the change to depth. Third, propagation is much faster then GminimumCover for checking key propagation, as expected. Although the actual execution times of the algorithms are quite different, the ratios of increase when the depth of the table-tree grows are similar. This is because in both algorithms the depth determines how many times Algorithm implication is invoked, and because the complexity of Algorithm implication is a function of the size of the XML keys, which grows when the depth of the table tree gets larger.

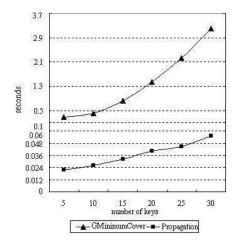
Our third experiment demonstrates how the number of XML keys (keys) influences the performance of Algorithms propagation and GminimumCover when checking key propagation. The results (Fig. 7(c)) show that increasing the number of keys has a bigger impact on Algorithm GminimumCover than on propagation,



(a) Time for computing minimum cover



(b) Effect of depth of the table tree



(c) Effect of number of keys

Figure 7. Experimental results

in which the growth of the execution time is almost linear. In fact, additional experiments tell us that for depth = 10 and keys = 50, Algorithm GminimumCover runs in under 2 minutes for 200 fields, but when increasing the number of keys to 100, its execution time is over 4 minutes for relations with 150 fields. In contrast, Algorithm propagation runs in both settings in less than 5 seconds. In addition, for 1000 fields, which is the maximum number of fields allowed by Oracle [22], the execution time of propagation is 85 seconds on average for 50 keys, and 142 seconds for 100 keys.

A closer look at Algorithm propagation reveals that the constant ratio of increase is based on the time needed for executing calls to Algorithm implication. That is, if the depth of the table-tree is fixed, the number of calls is roughly the same for the whole experiment; the increase in running time is based on the the performance of Algorithm implication, which depends on the size of the XML keys. The performance of implication also has an impact on the Algorithm GminimumCover. However, the number of keys has a bigger influence in this algorithm because for each node in the table-tree all the keys are analyzed. Also, by increasing the number of XML keys, the number of FDs in the resulting set is likely to grow, increasing the execution time for eliminating redundant FDs by calling minimize.

7 Conclusion

We have proposed a framework for refining the relational design of XML storage based on XML key propagation. For this purpose we have developed algorithms for checking whether a functional dependency is propagated from XML keys, and for finding a minimum cover for all functional dependencies propagated from XML keys, along with complexity results in connection with XML constraint propagation. Our experimental results show that these algorithms are efficient and effective in practice. These algorithms can be generalized and incorporated into relational storage techniques published in the literature (e.g. [25, 26, 22]). Our results are also useful in optimizing queries and in understanding XML to XML transformations.

Topics for future work include studying the propagation of other forms of integrity constraints, and re-investigating constraint propagation in the presence of types (e.g., XML Schema).

References

- S. Abiteboul, R. Hull, and V. Vianu. Foundations of Databases. Addison-Wesley, 1995.
- [2] N. Alon, T. Milo, F. Neven, D. Suciu, and V. Vianu. XML with data values: Typechecking revisited. In *PODS*, 2001.
- [3] M. Arenas, W. Fan, and L. Libkin. What's hard about XML Schema constraints? In DEXA, 2002.

- [4] C. Beeri and P. A. Bernstein. Computational problems related to the design of normal form relational schemas. ACM *Trans. on Database Systems*, 4(1):455–469, 1979.
- [5] P. Bohannon, J. Freire, P. Roy, and J. Simeon. From XML schema to relations: A cost-based approach to XML storage. In *ICDE*, 2002.
- [6] P. Buneman, S. Davidson, W. Fan, C. Hara, and W. Tan. Keys for XML. In WWW'10, 2001.
- [7] P. Buneman, S. Davidson, W. Fan, C. Hara, and W. Tan. Reasoning about keys for XML. In *DBPL*, 2001.
- [8] D. Chamberlin et al. XQuery 1.0: An XML Query Language. W3C Working Draft, June 2001. http://www.w3.org/TR/xquery.
- [9] B. Choi. What are real DTDs like. In WebDB, 2002.
- [10] J. Clark and S. DeRose. XML Path Language (XPath). W3C Working Draft, Nov. 1999. http://www.w3.org/TR/xpath.
- [11] S. Davidson, W. Fan, C. Hara, and J. Qin. Propagating XML constraints to relations. Technical Report MS-CIS-02-16, University of Pennsylvania, 2002.
- [12] A. Deutsch, M. Fernandez, and D. Suciu. Storing semistructured data with STORED. In SIGMOD'99, 1999.
- [13] A. Deutsch, L. Popa, and V. Tannen. Physical data independence, constraints and optimization with universal plans. In VLDB, 1999.
- [14] A. Deutsch and V. Tannen. Querying XML with mixed and redundant storage. Technical Report MS-CIS-02-01, University of Pennsylvania, 2002.
- [15] W. Fan and L. Libkin. On XML integrity constraints in the presence of DTDs. *JACM*, 49(3):368–406, 2002.
- [16] G. Gottlob. Computing covers for embedded functional dependencies. In *PODS*, 1987.
- [17] J. E. Hopcroft and J. D. Ullman. Introduction to Automata Theory, Languages and Computation. Addision Wesley, 1979.
- [18] A. Layman et al. XML-Data. W3C Note, Jan. 1998. http://www.w3.org/TR/1998/NOTE-XML-data.
- [19] D. Lee and W. W. Chu. Constraints-preseving transformation from XML document type definition to relational schema. In ER, 2000.
- [20] D. Maier. Minimum covers in relational database model. J. of ACM, 27(4):664–674, 1980.
- [21] I. Manolescu, D. Florescu, and D. Kossmann. Pushing XML queries inside relational databases. Tech. Report no. 4112, INRIA, 2001.
- [22] Oracle Corporation. Oracle9i Application Developer's Guide XML, Release 1 (9.0.1), 2001.
- [23] R. Ramakrishnan and J. Gehrke. Database Management Systems. McGraw-Hill Higher Education, 2000.
- [24] A. Schmidt, M. L. Kersten, M. Windhouwer, and F. Waas. Efficient relational storage and retrieval of XML documents. In WebDB (Informal Proceedings), pages 47–52, 2000.
- [25] J. Shanmugasundaram et al. Relational databases for querying XML documents: Limitations and opportunities. *VLDB Journal*, pages 302–314, 1999.
- [26] J. Shanmugasundaram et al. A general techniques for querying XML documents using a relational database system. SIGMOD Record, 30(3):20–26, 2001.
- [27] H. Thompson. Personal communication, 2002.
- [28] H. Thompson et al. XML Schema. W3C Working Draft, May 2001. http://www.w3.org/XML/Schema.