
Accepted Manuscript

Assessment of socio-techno-economic factors affecting the market adoption and evolution of 5G networks: evidence from the 5G-PPP Charisma project

Ioannis Neokosmidis, Theodoros Rokkas, Michael C. Parker, Geza Koczian, Stuart D. Walker, Muhammad Shuaib Siddiqui, Eduard Escalona

PII:	S0736-5853(16)30521-4
DOI:	http://dx.doi.org/10.1016/j.tele.2016.11.007
Reference:	TELE 891
To appear in:	Telematics and Informatics
Received Date:	10 October 2016
Accepted Date:	22 November 2016



Please cite this article as: Neokosmidis, I., Rokkas, T., Parker, M.C., Koczian, G., Walker, S.D., Shuaib Siddiqui, M., Escalona, E., Assessment of socio-techno-economic factors affecting the market adoption and evolution of 5G networks: evidence from the 5G-PPP Charisma project, *Telematics and Informatics* (2016), doi: http://dx.doi.org/10.1016/j.tele.2016.11.007

This is a PDF file of an unedited manuscript that has been accepted for publication. As a service to our customers we are providing this early version of the manuscript. The manuscript will undergo copyediting, typesetting, and review of the resulting proof before it is published in its final form. Please note that during the production process errors may be discovered which could affect the content, and all legal disclaimers that apply to the journal pertain.

Assessment of socio-techno-economic factors affecting the

market adoption and evolution of 5G networks: evidence

from the 5G-PPP CHARISMA project

Dr. Ioannis Neokosmidis, inCITES Consulting SARL, 130, Route d' Arlon, Strassen, Luxembourg, Tel: +352 27 44 96 68, e-mail: i.neokosmidis@incites.eu.

Dr. Theodoros Rokkas, inCITES Consulting SARL, 130, Route d' Arlon, Strassen, Luxembourg, Tel: +352 27 44 96 68, e-mail: trokkas@incites.eu.

Dr. Michael C. Barker, University of Essay, Wiyenhoe, Essay, CO4 284

Dr. Michael C. Parker, University of Essex, Wivenhoe, Essex, CO4 3SQ, UK, Tel: +44(0)1206 872413, email: mcpark@essex.ac.uk

Geza Koczian, University of Essex, Wivenhoe, Essex, CO4 3SQ, UK, email:

gkoczi@essex.ac.uk

Professor Stuart D. Walker, University of Essex, Wivenhoe, Essex, CO4 3SQ, UK,

Tel: +44 01206 872413, email: <u>stuwal@essex.ac.uk</u>

Dr. Muhammad Shuaib Siddiquí, Fundació i2CAT, Barcelona, Spain, Tel: +34 93 553

2546, email: shuaib.siddiqui@i2cat.net

Dr. Eduard Escalona, Fundació i2CAT, Barcelona, Spain, Tel: +34 93 553 2518,

email: eduard.escalona@i2cat.net

<u>Keywords</u>: 5G, VNF, SDN, Virtualized Security, Open Access, Low Latency, Fuzzy AHP, business, market adoption, prioritization

Corresponding Author: Dr. Ioannis Neokosmidis CEO inCITES Consulting SARL 130, Route d' Arlon, Strassen, Luxembourg, Tel: +352 27 44 96 68, e-mail: <u>i.neokosmidis@incites.eu</u>

Assessment of socio-techno-economic factors affecting the

market adoption and evolution of 5G networks: evidence

from the 5G-PPP CHARISMA project

<u>Dr. Ioannis Neokosmidis</u>, inCITES Consulting SARL, 130, Route d' Arlon, Strassen, Luxembourg, Tel: +352 27 44 96 68, e-mail: <u>i.neokosmidis@incites.eu</u>.

<u>Dr. Theodoros Rokkas</u>, inCITES Consulting SARL, 130, Route d' Arlon, Strassen, Luxembourg, Tel: +352 27 44 96 68, e-mail: <u>trokkas@incites.eu</u>.

Dr. Michael C. Parker, University of Essex, Wivenhoe, Essex, CO4 3SQ, UK, Tel: +44(0)1206 872413, email: mcpark@essex.ac.uk

Geza Koczian, University of Essex, Wivenhoe, Essex, CO4 3SQ, UK, email: gkoczi@essex.ac.uk

Professor Stuart D. Walker, University of Essex, Wivenhoe, Essex, CO4 3SQ, UK, Tel: +44 01206 872413, email: <u>stuwal@essex.ac.uk</u>

<u>Dr. Muhammad Shuaib Siddiqui</u>, Fundació i2CAT, Barcelona, Spain, Tel: +34 93 553 2546, email: <u>shuaib.siddiqui@i2cat.net</u>

<u>Dr. Eduard Escalona</u>, Fundació i2CAT, Barcelona, Spain, Tel: +34 93 553 2518, email: <u>eduard.escalona@i2cat.net</u>

<u>Keywords</u>: 5G, VNF, SDN, Virtualized Security, Open Access, Low Latency, Fuzzy AHP, business, market adoption, prioritization

Corresponding Author:

Dr. Ioannis Neokosmidis

CEO

inCITES Consulting SARL

130, Route d' Arlon, Strassen, Luxembourg,

Tel: +352 27 44 96 68, e-mail: i.neokosmidis@incites.eu

Abstract

5G networks are rapidly becoming the means to accommodate the complex demands of vertical sectors. The European project CHARISMA is aiming to develop a hierarchical, distributed-intelligence 5G architecture, offering low latency, security, and open access as features intrinsic to its design. Finding its place in such a complex landscape consisting of heterogeneous technologies and devices, requires the designers of the CHARISMA and other similar 5G architectures, as well as other related market actors to take into account the multiple technical, economic and social aspects that will affect the deployment and the rate of adoption of 5G networks by the general public. In this paper, a roadmapping activity identifying the key technological and socio-economic issues is performed, so as to help ensure a smooth transition from the legacy to future 5G networks. Based on the fuzzy Analytical Hierarchy Process (AHP) method, a survey of pairwise comparisons has been conducted within the CHARISMA project by 5G technology and deployment experts, with several critical aspects identified and prioritized. The conclusions drawn are expected to be a valuable tool for decision and policy makers as well as for stakeholders.

Keywords — 5G, VNF, SDN, Virtualized Security, Open Access, Low Latency, Fuzzy AHP, business, market adoption, prioritization

1. Introduction

We are currently witnessing a tremendous increase in the use of mobile devices. In the near future, mobile devices are also expected to be connected to a wide range of other devices such as sensors. The number of connected devices is estimated by several industry analysts to rise from 20 billion to 100 billion by 2020¹. In addition, ever more bandwidth hungry applications and services are constantly being developed. Although these applications can be supported by current mobile broadband networks, future applications will impose additional stricter requirements that cannot be supported by the current networks. Furthermore, optical wired networks that could be used in order to accommodate the above requirements are characterized by their high deployment costs. Thus, 5G networking seems to be the only means in order to support both high performance and device heterogeneity [1].

5G is a continuously evolving and very broad concept [2] covering many different aspects. On the one hand, there are the quantifiable technical aspects such as: the expected end-user high bandwidths (e.g. 1-10 Gb/s to end-users), low latency (1-millisecond access times), and the ability to network a very high number of devices in a small geographic location. On the other hand, the more functional features of 5G such as fixed-mobile convergence, device-to-device (D2D) communications, ad-hoc meshing, and Open Access are also justifying the high global interest in 5G research currently occurring. Indeed, each of these various 5G features mentioned here are very large subjects in their own right; with many directions of research into each of these new technologies, new functionalities, and new means to improve efficiencies (e.g. energy efficiency, use of scarce network resources, improved CapEx, OpEx, and Total Cost of Ownership (TCO) profiles).

Changes at the network edge are a specific characteristic of the new 5G architectures, particularly as they absorb the recent advances in cloud computing, software defined networking (SDN) [3] and network functions virtualisation (NFV) [4]. Softwarization

¹ http://www.businessinsider.com/75-billion-devices-will-be-connected-to-the-internet-by-2020-2013-10; https://www.abiresearch.com/market-research/product/1016390-over-30-billion-wirelessconnected-devices/; 'Forecast: The Internet of Things, Worldwide 2013', Gartner, 2013; 'The State of Broadband 2012: Achieving digital inclusion for all', Broadband commission, 2012; 'The Internet of Things: How the next evolution of the Internet is changing everything', Cisco Systems, 2011; 'Towards 50 Billion Connected Devices', Ericsson Research, 2010; http://www.itpro.co.uk/626209/webconnected-devices-to-reach-22-billion-by-2020

and virtualization of networks, as well as the use of general purpose computers instead of specialized devices, enable the automation of network service provisioning and management, and facilitate the introduction of new network functions into the value chain leading to significant cost reductions, increased flexibility and more efficient use of resources.

5G network infrastructures are also anticipated to a critical asset that will support observed societal transformation, leading to the fourth industrial revolution [5]. It will also impact multiple sectors and enable vertical sectors (Factories of The Future, Automotive, Health, Energy and Media & Entertainment) to enter the value chain and generate revenues. It is expected that 5G networking will offer various social impacts, such as better rural/urban integration, decentralisation of work, reduced physical mobility needs, reduced CO₂ emissions, increased security, better and more complete entertainment, better social inclusion, increased wellbeing, enhanced medical support, fewer accidents and enhanced life experience for older people [6]. Apart from the social impact, 5G is also expected to significantly contribute towards the EU and Global economy by increasing countries' GDPs and creating hundreds of thousands of new jobs².

All these many facets contribute into creating a very complex landscape with many possibilities for successful innovation and new business opportunities. However, navigating such a futuristic landscape, with so many unknowns and as yet untried and untested technologies, concepts and services, becomes a very risky business venture. In order to mitigate some of the business risks involved in investing in 5G technologies, a better understanding of the many issues surrounding the 5G business context is vital.

The objective of CHARISMA, a Research and Innovation project financed within the 5G Public-Private Partnership (5G-PPP) initiative by the European Commission (Horizon 2020 program), is the development of an open access, converged 5G network, via virtualized slicing of network resources to different service providers (SPs), with network intelligence distributed out towards end-users over a hierarchical architecture. Such an approach offers a means to achieve important 5G key

² 5G Infrastructure Public Private Partnership (PPP): The next generation of communication networks will be Made in EU, European Commission, Digital agenda for Europe, February 2014.

performance indicators (KPIs) related to low latency, high and scalable bandwidths, energy efficiency and virtualised security (v-security). CHARISMA's ambitious approach for low latency and enhanced security builds upon present and future high-capacity developments that are currently being mooted for 5G deployment, such as 60 GHz/E-band, CPRI-over-Ethernet, cloud-RAN, distributed intelligence across the back-, front-and perimetric-haul, ad-hoc mobile interconnectivity, content delivery networking (CDN), mobile device distributed caching (MDC), and improved energy efficiency.

This paper aims to assess and prioritize several crucial technological and socioeconomic issues that are expected to influence the deployment and market adoption of the CHARISMA solution in particular and 5G networks in general. This evaluation is carried out through a number of surveys conducted using elements of the Fuzzy Analytical Hierarchy Process (Fuzzy AHP) framework, and more specifically pairwise comparisons. This paper is mainly addressed to a technical audience, but it also aims to motivate the interest of a general audience in the CHARISMA solution and future 5G networks in general. The obtained results will be a valuable tool for policy and decision makers, in order to accelerate the successful deployment of 5G networks and increase their market adoption.

The rest of the paper is organized as follows: In Section 2, the fuzzy AHP methodology is presented. The survey design, along with the derived hierarchy and the defined criteria and sub-criteria are described in section 3. Section 4 presents the results obtained by the surveys providing a discussion on their impact for 5G networks deployment. Global priorities and policy implications are given in Section 5. Some concluding remarks, limitations and future works are provided in Section 6.

2. Fuzzy AHP method for prioritizing critical factor for 5G adoption

The Analytic Hierarchy Process (AHP) was proposed and developed by Thomas Saaty [7] in the early 1970s mainly for military purposes. AHP can be considered to be a multi-criteria decision making methodology, with AHP extensively used over the years to cover various application areas such as education [8], engineering [9],

industry [10], manufacturing [11] and resource allocation [12]. Recently, AHP has also been widely used for selecting and ranking alternatives in the field of Information and Communication Technologies (ICT) [13-16].

Analytic Hierarchy Process is a structured technique for dealing with complex decisions based upon a rational and comprehensive framework for decomposing an unstructured complex problem into a multi-level hierarchy of interrelated criteria, sub-criteria and decision alternatives. By incorporating judgments on qualitative and quantitative criteria, AHP manages to quantify decision makers' preferences. The relative priorities of the criteria, sub-criteria and alternatives are finally reached by a mathematical combination of all these various judgments.

In the first step, the problem to be investigated is framed (i.e. its formation articulated) while the criteria and sub-criteria contributing to achieving the problem objective are determined through interviews and/or group discussions with experts. The multi-level hierarchy is then constructed, consisting of three levels. In the first level, the objective under investigation is shown, which in the context of the work being described in this paper, consists of the factors affecting the adoption and evolution of the CHARISMA architecture and 5G networking in general. In the next level, the criteria, C_{rk} with k=1,2,...,N and N the total number of criteria affecting the objective are determined. The criteria should be general enough to incorporate several features resulting in a rough description of the objective. In the next level, the criteria are further analyzed into their sub-criteria SCr_{jk} , where $j=1,2,...,M_k$, and M_k is the number of sub-criteria under criterion k. Sub-criteria represent a specific feature characterizing a criterion. Identification of the criteria and their sub-criteria is accomplished based on the focus of their preferential independence.

Once the hierarchical structure has been constructed and the criteria and sub-criteria determined, appropriate questionnaires are conducted and distributed to experts (step 2) for them to fill in. This procedure is based upon pairwise judgments of the experts from the second to the lowest level of the hierarchy. At each level, the criteria (sub-criteria) are compared pair-wisely according to their degree of influence and based upon the specified criteria at the higher level. The described comparisons are performed using the standardized nine levels scale shown in Table 1.

Intensity of importance	Definition	Explanation
1	Equal importance	The two criteria contribute equally
3	Moderate importance	Experience and judgment favour one of the criteria
5	Strong importance	A criterion is strongly favoured
7	Very strong importance	A criterion is very strong dominant
9	Extreme importance	A criterion is favoured by at least an order of magnitude
2, 4, 6, 8	Intermediate values	Used to compromise between two of the above numbers

Table 1: The Saaty Rating Scale

However, AHP can be highly subjective and inaccurate, mainly due to its inability to adequately handle the inherent uncertainty and imprecision associated with the mapping of a decision-maker's perception to exact numbers. In this case, the Fuzzy Analytic Hierarchy Process (FAHP), an extension/improvement of the AHP methodology has been proposed [17-19] as a means to address this uncertainty. Fuzzy numbers are used in order to model the relative importance of criteria and sub-criteria. Let \tilde{A} represent a fuzzified reciprocal NxN-judgment matrix containing all pairwise comparisons between elements *i* and *j* for all $i, j \in (1, 2, ..., N)$.

$$\widetilde{A} = \begin{bmatrix} (1,1,1) & \widetilde{a}_{12} & \cdots & \widetilde{a}_{1N} \\ \\ \widetilde{a}_{21} & (1,1,1) & \cdots & \widetilde{a}_{2N} \\ \\ \vdots & \vdots & \ddots & \vdots \\ \\ \widetilde{a}_{N1} & \widetilde{a}_{N2} & \cdots & (1,1,1) \end{bmatrix}$$
(1)

where $\tilde{a}_{ji} = \tilde{a}_{ji}^{-1}$ and all \tilde{a}_{ij} are fuzzy numbers. The use of fuzzy numbers as answers (vague comparisons), although increasing the processing complexity, provides for more accurate and meaningful results. A fuzzy weight for each criterion and subcriterion is evaluated, while crisp weights can also be obtained through the defuzzification process.

Fuzzy numbers are a part of the fuzzy sets theory, introduced by Zadeh [20] as a modeling tool for complex systems under uncertainty. In fuzzy sets, grades of membership in [0, 1] are assigned to objects through a membership function $\mu_A(x)$. As shown in Figure 1, in the special case of triangular fuzzy numbers, the membership is defined by three real numbers, (l, m, u), where l is the lower limit, m the most promising and u the upper limit value. In the limit, l = m = u, fuzzy numbers become crisp numbers. Eq. (2) describes the membership function of triangular fuzzy numbers.

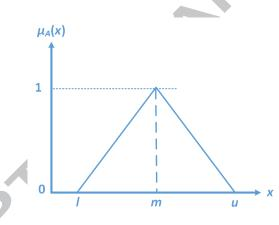


Figure 1: Triangular fuzzy numbers membership function.

$$\mu_{A}(x) = \begin{pmatrix} \frac{x-l}{m-l}, & x \in [l,m] \\ \frac{u-x}{u-m}, & x \in [m,u] \\ 0, & otherwise \end{cases}$$
(2)

Assuming that $M_1=(l_1, m_1, u_1)$ and $M_2=(l_2, m_2, u_2)$ are triangular fuzzy numbers, the operations on them can be:

Addition:
$$M_1 \oplus M_2 = (l_1 + l_2, m_1 + m_2, u_1 + u_2)$$
 (3)

Multiplication:
$$M_1 \otimes M_2 = (l_1 \cdot l_2, m_1 \cdot m_2, u_1 \cdot u_2)$$
 (4)

Inverse:
$$M_1^{-1} = (l_1, m_1, u_1)^{-1} = \left(\frac{1}{u_1}, \frac{1}{m_1}, \frac{1}{l_1}\right)$$
 (5)

In order to evaluate the final weights of the decision elements (criteria and subcriteria) the popular Fuzzy Extent Analysis, proposed by Chang [17] is used. The first step towards weights evaluation is to calculate the value of the fuzzy synthetic extent with respect to the i^{th} object using the fuzzy arithmetic operations of eqs. 3-5:

$$\widetilde{S}_{i} = \sum_{j=1}^{N} \widetilde{a}_{ij} \otimes \left[\sum_{i=1}^{N} \sum_{j=1}^{N} \widetilde{a}_{ij} \right]^{-1}$$
(6)

According to Chang's method, the possibility of $\tilde{S}_1 \ge \tilde{S}_2$ can be expressed as:

$$V(\tilde{S}_{1} \geq \tilde{S}_{2}) = \begin{cases} 1, & m_{1} \geq m_{2} \\ 0, & l_{2} \geq u_{1} \\ \frac{l_{2} - u_{1}}{(m_{1} - u_{1}) - (m_{2} - l_{2})}, & otherwise \end{cases}$$
(7)

To compare \tilde{S}_1 and \tilde{S}_2 , it is necessary to evaluate both values of $V(\tilde{S}_1 \ge \tilde{S}_2)$ and $V(\tilde{S}_2 \ge \tilde{S}_1)$. The possibility for a convex fuzzy number to be greater than *k* convex fuzzy numbers S_i , (i=1, 2, ..., k) is defined by:

$$V(\tilde{S} \ge \tilde{S}_1, \tilde{S}_2, ..., \tilde{S}_k) = V[(\tilde{S} \ge \tilde{S}_1) and (\tilde{S} \ge \tilde{S}_2) and ...and (\tilde{S} \ge \tilde{S}_k)]$$

= min $V(\tilde{S} \ge \tilde{S}_i), i = 1, 2, ..., k$ (8)

Through normalization, one can calculate the non-fuzzy (crisp) weight vector W, given by:

$$W = \left(\min V\left(\widetilde{S}_1 \ge \widetilde{S}_k\right), \min V\left(\widetilde{S}_2 \ge \widetilde{S}_k\right), \dots, \min V\left(\widetilde{S}_N \ge \widetilde{S}_k\right)\right)^T$$
(9)

Another approach that can be implemented in order to estimate the final weights is the use of the geometric means method of Buckley [21, 22], where:

$$\widetilde{r}_{i} = \left(\prod_{j=1}^{N} \widetilde{a}_{ij}\right)^{1/N}$$
(10)

and

$$\widetilde{w}_i = \widetilde{r}_i \otimes \left(\sum_{i=1}^N \widetilde{r}_i\right)^{-1}, i = 1, 2, ..., N$$

Finally, a simple centroid method can also be used to defuzzify the fuzzy weights \tilde{w}_i :

$$w_i = l_i + \frac{(m_i - l_i) + (u_i - l_i)}{3} = \frac{l_i + m_i + u_i}{3}, \ i = 1, 2, \dots, N$$
(12)

Consistency of pairwise comparison matrices

In order to assess a certain quality level for the decisions of an expert (i.e. for quality control of the data being gathered) the consistency of the data from each expert should also be investigated during the analysis. It should be noted that the rank of the matrix A (or A_k) equals to 1 and $\lambda_{max}=N$ (or M_k) if the pairwise comparisons are completely consistent. In this case, weights can be estimated by normalizing any of the columns or rows of A (A_k). A consistency index (CI) was introduced by Saaty in 1977:

$$CI = \frac{\lambda_{\max} - N}{N - 1} \tag{13}$$

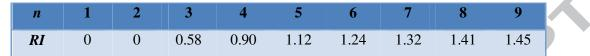
where λ_{max} is the largest (maximum) eigenvalue and N is the number of criteria. The final consistency ratio (*CR*), showing how consistent the judgments have been relative to large samples of purely random judgments, is given by:

$$CR = \frac{CI}{RI} \tag{14}$$

where RI is the random index, calculated as the average CI across a large number of randomly filled matrices using the scale described earlier in this section. The random indices for several values of N were calculated by Saaty [23] and are given in Table 2. The consistency ratio should be less than 0.1. A CR larger than the tolerable level of

0.1 demonstrates the need to exclude the pairwise comparison matrix of this expert respondent from further analysis, so as not to affect the overall accuracy of the results.

Table 2: RI values for different values of n



In the case of fuzzy pairwise comparison matrices, there are authors in the literature who do not verify their consistency at all [24-26]. Buckley [21] proposed that $\tilde{A} = [\tilde{a}_{ii}]$ is consistent if and only if:

$$\widetilde{a}_{ij} \otimes \widetilde{a}_{jk} \approx \widetilde{a}_{ik} \tag{15}$$

where \otimes is the fuzzy multiplication symbol. In order to reduce the complexity and without loss of generality, authors usually verify the consistency only for crisp matrices whose elements are the middle significant values of the triangular fuzzy numbers from the corresponding fuzzy pairwise comparison matrix [27-29]. This approach will also be used in this work in order to assess the consistency of the pairwise comparison matrices. In a similar manner [30], the consistency ratio CR is calculated for the crisp matrix $N_{\tilde{A}} = \{n_{ij}\}_{i,j}^p$ where:

$$a_{ij} = \frac{a_{ijl} + 4a_{ijm} + a_{iju}}{6}, \ i, j = 1, \dots, p$$
(16)

3. Survey Design, Data Collection and Analysis

In this section, we describe the expert survey carried out within the CHARISMA project as part of our effort to determine the relative importance of the various criteria associated with 5G networks deployment and adoption. Although the survey was conducted among CHARISMA experts and other experts are planned to be included in the next phase, the future results are not expected to be very deviant. Figure 2 illustrates the derived multi-level hierarchy while along with Table 3 summarize the identified criteria and sub-criteria.

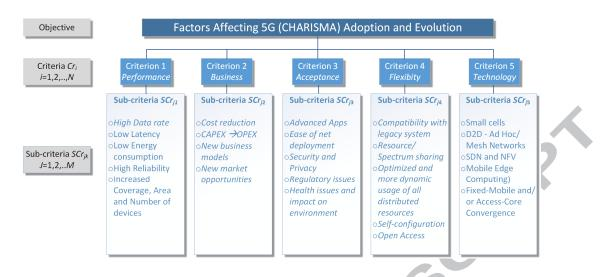


Figure 2: Multi-level hierarchy of interrelated criteria and sub-criteria

The hierarchy, criteria and sub-criteria were initially drafted by INCITES CONSULTING and were further refined according to feedback from the rest of the CHARISMA partners leading to the design of the final survey. A brief description of criteria and their sub-criteria is shown in Table 3.

Invitations were sent to all partners within the CHARISMA project in order to have a well balanced mix of experts between industry, research institutes and academia from various European countries (France, Germany, Greece, Israel, Luxembourg, Portugal, Slovenia, Spain and United Kingdom). The main expertise of the people who responded lies primarily in the field of telecommunication technologies. From the twenty two experts who initially participated in the survey, six questionnaires were discarded as inconsistent, since their associated Consistency Ratio (CR) was >0.1. The questionnaires were conducted and completed during a period of 1 month (15 March 2016 – 15 April 2016) with the final set of sixteen experts. This can be assumed a sufficient size for the purpose of a Fuzzy AHP analysis since as shown in [30-32], the changes in the probability of rank reversal when an additional expert is added in the group are below 1% at M=15 (where M is the number of experts).

The pairwise comparisons were conducted by a web-based survey/roadmapping platform incorporating all elements of the Fuzzy AHP framework, where experts accessed the platform and filled out the questionnaires. In detail, experts were asked to determine the (sub-)criterion of his/her preference (for every pair of (sub-)criteria) and provide the upper and lower limit of their relative importance using any number

between 1 and 9. The web-platform was implemented using Lime Survey (<u>https://www.limesurvey.org/</u>), an open source tool for web surveys and hosted by INCITES.

The data supplied by the users was saved in a database. Since Lime Survey doesn't have inbuilt modules for implementing a fuzzy logic AHP, the necessary calculations were performed using Matlab, leading to an estimation of the weights signifying the importance of criteria and sub-criteria according to Eqs. 6–9.

At the end of the survey two more questions were posed about the gender and the sector (academia-research institute, SME or industry) of the participants. Figure 3 illustrates the statistics of the participants.

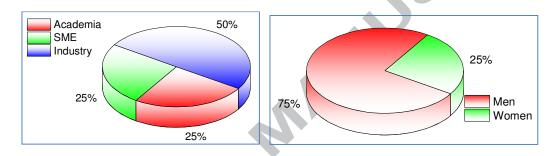


Figure 3: Statistics of the participants

4. Results and Discussion

In this section, we present and discuss the results of the survey concerning the evaluation of the importance of the criteria and sub-criteria that are expected to affect the deployment of 5G networks. Using the methodology described above, one can easily estimate both fuzzy and crisp weights prioritizing the criteria and sub-criteria. The derived results are shown below in Table 3.

Criteria (C _i) / Sub-criteria (SC _{ij})	Description	Fuzzy Weight	Crisp Weight
C ₁ : Performance	It refers to measures of service quality	(0.256, 0.362, 0.513)	0.3622
SC11:High data rate	Maximum achieved rate	(0.148, 0.206, 0.284)	0.206
SC ₁₂ : Low latency	Round trip delay time	(0.278, 0.368, 0.492)	0.368
SC ₁₃ : Low energy consumption	Do 5G networks reduce the energy that the involved equipment consumes?	(0.081, 0.114, 0.157)	0.114
SC ₁₄ : High reliability	Proper operation under stated conditions for a specified time.	(0.156, 0.215, 0.295)	0.215
SC ₁₅ : Increased coverage	Area that can be covered by 5G systems	(0.071, 0.098, 0.134)	0.098
C ₂ : Business	Market related issues	(0.136, 0.201, 0.292)	0.2012
SC ₂₁ : Cost reduction	This cost include installation and maintenance, equipment and SW cost	(0.181, 0.239, 0.317)	0.239
SC ₂₂ : CAPEX transforming to OPEX	Move competition from HW to SW, lowering the threshold for players to enter the market	(0.151, 0.203, 0.272)	0.203
SC ₂₃ : New business models	New players will enter the market, traditional roles will be changed. Advance applications/services will emerge changing the revenue streams	(0.161, 0.215, 0.285)	0.215
SC ₂₄ : New market opportunities	New players and roles will emerge	(0.259, 0.343, 0.456)	0.343
C ₃ : Acceptance	It incorporates many user-related concerns (health, privacy, etc).	(0.129, 0.181, 0.255)	0.181
SC ₃₁ : Advanced applications	Applications with high requirements that cannot be provided by legacy systems	(0.141, 0.198, 0.277)	0.1981

Table 3: Fuzzy and Crisp Weights of Criteria and Sub-criteria

: Technology	Techniques and methods that will be used in 5G networks	(0.064, 0.09, 0.127)	0.089
SC ₄₅ : Open access	Enable actors to collaborate in new ways	(0.167, 0.238, 0.339)	0.238
SC ₄₄ : Self-configuration	Distributed system architectures that will allow self-healing and self-optimization features	(0.106, 0.147, 0.206)	0.147
SC ₄₃ : Optimized and more dynamic usage of all distributed resources	Optimization of resource allocation and usage, use of all the underlying infrastructure resources	(0.204, 0.286, 0.404)	0.286
SC ₄₂ : Resource/spectrum sharing	Intra-system spectrum use, geographical reuse, use of higher frequency bands, co-existence with new and legacy systems	(0.139, 0.199, 0.283)	0.199
SC ₄₁ : Compatibility with legacy systems	Will 5G networks be compatible with existing networks and systems?	(0.09, 0.13, 0.185)	0.13
C4: Flexibility	It refers to the overall usability of the system	(0.119, 0.166, 0.234)	0.166
impact on environment	surrounding etc.	(0.074, 0.100, 0.13)	0.1001
SC ₃₅ : Health issues and	Impact of radio waves on health, visual impact on	(0.074, 0.106, 0.15)	0.1061
SC ₃₄ : Regulatory issues	Several issues should be addressed. Develop a 5G spectrum band plan, net neutrality, promote competition and investments	(0.098, 0.135, 0.188)	0.1351
SC ₃₃ : Security and privacy	Confidentiality of personal data, trustworthiness of information flows, authentication, etc.	(0.25, 0.344, 0.477)	0.3441
SC ₃₂ : Ease of deployment	Simplification of how networks are designed, built, deployed, operated and managed	(0.155, 0.217, 0.302)	0.2166

SC ₅₁ : Small cells	They will allow the densification of the network	(0.077, 0.112, 0.164)	0.112
SC52: D2D – ad hoc/mesh networks	Direct communication between devices and nodes	(0.114, 0.168, 0.248)	0.168
SC53: Software defined networking (SDN) and NFV	Decouple software and hardware planes and use of general purpose devices	(0.235, 0.344, 0.505)	0.344
SC54: Mobile edge computing (MEC)	Executing network functions closer to the edge	(0.119, 0.175, 0.257)	0.175
SC55: Fixed-mobile and/or access-core convergence	Convergence of fixed mobile networks and integration of access and core networks into a common network	(0.136, 0.2, 0.294)	0.200

4.1. Weighting of Criteria

The results concerning the weights of the criteria that are expected to affect 5G network deployment are shown in Table 3 and illustrated in Figure 4. It is interesting to note, that according to the opinion of the experts, the criterion that is the most important one to take into account as its weight reaches 0.36 (or 36%) is that of Performance. This is also a confirmation of the fact that previous technologies have presently reached the limits of their performance. Thus, experts are now waiting for new technological innovations in order to support the anticipated advanced services and applications with their increased requirements.

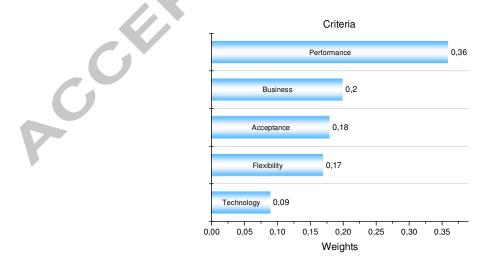


Figure 4: Relative weights of 5G network criteria

The Business criterion has the second largest weight, emphasizing the need for a credible business plan exploiting the new market opportunities and a clear route to positive cash flow following the necessary 5G capital investment, e.g. reducing the cost (especially the CAPEX) will greatly affect the business perspectives of 5G networking. A portion of the deployment cost reduction is also expected to pass to retail prices too. This is expected to further enhance the penetration of 5G technologies, since people are nowadays used to paying a reasonable amount of money for telecom services. Business criteria are very important in any decision making process for telecom products. Simply adding new advanced services does not by itself guarantee a market potential since they must come at the right price and the right time. On the other hand, in recent years, the telecoms market seems to have been stagnating, and therefore needs to be rejuvenated and refreshed. In this context, 5G networking is expected to be important in lowering the barriers to entry and helping new players to enter the market.

Acceptance and Flexibility criteria have almost the same weights and are also almost comparable in weight to the business criterion, thus revealing the need to fulfill a number of diverse and possibly conflicting criteria during 5G networks deployment. Acceptance is somehow expected to be among the top criteria since it is related to issues such as security, privacy and health that are of high importance especially for the public. This is a clear indication that the public needs to be made aware of the benefits of 5G networking. One approach for stimulating the public's interest could be to promote benefits of 5G, i.e., its high data rate, low latency and security (especially under the CHARISMA virtualized solution) etc. On the other hand, Flexibility is something that will influence 5G networks deployment, since it deals with several technical issues such as compatibility and self-configuration as well as other factors (e.g. open access, resource and spectrum sharing) that may become obligatory through appropriate regulation.

The Technology related criterion receives the lowest weight, probably because 5G networks is not entirely about introduction of "new" technologies or the enhancement of the existing ones as such, but instead can be assumed to represent the collection and combination of a heterogeneous set of networking technologies with several improvements.

It is also interesting to investigate the ranking of criteria using the fuzzy weights (Figure 5). If we had to make a single definite choice between the relevant criteria, Performance should be certainly chosen. However, decision making does not always imply a choice between alternatives; but also references the probabilities, possibilities or considerations concerning opportunities vs. risks. The fuzzy numbers can then be taken to guarantee the minimum and maximum values. An α -cuts can also be taken into account in order to define narrower lower and upper limits of the relevant weightings based on risk considerations. Figure 10 suggests that there is a large degree of overlapping between the Business, Acceptance and Flexibility priorities, indicating that the ranking of these criteria may possibly change (a situation referred to as rank reversal). However, in order to calculate the probability of rank reversal, one should resort to either Monte Carlo simulations or closed-form approximations [32]. Also note that the performance criterion is more prone to uncertainty-induced perturbations since its shape (i.e. width) is wider than the rest; the Technology criterion also has the narrowest width, additionally indicating confidence amongst the experts that it really is the least important consideration in the deployment of 5G networking.

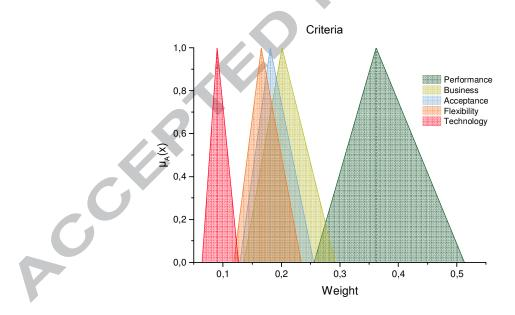


Figure 5: Fuzzy evaluation of Criteria

4.2. Weighting of Sub-criteria under each criterion

It is also interesting to examine the weights of the sub-criteria under each criterion. Regarding Performance, as shown in Table 3 and depicted in Figure 6, the experts

seem more concerned about low latency in view of the many new advanced applications and services where latency requirements are very tight and crucial. For example, verticals such as e-health and automotive are expecting low latency in order to support their particular use cases.

High data rates and high reliability are the second most important issues, accumulating a weight of 0.21 and 0.22 respectively. A high data rate is also a key issue for 5G networking in both the front-haul and the back-haul, as well as in the access part of the network. 5G has promised end-user data rates up to 10 Gb/s which is currently a challenge necessitating the combination of several technologies. Taking into account the expected increase of traffic, one should look for schemes to further enhance network capacity. Optical communications, both wired [33] (along with advanced multiple access schemes, e.g. OFDM [34]) and wireless, FSO [35] and VLC [36], as well as other solutions such as small cells [37]) can be used to improve data rates and help traffic off-loading and thus should be explored in future systems. High reliability, of almost equivalent importance with a high data rate, is also a key requirement for 5G networking especially due to the heterogeneous nature of 5G networks.

It is interesting enough that low energy consumption can be found in the second-tolast position. This is something unexpected since 5G is considered as a mobile technology mainly dealing with content, and thus power consumption especially of end users devices will be of high importance. The increased coverage sub-criterion has the lowest weight (0.1). It seems that this sub-criterion is not significant among the experts, maybe due to the compromise between coverage and available bandwidth.

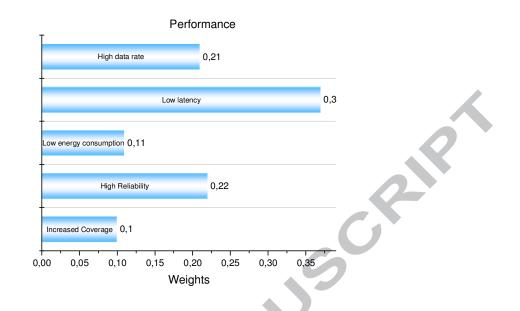


Figure 6: Relative weights of Performance Sub-criteria

Figure 7 suggests that there is an overlapping between high data rate and high reliability, as well as between low energy consumption and increased coverage, indicating that the ranking of these sub-criteria may possibly change. Also note that the low latencysub-criterion is more prone to uncertainty-induced perturbations since its shape is wider than the rest, although it only overlaps slightly with high data rate and reliability triangles.

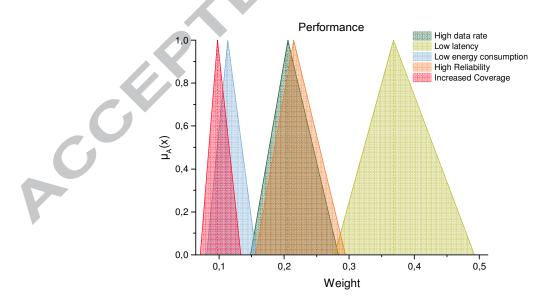


Figure 7: Fuzzy evaluation of Performance Sub-criteria

Table 3 and Figure 8 show that with the exception of new market opportunities, all other sub-criteria have comparable weights. This suggests that 5G networks should be designed in order to fulfill a number of diverse sub-criteria related to the market. In detail, the weight for new market opportunities is 0.34 indicating its increased importance and revealing market expectations. 5G will significantly contribute to the expansion of existing, as well as the creation of new, market opportunities, leading to increased profitability by mainly adopting NFV technology. 5G will lower the barriers to entry for new players, such as developers of innovative cutting-edge functions as well as for new actors, e.g. facility managers that provide "Small Cells as a Service".

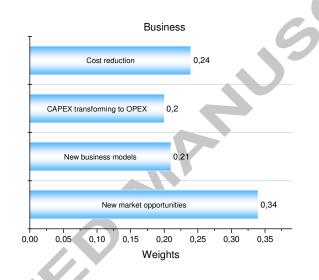


Figure 8: Relative weights of Business Sub-criteria

According to the experts' opinions, cost reduction is in the second place (weight: 0.24). This is not surprising as the cost of deployment is very important since it will influence services prices leading to increased or decreased penetration. This also seems consistent with the high combined weight of the CAPEX transforming to OPEX discussed below.

The next sub-criterion is new business model. The whole telecom ecosystem itself has evolved considerably in recent years, illustrating that business relationships are no longer bilateral [5]. A factor that significantly boosts this trend is that of virtualization, enabling some vertical industries and Over the Top (OTT) players to operate in a Network-as-a-Service (NaaS) mode and offering services on top of telco infrastructure. In addition, 5G will enable new ways for charging and pricing, something that seems necessary in the new ecosystem. The softwarization of the

network along with the "as a service" concept is fostering the transition from oldtraditional to new pricing and charging schemes that will take into account several issues, e.g. throughput, data volume, latency, device movement, processing, storage, functions or event based charging in real time.

Last but not least, since its weight is comparable to those of cost reduction and new business models, is that of CAPEX transforming to OPEX. This is one of the main characteristics stemming from the use of NFV; that is the softwarisation of networks. Several networking functions, which traditionally required specialized network components are now being implemented as software modules in virtual machines. This is accompanied by a significant reduction in CAPEX, a portion of which is transformed to OPEX needed for the development and maintenance of such modules.

Figure 9 suggests that there is an overlapping between the cost reduction, CAPEX transforming to OPEX and new business models sub-criteria indicating that the ranking of these sub-criteria may possibly change. Contrary to the previous cases, the overlapping between the first sub-criteria (new market opportunities) and the rest is not negligible, leading to increased probability of rank reversal. Also note that the new market opportunities sub-criterion is more prone to uncertainty-induced perturbations since its shape is wider than the rest.

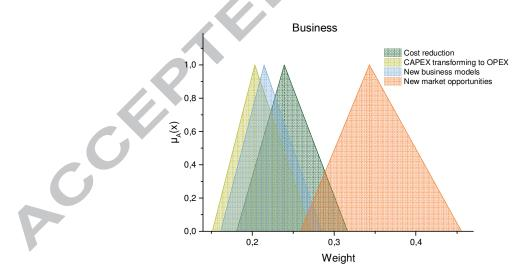


Figure 9: Fuzzy evaluation of Business Sub-criteria

Regarding the sub-criteria of the Acceptance criterion, it is clear that security and privacy issues are the most important. This is to be expected for mainly two reasons:

On the one hand, the softwarization of networks alongside the use of NFV/SDN technologies make end-to-end security more challenging; On the other hand, the 5G environment is characterized by multi-tenancy, heterogeneity and resource sharing, also leading to security and privacy concerns. This is further enhanced by edge caching functionalities giving the ability to collect and process high volumes of data, as well as by the transformation of end users from pure consumers to mixed content consumers and producers.

Experts seem to have also highly prioritized advanced applications (weight: 0.2) and ease of deployment (weight: 0.22). Innovations in the space of service- and network-level function development in combination with advanced application development are expected, fully capitalizing the increased performance in terms of low latency and high data rates, as well as the flexibility that will be afforded by 5G networks. This is further enhanced by the use of NFV technologies. On the other hand, ease of deployment is a factor that will influence 5G adoption and speed up its evolution. The ease of deployment heavily depends on the ability of 5G systems to allow the reuse, or upgrading, of existing network infrastructures. In addition, features, like plug and play, self-configuration, optimization and healing will play an important role in the deployment and management of 5G networks.

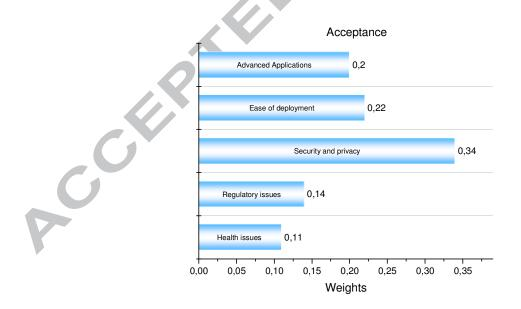


Figure 10: Relative weights of Acceptance Sub-criteria

Surprisingly enough, regulatory issues, as well as health issues and impact on environment are deemed of secondary importance compared to other issues. Health and environmental issues are always an important aspect to consider along with the measures that should be taken in order to address growing possible public concern. The low weight of health issues and impact on environment can possibly be attributed to the fact that mobile technologies are not new, and as such their impact on both health and environment have already been frequently investigated. Moreover, certain standards addressing the health concerns have been established, such as the IEEE C95.1-2005 [38] which provides recommendations to protect against the possible harmful effects of humans being exposed to electromagnetic fields in the frequency range from 3 kHz to 300 GHz. On the other hand, the low priority of regulatory issues is somehow unexpected and cannot be easily explained. In the new era of 5G where heterogeneous networks will be combined, while resource sharing and open access will enable service provision on top of third party infrastructure, regulation is expected to play a central role. However, previous experience has shown that regulatory decisions are not always desirable from the market players' side and usually lead to market disruption. Thus regulatory issues should be of increased importance regarding the deployment of 5G networks.

Figure 11 suggests that there is an overlapping between advanced applications and ease of deployment, as well as between the regulatory issues and health/environmental impact sub-criteria, indicating that the ranking of these sub-criteria may possibly change. The overlapping between the security and privacy sub-criterion and the rest is not negligible, also potentially leading to the increased probability of rank reversal. Also note that the security and privacy sub-criterion is more prone to uncertainty-induced perturbations since its shape is wider than the rest.

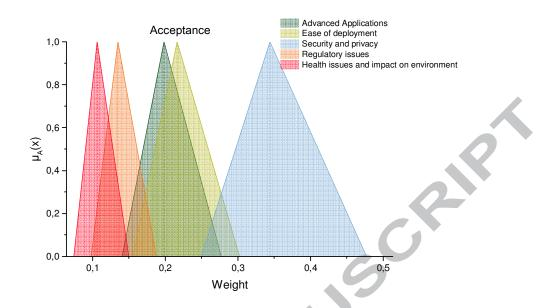


Figure 11: Fuzzy evaluation of Acceptance Sub-criteria

Regarding the Flexibility criterion, as shown in Table 3 and Figure 12, optimized and more dynamic usage of all distributed resources, open access and resource/spectrum sharing seem to take precedence over other issues with weights of 0.29, 0.24 and 0.2 respectively. This is consistent with the nature of 5G networking, as well as to the requirement for efficient use of resources. In the 5G networking environment, heterogeneous systems and devices will be connected, while end-users will also act as content and/or resources providers. These new features will necessitate a new framework for resource use / sharing that will be dynamic.

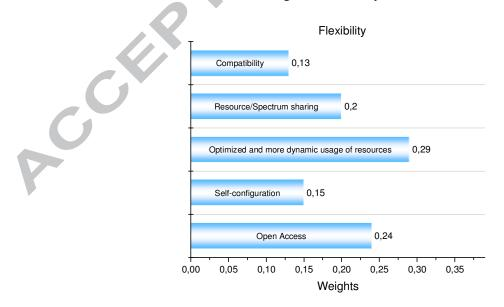


Figure 12: Relative weights of Flexibility Sub-criteria

Self-configuration, although a critical factor for ease deployment and cost reduction, receives a relatively low priority. Compatibility with legacy systems also seems to be of secondary concern. This is an indication that the experts tend to think that the adoption of 5G networking will not demand compatibility with previous legacy systems which have already been installed, thus reflecting an expectation trend that envisions the deployment of a new, parallel 5G network.

Contrary to previous cases, as shown in Figure 13, there is greater overlapping between all the various sub-criteria of the Flexibility criterion, indicating that there is a higher probability that the ranking of these might change. In addition the majority of the sub-criteria have high widths, also revealing the relatively high degree of uncertainty in these expert judgments.

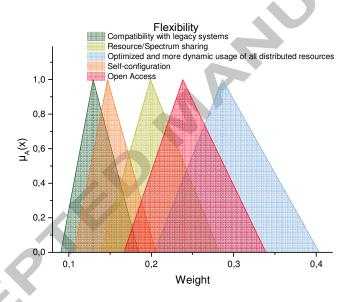


Figure 13: Fuzzy evaluation of Flexibility Sub-criteria

As shown in Figure 14, SDN and NFV sub-criterion is the first choice among the experts regarding the Technology criterion. Virtualization technologies using SDN and NFV are anticipated to drastically affect the development of next-generation mobile technology standards expected to rollout under the "5G" banner. This is usually stemming from the need for more rapid scalability in order to address the growing demand, as well as for a more efficient network resource provisioning. This is also confirmed by the trend of the telecoms industry that is moving quickly to virtualized and software-controlled solutions [39-41], as well as by a number of market reports forecasting rapid growth of these technologies [42-44].

Fixed-mobile and/or access-core convergence, mobile edge computing (MEC) and D2D – ad hoc/mesh networks sub-criteria are shown to be of almost equivalent importance after SDN/NFV. This ranking is fully consistent with the 5G Vision [1] according to which 5G will be driven by software and network functions that will run especially at the edge of the network for meeting performance targets. In addition, D2D and AdHoc networking are expected to be adopted as a means to accommodate the increased traffic (increase the cell capacity) and offer various proximity services [45]. Finally, the integration of networking, computing and storage resources into one programmable and unified infrastructure will allow fixed-mobile and/or access-core convergence [1] providing the same services in any environment. As a result, 5G will heavily rely on emerging technologies such as MEC, Fog computing (FC) and D2D communications, as well as on fixed-mobile and/or access-core convergence to achieve the required performance, scalability and agility.

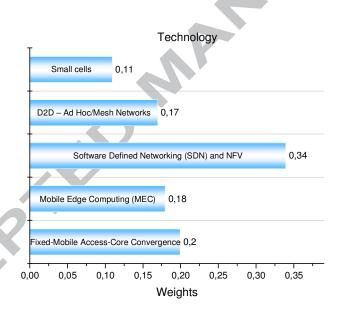


Figure 14: Relative weights of Technology Sub-criteria

In the last position, one can find small cells. We note that small cells represent a technology not being investigated within the CHARISMA project.

Figure 15 illustrates the fuzzy evaluation of the Technology sub-criteria. It can be seen that the ranking between the last four technologies may possibly change due to the high degree of overlapping between them. SDN and NFV sub-criterion mainly intersects with the fixed-mobile and/or access core convergence sub-criterion, and

slightly overlaps with the MEC and D2D – Ad Hoc/Mesh Networks sub-criteria, revealing a small probability of rank reversal. Also note that SDN and NFV subcriterion is more prone to uncertainty-induced perturbations since its width is also wider than the rest.

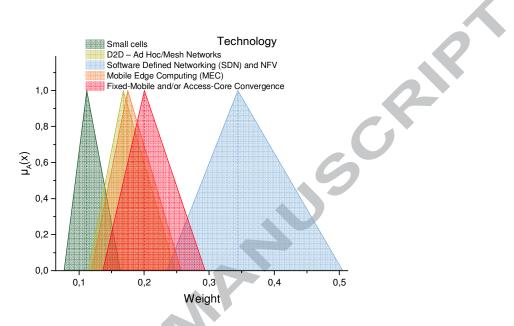


Figure 15: Fuzzy evaluation of Technology Sub-criteria

It is interesting to note that fuzzy evaluation of Technology sub-criteria can also be used in order to decide which technologies should be promoted by a government in the long run. The fuzzy numbers could then be taken to guarantee the minimum and maximum amount of subsidies for the future development of selected technologies. As mentioned before, α -cuts can also be considered to define narrower lower and upper limits of the relevant weightings based on risk considerations. The guaranteed interval of grants for the promotion of the evaluated technologies could then be calculated by multiplying the total grants with the derived fuzzy evaluations.

5. Global priorities of sub-criteria and Policy Implications

In order to capture a global view of the sub-criteria ranking, the global priorities need to be calculated. The global priorities are obtained by multiplying the local priorities (sub-criteria weights) by their parent's priority (weight). The global priorities for all the sub-criteria add up once again to 1. Table 4 presents the global weights for all the sub-criteria considered.

Sub-criteria (SC _{ij})	Global
	Priority
SC ₁₁ :High data rate	0,075
SC ₁₂ : Low latency	0,133
SC ₁₃ : Low energy consumption	0,041
SC14: High Reliability	0,078
SC ₁₅ : Increased Coverage	0,035
SC ₂₁ : Cost reduction	0,048
SC22: CAPEX transforming to OPEX	0,041
SC ₂₃ : New business models	0,043
SC ₂₄ : New market opportunities	0,069
SC ₃₁ : Advanced Applications	0,036
SC ₃₂ : Ease of deployment	0,039
SC ₃₃ : Security and privacy	0,062
SC ₃₄ : Regulatory issues	0,024
SC ₃₅ : Health issues and impact on environment	0,019
SC ₄₁ : Compatibility with legacy systems	0,022
SC42: Resource/Spectrum sharing	0,033
SC ₄₃ : Optimized and more dynamic usage of all distributed	
resources	0,048
SC44: Self-configuration	0,024
SC ₄₅ : Open Access	0,04
SC ₅₁ : Small cells	0,01
SC ₅₂ : D2D – Ad Hoc/Mesh Networks	0,015
SC ₅₃ : Software Defined Networking (SDN) and NFV	0,031
SC ₅₄ : Mobile Edge Computing (MEC)	0,016
SC55: Fixed-Mobile and/or Access-Core Convergence	0,018

Table 4: Global Priorities of sub-criteria

The results presented in both the previous section and Table 4 are a valuable tool for decision and policy makers. In fact, they provide very useful guidelines for the successful deployment as well as for the fast market adoption of 5G networks.

As shown, the most important factors expected to affect the adoption and deployment of CHARISMA and 5G networks in general are low latency, high data rate and high reliability. Essential sub-criteria here include new market opportunities, security and privacy, as well as cost reduction.

Thus, the issues that are expected to significantly affect the deployment of 5G networks are mainly included in the three categories / factors namely: Performance, Business and Acceptance. It is then evident that strategic planning and policy decisions should be mainly focused in two directions – target groups: those who would like to make an investment in 5G networks (e.g. network operators); and those who will use 5G networks (end users).

Regarding the first target group, both government and private enterprise should invest in developing new or upgrading and strengthening existing infrastructures and networks in order to achieve 5G requirements. Furthermore, they should also give incentives to enhance the adoption of 5G networking. On the one hand, government should give subsidies to providers/operators to enable new investments. It should be noted again that due to virtualization and softwarization, 5G networks will reduce the cost of network deployment and lower the barriers to entry. On the other hand, providers/operators should reduce the prices of new technologies / networks in order to attract new customers or and motivate existing ones to migrate to the new technologies and networks. However, such a regulatory exercise can become extremely complex. The assumption that once the investment has taken place, 5G networks will replace the existing networks instantaneously is not true; in fact, the transition from the old networks to the new ones is likely to be a relatively slow process, and hence, there is likely to be a transition phase during which both technologies will coexist.

Although regulatory issues are not among the top preferences of experts, according to the authors' opinion, this aspect should be taken into serious account during the deployment of 5G networks for another reason too: Since open access, spectrum sharing, M2M & D2D communications and OTT have been introduced (and which

are becoming dominant themes in future 5G networking) specific regulation is needed in the areas of licensing, spectrum management, switching and roaming, numbering, competition, security and privacy in order to build public confidence, as well as to ensure a competitive market.

Regarding the second target group, there is also the possibility of reduced willingness to use or make a transition to 5G networks due to a perceived lack of need and/or fitting in to their lifestyle. However, in this regard, it is not so much an issue of educating the public; rather alternative means to encouraging such a transition should perhaps be adopted. Simply adapting the new network technologies to these people may be sufficient to significantly increase their motivation; in other words, targeted contents / services should be developed to address their needs. For example, regarding elderly people, new tele-medicine and e-healthcare services need to be developed and supported by 5G networks. This will lead to an increase in the perceived usefulness of 5G networking.

High importance should also be attached, especially in the case of the second target group, to support efforts to increase the public awareness of the benefits accruing from 5G networks. Since there are strong concerns regarding the impact of technology on human life, and personal privacy and security, the management of such ethical issues seems to be an important issue, as a means to allay fears and win public support. In addition, campaigns to promote public understanding may also need to be carefully organized in order to inform people about the positive social and economic impacts of 5G networking, such as job creation, better entertainment, improved social inclusion, increased wellbeing, enhanced health care, environmental friendliness, reduced emissions, and fewer accidents etc.

6. Conclusions, limitations and future work

The EU has an ambitious policy to accelerate research in the area of 5G networking, and has established the 5G-PPP initiative to support 5G through the Horizon 2020 research programme. However, before 5G can become a commercial reality, a wide variety of issues need to be resolved. In this paper, we have provided an initial roadmapping description of the various technologies, techno-economic, standardisations, and regulatory issues that need to be addressed as part of a

successful 5G deployment strategy. Based on pairwise comparison surveys conducted amongst experts within the CHARISMA project consortium, a number of technical, economic and social issues determining the penetration of future 5G networks have been evaluated and prioritized. By applying the Fuzzy AHP methodology, the relative importance of all identified issues has been rated, whilst also addressing at the same time the inherent uncertainties associated with such a survey.

According to the derived results, the most important criterion that will affect 5G deployment is Performance. It appears that breakthroughs in performance, as stated by the relative 5G PPP KPIs, are expected to be the main drivers behind 5G. This can be encapsulated by the statement that 5G Performance must clearly supersede that of current legacy systems.

After Performance, the next most important criterion is that of Business; this highlights the fact that apart from performance, economic factors will also strongly influence 5G deployment. Acceptance and Flexibility also closely follow together in importance; whilst Technology is rated as the criterion with the least importance. Taking into account the high priority of performance, it can be deduced that the performance KPIs therefore need to be reached independently of the underlying technology. An overlap between the relative importance of business, acceptance and flexibility has occurred, indicating that there is a possibility of rank reversal; that is the rankings between these specific criteria may change.

The analysis of the sub-criteria related to Performance has revealed that low latency is the most important, followed by high reliability and high data rate. These latter two seem to be almost equivalent in relative importance. New market opportunities as a sub-criterion of Business takes precedence as compared to the other business alternatives; thus new services and new business models are also expected to be critical drivers for a successful 5G deployment.

As expected, security and privacy is the most important sub-criterion of Acceptance; hence important effort needs to be directed towards these requirements. Somewhat surprisingly, regulatory issues as well as health issues and impact on environment are deemed of secondary importance. The optimized and more dynamic usage of the resources followed by multi-tenancy (open access) are the most important sub-criteria related to Flexibility.

Regarding Technology, great importance is being placed on SDN and NFV, whilst small cells receive the smallest weight. The ranking of the remainder of the subcriteria is unclear due to their similar weights and high degree of overlap (fuzzy evaluation).

Taken together, CHARISMA's emphasis on low latency, multi-tenancy, and high security, reliability and availability therefore appears to be in line with the results of the expert survey. In combination with the work being performed in the relevant standardizations groups, the challenge is now to ensure appropriate coordination and harmonization between the different activities and emerging 5G-PPP solutions. Although still in the early stages, vendors and telecom operators are starting to test and validate the technical systems that are leading the way towards the next generation of 5G networks.

The authors expect this paper to be a valuable insight for researchers and stakeholders within the 5G ecosystem; indeed this paper can be assumed to act as a framework to identify those factors affecting the adoption and evolution of CHARISMA and 5G solutions. Such a framework is necessary in order to bridge the gap between the technical and socio-economic requirements that will guarantee the business prospects for the large scale deployment of 5G.

However, there are some limitations that need to be taken into account for future work in this area. First of all, the sample population (valid questionnaires) for this research exercise was limited (sixteen experts) and all were within CHARISMA project. Although, literature [31] supports the assertion that the participation of more than fifteen experts / questionnaires can lead to accurate results, future research should also be conducted using a more representative sample of the EU population. Fuzzy AHP methodology can also be combined with other methodologies such as cluster analysis in order to obtain an insight into additional contributing factors such as life style.

As mentioned in section 4, the ranking between the investigated factors may also possibly change; a situation referred to as rank reversal. Therefore, future work should also evaluate the possibility and impact of rank reversal by resorting to either Monte Carlo simulations or closed-form approximations [32].

Acknowledgements

We like to acknowledge the efforts of all the partners of the CHARISMA project consortium. This project has received funding from the European Union's Horizon .1 1704. 2020 research and innovation programme under grant agreement No. 671704.

References

- First Vision and Societal Challenges WG brochure [available at: https://5gppp.eu/wp-content/uploads/2015/02/5G-Vision-Brochure-v1.pdf].
- [2] C. V. report, "Cisco Visual Networking Index: Forecast and Methodology, 2014– 2019," 27, May 2015.
- [3] E. Haleplidis, et al., "Towards a Network Abstraction Model for SDN," Journal of Network and Systems Management, vol. 23, pp. 309-327, 2015.
- [4] C. Liang and F. R. Yu, "Wireless Network Virtualization: A Survey, Some Research Issues and Challenges," *IEEE Communications Surveys & Tutorials*, vol. 17, pp. 358-380, 2015.
- [5] Second Vision and Societal Challenges WG brochure [available at: https://5gppp.eu/wp-content/uploads/2016/02/BROCHURE_5PPP_BAT2_PL.pdf].
- [6] G. W. Report, "Identification and quantification of key socio-economic data for the Strategic Planning of 5G introduction in Europe," SMART 2014/0008, 2015.
- [7] T. L. Saaty, "A scaling method for priorities in hierarchical structures," *Journal of Mathematical Psychology*, vol. 15, pp. 234-281, 1977.
- [8] A. M. A. Bahurmoz, "The analytic hierarchy process at DarAl-Hekma, Saudi Arabia," Interfaces, vol. 33, pp. 70-78, 2003.
- [9] A. Kengpol and C. O'Brien, "The development of a decision support tool for the selection of advanced technology to achieve rapid product development," *International Journal of Production Economics*, vol. 69, pp. 177-191, 2001.
- [10] G. Noci and G. Toletti, "Selecting quality-based programmes in small firms: A comparison between the fuzzy linguistic approach and the analytic hierarchy process," *International Journal of Production Economics*, vol. 67, pp. 113-133, 2000.
- [11] M. M. Albayrakoglu, "Justification of New Manufacturing Technology: A Strategic Approach Using the Analytical Hierarchy Process," *Production and Inventory Management Journal, First Quarter,* vol. 37, pp. 71-76, 1996.
- [12] T. L. Saaty, *The analytic hierarchy process: planning, priority setting, resource allocation*. New York: McGraw-Hill International Book Co., 1980.
- [13] G. Dede, et al., "Towards a Roadmap for Future Home Networking Systems: An Analytical Hierarchy Process Approach," *IEEE Systems Journal*, vol. 5, pp. 374-384, 2011.
- [14] G. Dede, et al., "Evaluation of Optical Wireless Technologies in Home Networking: An Analytical Hierarchy Process Approach," IEEE/OSA Journal of Optical Communications and Networking, vol. 3, pp. 850-859, 2011.
- [15] S. Nikou, et al., "Analytic Hierarchy Process (AHP) Approach for Selecting Mobile Service Category (Consumers' Preferences)," in 2011 10th International Conference on Mobile Business, 2011, pp. 119-128.
- [16] S. Qingyang and A. Jamalipour, "Network selection in an integrated wireless LAN and UMTS environment using mathematical modeling and computing techniques," *IEEE Wireless Communications*, vol. 12, pp. 42-48, 2005.
- [17] D.-Y. Chang, "Applications of the extent analysis method on fuzzy AHP," *European Journal of Operational Research*, vol. 95, pp. 649-655, 1996.

- [18] P. J. M. van Laarhoven and W. Pedrycz, "A fuzzy extension of Saaty's priority theory," *Fuzzy Sets and Systems*, vol. 11, pp. 229-241, 1983/01/01 1983.
- [19] T.-H. Chang and T.-C. Wang, "Using the fuzzy multi-criteria decision making approach for measuring the possibility of successful knowledge management," *Information Sciences*, vol. 179, pp. 355-370, 2009.
- [20] L. A. Zadeh, "Fuzzy sets," *Information and Control,* vol. 8, pp. 338-353, 1965.
- [21] J. J. Buckley, "Fuzzy hierarchical analysis," *Fuzzy Sets and Systems*, vol. 17, pp. 233-247, 1985/12/01 1985.
- [22] J. J. Buckley, et al., "Fuzzy hierarchical analysis revisited," European Journal of Operational Research, vol. 129, pp. 48-64, 2001.
- [23] T. L. Saaty and M. S. Ozdemir, "Why the magic number seven plus or minus two," *Mathematical and Computer Modelling*, vol. 38, pp. 233-244, 2003.
- [24] M. Enea and T. Piazza, "Project Selection by Constrained Fuzzy AHP," *Fuzzy Optimization and Decision Making*, vol. 3, pp. 39-62.
- [25] Z. Güngör, *et al.*, "A fuzzy AHP approach to personnel selection problem," *Applied Soft Computing*, vol. 9, pp. 641-646, 2009.
- [26] F. Tiryaki and B. Ahlatcioglu, "Fuzzy portfolio selection using fuzzy analytic hierarchy process," *Information Sciences*, vol. 179, pp. 53-69, 2009.
- [27] N.-F. Pan, "Fuzzy AHP approach for selecting the suitable bridge construction method," *Automation in Construction*, vol. 17, pp. 958-965, 2008.
- [28] M. H. Vahidnia, et al., "Hospital site selection using fuzzy AHP and its derivatives," *Journal of Environmental Management*, vol. 90, pp. 3048-3056, 2009.
- [29] S. Tesfamariam and R. Sadiq, "Risk-based environmental decision-making using fuzzy analytic hierarchy process (F-AHP)," *Stochastic Environmental Research and Risk Assessment*, vol. 21, pp. 35-50, 2006.
- [30] N. Gerdsri and D. F. Kocaoglu, "Applying the Analytic Hierarchy Process (AHP) to build a strategic framework for technology roadmapping," *Mathematical and Computer Modelling*, vol. 46, pp. 1071-1080, 2007.
- [31] G. Dede, *et al.*, "Convergence properties and practical estimation of the probability of rank reversal in pairwise comparisons for multi-criteria decision making problems," *European Journal of Operational Research*, vol. 241, pp. 458-468, 2015.
- [32] G. Dede, *et al.*, "Theoretical estimation of the probability of weight rank reversal in pairwise comparisons," *European Journal of Operational Research*, vol. 252, pp. 587-600, 2016.
- [33] S. Aleksic, "Towards fifth-generation (5G) optical transport networks," in 2015 17th International Conference on Transparent Optical Networks (ICTON), 2015, pp. 1-4.
- [34] F. Schaich and T. Wild, "Waveform contenders for 5G OFDM vs. FBMC vs. UFMC," in *Communications, Control and Signal Processing (ISCCSP), 2014 6th International Symposium on*, 2014, pp. 457-460.
- [35] A. T. Pham, et al., "Hybrid free-space optics/millimeter-wave architecture for 5G cellular backhaul networks," in *Opto-Electronics and Communications Conference* (*OECC*), 2015, 2015, pp. 1-3.

- [36] D. Schulz, *et al.*, "Optical wireless LED link for the backhaul of small cells," in *Optical Fiber Communications Conference and Exhibition (OFC), 2015*, 2015, pp. 1-3.
- [37] F. h. Tseng, et al., "Ultra-dense small cell planning using cognitive radio network toward 5G," *IEEE Wireless Communications*, vol. 22, pp. 76-83, 2015.
- [38] "http://emfguide.itu.int/pdfs/C95.1-2005.pdf."
- [39] ACG Research, Total Cost of Ownership Study Virtualizing the Mobile Core, July 2015 <u>http://www.affirmednetworks.com/wp-content/uploads/2015/07/TCO-</u> <u>Report 7.13.15 ACG-Template.pdf</u>.
- [40] The Wall Street Journal, AT&T to Virtualize 75% of its Network by 2020, <u>http://blogs.wsj.com/cio/2014/12/16/att-to-virtualize-75-of-its-network-by-2020/</u>.
- [41] Mobile World Congress 2014 NFV on LTE Network from China Mobile, <u>http://www.telecomtv.com/articles/mobile-core/vodafone-spain-virtual-in-more-ways-than-one-12121/</u>.
- [42] Michael Howard; Senior Research Director Carrier Networks, "Carrier SDN and NFV hardware and software," Infonetics Research, November 2014.
- [43] <u>http://www.prnewswire.com/news-releases/the-sdn-nfv--network-virtualization-</u> bible-2015--2020--opportunities-challenges-strategies--forecasts-300066574.html.
- [44] <u>http://www.prnewswire.com/news-releases/network-functions-virtualization-nfv-</u> market-business-case-market-analysis-and-forecasts-2015---2020-nfv-revenues-willreach--87-billion-300033654.html.
- [45] R. N. Mitra and D. P. Agrawal, "5G mobile technology: A survey," ICT Express, vol. 1, pp. 132-137, 2015.

- Fuzzy AHP is used to prioritize the factors that will affect 5G market adoption.
- Experts from 5G-PPP CHARISMA project participated in the roadmapping
- Performance, followed by Business and Acceptance, is the most crucial factor
- Experts seem more concerned about low latency in view of the new applications
- Policy makers should focus in two directions: investors and users