

Tennis influencers: the player effect on social media engagement and demand for tournament attendance

This is the Accepted version of the following publication

Chmait, Nader, Westerbeek, Hans, Eime, Rochelle, Robertson, Samuel, Sellitto, Carmine and Reid, Machar (2020) Tennis influencers: the player effect on social media engagement and demand for tournament attendance. Telematics and Informatics, 50. p. 101381. ISSN 0736-5853

The publisher's official version can be found at https://www.sciencedirect.com/science/article/abs/pii/S073658532030040X Note that access to this version may require subscription.

Downloaded from VU Research Repository https://vuir.vu.edu.au/40147/

Tennis influencers: the player effect on social media engagement and demand for tournament attendance

Nader Chmait^{1,2}, Hans Westerbeek¹, Rochelle Eime^{1,3}, Sam Robertson¹, Carmine Sellitto¹ and Machar Reid²

¹ Institute for Health & Sport, Victoria University, Melbourne, Victoria, Australia

² Tennis Australia, Melbourne, Victoria, Australia

³ School of Health and Life Sciences, Federation University, Australia

*Corresponding author:

Nader Chmait, Institute for Health and Sport, 70-100 Ballarat Road, Footscray Park, VIC 3011, Australia. Email: <u>nader.chmait@vu.edu.au</u> Phone: +61-3-9919-9912

Tennis influencers: the player effect on social media engagement and demand for tournament attendance

5 Abstract

6 Understanding the interest of sports fans in professional tennis has valuable operational and marketing 7 implications for tournament organisers, marketeers, player sponsors and the media. In sports, professional 8 tennis in particular, the player effect on social media user engagement is still elusive. Using data from the 9 2019 Australian Open grand slam period, the authors examine Adler's (1985) theoretical construct in the context of sports and social media. A social listening tool is used to probe more than 2 million posts and 10 11 comments mentioning elite male and female tennis players on four major social media channels: Twitter, Facebook, Instagram and YouTube, over the grand slam period. It is shown that the effect of professional 12 13 tennis players on social media user engagement extends beyond their talent. A selection of players had a 14 strong positive impact on prompting social media activity, even after accounting for factors related to their performance, the tournament rounds in which they were featured and the opponents against whom they 15 16 played. Furthermore, the connection between social media research and sports economics is considered by examining the relationship between a player's effects on social media engagement and her/his differential 17 influence on demand for tickets at the Australian Tennis Open. The authors further discuss how the social 18 19 media star influence can be used, in combination with other quantitative measures, to optimise tennis 20 tournament scheduling, determine player appearance fees and lift participation in the sport.

1. Introduction

22 Social media has transformed the way consumers engage with businesses and brands. In addition 23 to boosting their visibility on the web and expanding their reach among internet users, social media has become a reliable source for capturing (formal and informal) consumer feedback and the public reaction to 24 25 web content and core products of these businesses and brands (Gu & Ye, 2014). As such, social media has 26 become extremely popular as a marketing communication medium (Yadav & Rahman, 2017). The focus 27 extends beyond quantifying conversion or referral rates as the key measures for success, to further 28 understanding the broader behaviour of consumers on social channels. For instance, aside from *shopping* 29 online, consumers can profoundly engage with brands on social media with the potential to influence a 30 large portion of the public opinion (Gu & Ye, 2014). Recent figures from the Centre of Marketing Research of the University of Massachusetts (Barnes, Mazzola, & Killeen, 2019) show that, only one out of 31 America's 500 largest corporations, namely the "Fortune 500", was not using not actively using social 32 33 media to connect with its audience. This comes as no surprise given the enormous user base that is currently active on social media platforms. Facebook, the social media behemoth, presents the perfect example with 34 35 its 2.49 billion monthly active user-base reported in the fourth guarter of 2019, generating USD20.7 billion 36 in revenue entirely from advertising over that period (Facebook, 2019).

37 The strategic (use and) presence on social media has been shown to have a big impact on the popularity and marketing goals of businesses/brands. For instance, in year 2019, the earnings of the top 10 38 39 highest paid YouTubers (two of which are under the age of 10) hit \$162 M (Forbes, 2019). Given its huge 40 potential in transforming the marketing and branding sectors, the study of social media has attracted 41 researchers and practitioners, from a wide range of fields, who are interested in deepening their understanding of consumer activity and preference behaviour on social channels. For instance, the role of 42 43 social media has been investigated in relation to predicting and enriching advertising activities, enhancing 44 customer relationship management and creating stronger association between consumers and brands 45 (Alalwan, Rana, Dwivedi, & Algharabat, 2017). Several quantitative measures (Hearn & Schoenhoff, 2016;

Rao, Spasojevic, & Dsouza, 2015; Kred Influence Measurement, 2011), many of which have underlying proprietary algorithms, have been developed to highlight (to corporate partners, stakeholders and the public) the level of engagement and popularity associated with a brand on social media platforms. Social media research has found positive associations between consumer motivations to engage with luxury brands on social media, and the propensity to use these brands (Jahn et al., 2012). Interestingly, the level of user engagement on social media further appears to predict brand loyalty (Jahn et al., 2012; Liu at al., 2019).

52 The sport industry—because of its high profile, visibility and emotional engagement of fans, athletes, industry professionals and customers-offers an excellent platform to investigate the potential 53 54 impact of social media on the success of its actors. Filo, Lock, and Karg (2015) shed light on the value of 55 social media in the business of sport, particularly from a brand perspective. As sports organisations become 56 more competitive and consumers become more demanding for higher-quality content and entertainment, 57 the pressure is mounting on them to focus on a consumer-centred strategy that delivers world-class events 58 to its patrons. Consequently, an understanding of the superstandom phenomenon, by identifying how talent 59 and success relate to each other, has become a fundamental practice in sports, and its (business) implications 60 are manifold. Firstly, stardom can be one of the main drivers for motivating fans to physically attend 61 sporting events, contributing to higher revenue for sports organisations through ticket purchases (Chmait, 62 Robertson, Westerbeek, Eime, Sellitto & Reid, 2019). As we discuss later, understanding the stardom phenomenon could present tournament organisers with an objective approach to determining the 63 64 appearance money (Lynch & Zax, 2000; Scully, 2002) that is offered to leading players (to encourage them) 65 to participate in tournaments.

Besides growing the appetite for demand for tournament attendance and television consumption, leading players act as ambassadors for their sport. Thus, superstars play a role in incentivising new individuals to discover and/or become (more) active in playing the sport. The latter also has financial benefits as it can lead to higher revenue from increased demand on facilities and larger membership registrations or subscriptions. Moreover, some observations associate increased sales of merchandise and other sports paraphernalia to leading athletes promoting such products in marketing campaigns (Williams, 2018). Last but not least, leading players also tend to earn considerably more from endorsements than
prizemoney (Badenhausen, 2019), so meaning that being able to identify emerging players that could be
highly influential on social media presents a commercial opportunity for player management.

75 2. Literature Review

76 2.1. Theories of superstardom

77 The superstandom phenomenon is frequently discussed in the context of Rosen's (1981) and Adler's 78 (1985) theories debating the role of talent and popularity in explaining the emergence of superstars and 79 their market value. Rosen (1981) distils stardom down to talent, whereas Adler (1985) argues that stardom emerges among equally talented individuals and emphasizes fame and popularity as the attributes shifting 80 the needle. In other words, Rosen links the phenomenon of superstardom to talent, and proposes that "small 81 82 differences in talent become magnified in large earnings differences" (Rosen, 1981, p. 846), whereas Adler (1985) stresses on the importance of positive network externalities and claims that stardom arises among 83 84 equally talented artists.

85 The theories of Rosen (1981) and Adler (1985) have been examined in a range of domains as, for example, the contemporary visual art market (Candela, Castellani, Pattitoni, & Di Lascio, 2016), music 86 album sales (Filimon, López-Sintas, & Padrós-Reig, 2011) and sports (Franck & Nüesch, 2012; Lucifora 87 & Simmons, 2003), to name a few. Traditionally, the literature has prioritised talent (i.e., the quality of a 88 89 team or a player) to be a major factor/motive underlying fans' consumption of sport (Funk, Filo, Beaton, & 90 Pritchard, 2009; Hansen & Gauthier, 1989; Kunkel, Doyle, & Berlin, 2017; Shilbury, Westerbeek, Quick, 91 Funk, & Karg, 2014). Consequently, the value of athletes has been occasionally equated to their performance on the court (e.g., Gilsdorf & Sukhatme, 2008; Radicchi, 2011) or their professional rankings. 92 93 In tennis, player *quality* is frequently estimated by the player's world ATP rankings (Association of Tennis 94 Professionals, 2019) or her/his Elo ratings (Elo, 1978).

95 While strong player talent is usually associated with higher popularity of the sport, other (non-96 performance related) attributes of fame and popularity also strongly influence audience preferences in 97 soccer (Franck & Nüesch, 2012; Lucifora & Simmons, 2003). This suggests that Adler's 1985 theory 98 pertains to the domain of sports. For instance, the distribution of incomes of soccer players could not be 99 merely explained by their talent (Lucifora & Simmons, 2003). In similar vein, in baseball, the surge in the 100 income of batters appeared to be more proportional to the batter's experience rather than their efficiency or 101 output (Blass, 1992). Recent studies that investigated the value of tennis players showed that the star status 102 can have significant positive effects on consumer demand for both stadium attendance (ticket sales) and television consumption, above and beyond factors related to the player success and admission or 103 104 subscription prices (Chmait et al., 2019; Konjer, Meier, & Wedeking, 2017; Lewis & Yoon, 2016). Whether 105 through the lens of live sports consumption on television or in stadium, the case for evaluating the star 106 status has proven to be a very insightful activity, bearing significant implications for the management and 107 operation of the sports under investigation.

108 To the knowledge of the authors, it is still unclear if Rosen's (1981)'s or Adler (1985)'s proposition 109 is more applicable to the star status in the context of sports (professional tennis in particular) and social 110 media. Perhaps the most relevant work around this subject matter is that of Kiefer and Scharfenkamp (2012; 111 2018) on the impact of physical attractiveness on the popularity of female tennis players on social media. The study shows that attractiveness might have a positive influence on the popularity of tennis players on 112 113 social media. Nevertheless, for a number of reasons discussed hereafter, more evidence is required to recognise which of Rosen's (1981) and Adler's (1985) theories best applies in the context of tennis and 114 social media¹. Firstly, only one social channel, namely Facebook, was contemplated for measuring social 115 116 media popularity (while other prevalent channels also exist). Moreover, the study only uses the number of

¹ In contrast, Kiefer and Scharfenkamp (2012; 2018) provide a comparatively much richer and more comprehensive analysis of these theories in the context of *online* media.

117 *Facebook followers* as the sole measure of player popularity. The number of followers, as we describe in 118 detail in Section 2.2, was demonstrated for not being the appropriate measure of popularity on social media. 119 Furthermore, the study does not control for player performance rakings/ratings but rather estimates player 120 talent from their prizemoney. The latter can be a biased measure since prizemoney in tennis strongly 121 depends on (i) the type, status and number of tournaments in which the players were featured so far in their careers (i.e., how active a player has been), and (ii) the level or performance of the opponents they have 122 123 played against in those tournament; for instance, tennis grand slams reward players for simply making it into the slam, and then incrementally reward the players for each round they proceed into. In addition, the 124 study is limited to (top ranked) female tennis players and no insight is given on men's tennis. Last but not 125 126 least, as the discussed in (Kiefer & Scharfenkamp, 2018), "the evaluations of the tennis player's physical 127 attractiveness might be biased" since only German university students were asked for their evaluation. As 128 a result, such evaluations are subjective and therefore it is not possible to control for differences in 129 perception of physical attractiveness between evaluators from different regions/countries. To that end, 130 examining superstardom and its constituents in sports (i.e. tennis) and social media can offer a valuable 131 new perspective which is what we set out to do in the study.

132 Thus far, besides the aforementioned open research question, there are also missing links between 133 the star status research in social media and sport economics. For instance, it is not clear if, and to what extent, tennis stars' social media engagement relates to their influence on demand for tournament event 134 135 attendance. The research and business opportunity lies in combining star power value with business profit 136 maximisation. The need for comprehending the role of athletes on social media engagement is amplified as 137 the next generation of sport consumers are now favouring digital and social media platforms over broadcast 138 television as their primary source of sport consumption (Media Chain, 2019; Facebook IQ, 2019). 139 Moreover, evaluating the influence of stars on the engagement level of social media users can help inform 140 (and optimise) business decisions related to tennis tournament scheduling, determining player appearance 141 fees in non-grand slam tournaments and adjusting admission prices, amongst other things. Therefore, one of the aims of this study is to investigate whether individual tennis superstars have a significant impact onprompting higher user engagement on social media.

- 144
- 145

5 2.2. Measuring influence on social media

Social media platforms are typically used in different ways and for different purposes (Penni, 2017; 146 147 Ahmed et al., 2018). Deciding on which metrics to be used for measuring user engagement on social media 148 requires careful consideration. For instance, some social metrics fall short of capturing a substantial 149 category and volume of online activity that is (pro-actively, rather than re-actively) initiated by fans on social media platforms. Such pro-active engagement (i.e., social media *mentions* that are posted by the fans 150 151 themselves, rather than simple reactions to existing posts) associated with sports stars can arguably be 152 considered as a form of super-engagement. Cha, Haddadi, Benevenuto & Gummadi (2010) have 153 empirically demonstrated that measures based on the number of social media followers on Twitter reveal 154 little about the influence of the account holder. This is in accordance with the million follower fallacy 155 discussed by Avnit (2009) who revealed that a large portion of social media users follow (other) individuals 156 simply for *etiquette* purposes, often without reading the content posted by these individuals. Interestingly, 157 Cha et al. (2010) reveal that it is much more influential to have an active fan base that mentions (and shares 158 the content of) a user on social media platforms than merely having a large number of followers. This 159 suggests that the emphasis is transitioning from a passive social media user engagement to an active one. 160 With that in mind, we refer to *social media engagement* associated with a tennis player as "the total number 161 of, original and shared, posts or comments mentioning that player on social media platforms". To explore 162 which of Adler's or Rosen's propositions is more applicable in our context, we will test whether 163 engagement on social media (as defined in the previous sentence) can be sufficiently explained by player 164 talent (his/her performance ratings).

A large proportion of the research investigating sport and social media has been reported in Filo,
Lock, and Karg (2015) highlighting its applications in sports management and marketing where the authors

167 categorise social media research into: strategic, operational, and user-focused. The strategic research 168 investigates how social media facilitates brands' reach and communication with users as well as building 169 relationships and promoting brand activities. Operational research focuses on how to leverage the types of 170 content shared by brands whereas the user-focussed research analyses social media based on the 171 demographics (and other attributes) and explores motives for engaging with different types of social media content. Recent research on social media in sports also examined its use as consumers simultaneously watch 172 173 live sporting telecasts, a phenomenon referred to as the second screen consumer engagement 174 (Phonthanukitithaworn, & Sellitto, 2017). The authors show that the behavioural intention of sport 175 consumers using social media as a second screen is linked with the increased use of the social platforms to 176 make purchases, make recommendations and learn more about sponsors. This highlights the potential of 177 social media in ultimately driving higher revenue for sports organisations and help them attract corporate 178 partners. Hwang & Lim (2015) also explored second screen activity and identified "convenience, 179 excitement, and information" as the three main engagement motives for the use of social TV during a 180 sporting event. Furthermore, Mudrick et al. (2016) showed that there is positive relationship between the 181 use of social media for sports expression and strong team/athlete identification, and demonstrated that social 182 media platforms are efficient tools for keeping fans behaviourally active with sport consumption.

183 Tiago et al. (2016) analysed the social media profiles and content created by six famous athletes, 184 namely: Cristiano Ronaldo, Lionel Messi, Tom Brady, Aaron Rodgers, LeBron James, and Kevin Durant. 185 The authors compared athlete popularity on Twitter and Facebook by aggregating the number of likes, 186 comments and shares they gathered on their posts. The authors then proposed a strategic model for a more 187 effective social media use in regard to leveraging brands and players' roles in social media, and to boost 188 engagement with their audience. Similarly, Pegoraro (2010)'s study compared the use of Twitter by 189 different athletes and the type of content they shared on this social media platform. They reported that 190 athletes predominantly discuss their personal lives and respond to fans' queries through Twitter, and show 191 evidence that some athletes, such as Serena Williams, purposely used social media for marketing purposes. 192 A survey by E-Poll and Nielsen media research (Van Riper, 2011) assessed the likeability and awareness

of selected sports celebrities showing that National Association for Stock Car Auto Racing (NASCAR) drivers were becoming more popular and influential among sports fans in the United States compared to other sports professionals in the year 2010. However, recent figures show that NASCAR has been declining in popularity as a result of not accommodating to the changing audience preferences and dynamics (Gold, 2019). In tennis, Kiefer and Scharfenkamp (2012; 2018) have shown that the *attractiveness* of female tennis players has a positive impact on the number of their Facebook followers (and other online non-social media), yet prizemoney appears to be a more accurate predictor of their popularity.

200 2.3. The conventional outlook on athlete influence

201 Many studies have examined the relationship between famous athletes (or teams) and the related 202 consumption of the sports of soccer (Allan & Roy, 2008; Brandes, Franck, & Nüesch, 2008; González-203 Gámez & Picazo-Tadeo, 2010; Jewell, 2017; Lawson, Sheehan, & Stephenson, 2008; LeFeuvre, 204 Stephenson, & Walcott, 2013; Madalozzo & Berber Villar, 2009; Parrish, 2013), baseball (Gitter & Rhoads, 205 2010; Gitter & Rhoads, 2011; Lewis & Yoon, 2016; Nesbit & King-Adzima, 2012; Ormiston, 2014), 206 basketball (Berri, Schmidt, & Brook, 2004; Burdekin & Idson, 1991; Jane, 2016) and other sports (Borland 207 & MacDonald, 2003; Coates & Humphreys, 2012; Kunkel, Doyle, & Berlin, 2017; Lenten, 2012; Paton & 208 Cooke, 2005). This work has consistently shown that sports celebrities have positive effects on consumer 209 demand; an effect that exceeds that which is attributable to their performance and other factors such as 210 admission prices (Lewis & Yoon, 2016) to the sport event. For instance, Jewell (2017) discussed how the 211 signing of David Beckham increased attendance figures at the Major League Soccer matches in the USA. 212 Likewise, the stardom effect was observed in connection to demand for National Basketball Association 213 stadium attendance (Jane, 2016) and television consumption (Hausman & Leonard, 1997). Player status has 214 also been linked to an increase in attendance at one-day cricket games (Paton & Cooke, 2005) and can be a primary driver for attendance in Major League Baseball (Ormiston, 2014). More recently, Chmait et al. 215 216 (2019) showed the effect of tennis stars on attendance figures following an examination of ticket sales at 217 the Australian Open Grand Slam. These researchers observed that the star status influenced ticket sales

beyond the performance of the players, the admission prices to the grand slam sessions, and other match
schedule details in which the players were featured. In similar vein, demand for live broadcast of tennis
matches in Germany (Konjer, Meier, & Wedeking, 2017, Appendix Table A1) also suggests the presence
of loyalty effects for individual (domestic) tennis stars.

222 Engaging fans is of utmost importance to professional sport organisations as a substantial share of 223 their revenue relies on the consumer demand for, and satisfaction with, their products. As it has become 224 clear so far, fans can engage in the sport in multiple ways, whether by playing sport, physically attending 225 an event, watching matches on live television or digital media or interacting with their favourite sport and 226 players on social media (platforms). With the ever-increasing competition between sport organisations and 227 their efforts to increase the value of their broadcasting rights, understanding the influence of players on 228 core products delivered by such sport organisations (from live events to television and social media) can be 229 highly lucrative for sport managers, marketeers and the media in general. While the literature offers a 230 comprehensive overview of the influence of players on both demand for stadium attendance and television 231 consumption, the examination of the social media component remains disproportionally low.

Equating the player effect on live broadcast to event attendance or social media can be 232 233 controversial. For instance, Mongeon and Winfree (2012) and Cox (2018) showed that important differences can exist between the determinants of economic demand for television audience and gate 234 attendance. It therefore seems logical that this might also apply to social media where engagement is not 235 236 constrained (no seating capacities), it is typically free of charge and it is not restricted to the time or content 237 of broadcast of the sport event (in contrast to live television). Consequently, evidence is required before extrapolating a player's effect on live broadcast or demand for tickets to her/his effect on social media fan 238 239 engagement. In the next sections, we systematically explore the influence of tennis stars on engaging social 240 media users (as previously defined in this paper) in a similar fashion to the studies performed around 241 demand for tickets and television consumption.

242 3. Methodology

243 3.1. Conceptual Model

The economic theories of superstars presented and discussed by Rosen (1981) and Adler (1985) mark our starting line of investigation in this paper. The fundamental aspects of stardom are examined in the context of professional tennis and influence on social media. The overarching goal is to understand how differences in player talent and player status can generate differences in (prompting) social media user engagement. As discussed in previous sections, such player effects can bear enormous implications on the sustained success of the athlete and their (social media) endorsement earnings, among other things.

250 Previous research in social media marketing conceptualised customer engagement as a multi-251 dimensional construct consisting of cognitive, emotional, and behavioural building blocks (Liu, Shin, & 252 Burns, 2019). Nevertheless, only behavioural metrics of engagement tend to be captured in such studies 253 due the limited ability to adequately measure cognitive and/or emotional aspects underlying customer engagement on social channels. Indeed, Liu et al. (2019) analysed the effect of brands on consumer 254 255 engagement on social media and showed that all 13 studies evaluated, exclusively measured behavioural 256 characteristics of customer engagement despite some advocating for a multi-dimensional conceptualisation of consumer engagement. Likewise, in this study, we only measure behavioural features of consumer 257 258 engagement on social media platforms. Further details about the captured behavioural features are provided 259 in the sections to follow. A high-level conceptual model summarising (the scope of) our research is 260 presented in Figure 1. Beyond player talent and status, the fundamental aspects of the stardom component, 261 other variables can impact (the influence of players on) social media user engagement. In professional 262 tennis, these correspond to tournament and match related factors (synchronous to when the observations 263 are collected). We discuss these variables in more detail in our model definition.

The player stardom effects have been previously investigated in the context of ticket sales and demand for stadium attendance in professional tennis (Chmait et al., 2019). Hence, a logical extension of

266	our analysis is to identify connections that might exist between the effect of individual professional tennis
267	players on (i) social media and (ii) stadium attendance. To achieve that, we rank the players under study
268	according to how strongly they can impact (i) social media user engagement and (ii) demand for tournament
269	attendance. We then analyse the correlations between the player ranks as we elaborate later.
270	Insert Figure1
271	The considerations discussed in the paper so far lead us to propose and examine the following hypotheses:
272	• Hypothesis 1: Professional tennis players can have positive effects on the engagement of
273	fans on social media platforms beyond their performance.
274	• Hypothesis 2 : Players with higher influence on demand for event attendance will also have
275	higher influence on prompting social media engagement.

276 3.2. Data collection framework

Social media mentions of a total of 84 professional (male and female) tennis players were 277 278 monitored, worldwide, throughout the 18-day period around and during the 2019 Australian Open grand 279 slam. This includes tracking of social mentions from the two days prior to the start of tournament until the 280 two days following its completion. This was the only data available at the time of writing, and it was 281 restricted to the above time-frame due to the strong seasonality present as part of the nature of this problem. 282 A social listening tool, namely SalesForce Social Studio (SalesForce, 2015), was set up to probe posts and 283 comments comprising player mentions on four leading social media channels: Twitter, Facebook², Instagram and YouTube, and major discussion forums and blogs. All of the players under study were 284 285 participants in the 2019 Australian Open.

² Due to recent privacy terms and regulations with respect to the use of Facebook data, user posts that are set private from the public are not picked up by our social listening tool.

Data was also collected about each player's matches in the 2019 Australian Open during the grand slam period. We compiled—a conceivably exhaustive set of—keyword groups to identify all possible mentions/references associated with each player on social media platforms. In other words, a dictionary of all player-related keywords has been created to map the terms (or nicknames) associated with each individual player.

291 3.3. Exploratory analysis

292 The number of mentions of the 84 players during the period under study tallies to 2,084,331 mentions, having a std. dev. $\sigma = 9552.5$. A bar chart showing the total number of mentions for each player 293 294 during the time period under investigation is provided in Figure 2 for all players who have had 5000+ 295 mentions. Note that a mention of a given player is associated with a social media or blog/forum post (in the 296 form of a text message or captioned image), or the retweet or sharing of a post, comprising (at least) one of 297 the keywords associated with that player. For example, a mention of Roger Federer could be a *tweet* of the text: "I enjoyed watching <Federer> play this evening at the Australian Open". Following a keyword 298 299 analysis of web content linked to the players under study, we have created (hopefully) an exhaustive set of 300 keywords that could refer to each player including (official and non-official) hashtags, relevant acronyms 301 or nicknames associated with these players. For instance, the word <Federer> in the tweet text above could 302 be replaced by any other term that Roger Federer is known by.

303

Insert Figure 2

Figure 2 shows that Rafael Nadal had the highest number of mentions followed by the women's singles champion Naomi Osaka and then Roger Federer. We observe a heavy-tailed distribution of mentions dominated by a few superstars. Interestingly, Pareto's principle (Pareto, 1964), also known as the 80–20 rule, seems to elegantly describe the given distribution of social mentions whereby 81% of social media mentions are linked with 20% of the *population* (players). As they stand, these summary statistics can be very valuable to marketeers and large sports event sponsors who pursue partnerships with popular players and seek their endorsement. Nevertheless, these social mention summaries fall short of explaining the genuine player effect on engaging users on social media. In this paper, we design a regression model to
understand the individual-player fixed effects on stimulating fan post activity on social media platforms.
Before we give the full specifications of our model design, we provide a descriptive summary of our data
and discuss the range of variables taken into consideration whilst testing our hypotheses.

315 3.4. Data variables and summary

316 The list of variables considered in our analysis is provided in Table 1. Our analysis considers social 317 media post data from all countries and time zones. Naturally, sport fans located in different time zones 318 might post about players at different (dates and) times of day. Despite such differences, we found that fan 319 peak posting activity associated with a player typically coincides with the span of the tournament round in 320 which this player was featured. As a result, we grouped the social mentions associated with a player by 321 round (or stage) of tournament as opposed to doing it on a daily basis (or other shorter timeframes). The 322 outcome variable in our model would therefore correspond to the observations generated by the grouping 323 of each player's social media mentions by tournament round (inclusive of a 48-hour timespan of pre-and 324 post-tournament), and the resulting sample size is one of n = 742 observations.

325

Insert Table 1

326 Mentions of a player on social media often appear in the same post alongside mentions of the 327 opposing player. As such, in some instances, the volume of social mentions of a given player is driven by 328 the interest in her/his opposing superstar. To isolate the effect of individual tennis players, we control in 329 our model for both the *Player* and (her/his) *Opponent* variables in each round of the tournament. The 330 identities of the participating players under study are provided in Table 1. To further emphasise the 331 significance of the player influence on prompting social media engagement, we compared the players to a designated base-level or reference player (denoted as "ref." in Table 1). The reference player is chosen from 332 333 the pool of participants in such a way that his/her total number of (social media) mentions in the first round 334 of the tournament (where all players were featuring) has the minimum absolute square difference relative 335 to the median number of player mentions in that round.

336 Although more advanced or final rounds of the tennis grand slam tournament tend to be more 337 attractive to patrons who physically attend the tournament (which is typically reflected by the admission 338 prices to these rounds), the influence of the round on social media engagement is not clear. The volume of 339 social mentions associated with a player might be impacted by the event or being eliminated from the 340 tournament. In other words, fans might connect more with players who are still competing in the tournament as opposed to those who have been eliminated. We control for this by introducing the variable *Played* which 341 342 indicates whether or not a player has been eliminated from the tournament. Furthermore, we control for the variable *Round* to eliminate bias linked to amplified social mentions associated with playing in more 343 advanced or final rounds of the Australian Open. Likewise, different match outcomes, being a win or a loss, 344 can potentially impact social media activity in different ways. The match result is controlled for by 345 346 introducing the variable Loss.

347 Finally, we wanted to account for the effect of player quality and her/his performance to understand 348 whether players drive social media engagement beyond their talent. Ideally, we would require historical 349 observations of social media post activity from different years and tournaments to allow us to examine the player effects beyond their talent and performance rankings. As this historical data is not available, it was 350 351 not fully possible to control for each player's individual performance ranking as such ranking remains static 352 across the period under study. For instance, for non-match observations, we controlled for the variations in social mention volumes that were driven by the individual performance ranking of a player whereas, for 353 354 match-observations, the average ranking of the featured players in each match was used³. This is captured 355 by the variable Player ATP. Women's rankings are based on the Women's Tennis Association (WTA) ranking list (https://www.wtatennis.com/rankings). For simplicity, we used the term Player ATP to refer to 356 357 the average player rankings for both males' (ATP) and females' (WTA) rankings. We look at the interaction

³ Andy Murray's ranking dropped significantly (by 200 ranks) after injury in 2018. To capture the genuine longer term performance of Murray, we used his ATP ranking from before injury.

between *Player ATP* and *Played* given that we are considering observations for players who still feature
and/or eliminated from the tournament.

360 3.5. Formal model specification

As described earlier, our outcome variable corresponds to the volume of social media posts (or shares) mentioning each player, grouped by tournament round. We designed an Ordinary Least Squares (OLS) regression model to investigate the relationship between players and this outcome. In the model specification below, the outcome variable is denoted as *Mentions* and the subscript *i* refers to a particular observation such that i = 1, ..., n = 742, while ϵ is the error term:

$$\log(Mentions_i) = \alpha + \beta_1 Player + \beta_2 Played + \beta_3 Round + \beta_4 Loss + \beta_5 Player ATP + \beta_6 Opponent + \epsilon_i$$

We *log* transform the outcome variable to achieve *normality* in our model. The model passes the Shapiro-Wilk normality test, and the normality assumption is further validated by a graphical assessment of the (residuals) quantile-quantile plot.

369 The above-specified OLS model allowed us to test the first hypothesis around the effects of players 370 outlined in Section 3.1. Our second objective was to further examine whether players with higher influence 371 on demand for event attendance will also have higher influence on prompting social media engagement 372 (Hypothesis 2). To achieve this, we tested the rank correlations between the point estimates of the player coefficients from our OLS model, and those in Chmait et al. (2019), who examined the player effect of 373 374 tennis stars on demand for stadium attendance. Chmait et al. (2019) also performed their analysis within 375 the scope of recent Australian Open tournaments. Both Kendall's tau (where calculations are based on 376 concordant and discordant rank pairs) and Spearman's rho (where calculations are based rank order 377 deviations) rank correlation tests were performed. Of course, only the mutual set of players examined in this study and in Chmait et al. (2019) were tested. First, the point estimates of the mutual players (their 378 effects on social media and independently their effects on ticket sales) were put in order and numbered 379

according to each study. The resulting ranks were then compared and correlations were tested for statisticalsignificance.

382 4. Results and Discussion

The coefficients from the OLS regression are provided in Table 2. Before analysing the effects of players, we consider how the different independent variables are related to our outcome of interest.

385

Insert Table 2

386 4.1. Attributes of social media mentions

387 Social mentions clearly display variations by Round, and depending on whether a player has been eliminated from the tournament or not (*Played*). For instance, more advanced rounds seem to be associated 388 389 with relatively higher volumes of mentions. This is consistent with fan interest in attending (or watching) 390 tennis matches in the final stages of the tournaments (Chmait et al. 2019; Konjer, Meier, & Wedeking, 2017). Moreover, the positive coefficient for *Played* indicates that social media engagement, in the form of 391 392 posts and comments, largely corresponds to discussions around the players' matches. In other words, being 393 eliminated from the tournament is associated with a lower volume of social mentions. The match outcome 394 of a player also has a significant relationship with her/his earned mentions. We observe that players who 395 win a match seem to drive higher engagement compared to those who lose.

396 The investigation of whether player quality/performance helps to explain a player's influence on social media engagement is a novel part of this study. It is frequently tested in the literature by examining 397 398 Rosen's (1981) vs. Adler's (1985) theory on the emergence of stardom and star income. For instance, Rosen 399 (1981) linked superstardom to performance by proposing that minor fluctuations in talent are amplified in big earnings differences, whereas Adler (1985) stressed fame and popularity, beyond talent, as key features 400 that resulted in stardom emerging among equally talented performers/athletes. From Table 2, we observe 401 402 that the *Player ATP* ranking has a significant negative relationship with the outcome variable. This is 403 expected since a higher ranking of players (equivalent to a lower numerical rank value) increases the volume 404 of posts associated with these players. The overall picture is that fans discuss or mention more talented 405 players. More specifically, for non-match observations, the coefficients indicate that for every one unit 406 increase in the players' ranking value (less performing players), the volume of social mentions associated 407 with these players decreases by roughly 0.88% whereas the decrease is around 0.22% for match 408 observations (*Played* is True). Although talent has a significant impact on our outcome variable, the effect 409 of players extends beyond the performance element as we will see next.

Given that two players compete in a tennis singles match, it is likely for social media users to mention both contesting players in the same post (e.g., simply discussing a particular match on social media instead of a player). This is accounted for by controlling for the *Opponent* variable. The coefficient for *Opponent* is omitted in the interest of space, noting that coefficients of individual players are very similar under *Player* and *Opponent*. To facilitate the interpretation of the player effect, we plotted the coefficients for each player under study in Figure 3, along with the confidence intervals of our estimates.

416

Insert Figure 3

417 4.2. The player effect

Beyond their talent or playing quality, Figure 3 shows that 17 out of the 88 players in our study 418 419 appear to have had a significant positive impact on the volume of social media mentions around the 420 Australian Open timespan, with Roger Federer topping the list. Serena Williams was the most *engaging* 421 professional female player in the 2019 tournament. The estimates for these 17 players all exceed (at the 422 95% confidence interval) the base level volume of mentions among the sample expressed in the estimates 423 of our reference player. Interestingly, the gender split is almost evenly split between female and male 424 players (9 and 8 players respectively). World number one at the time, Novak Djokovic, ranks sixth on our 425 list of most influential players on social media post activity. In contrast, popular figures in the media like 426 (arguably) Maria Sharapova were among the top 10 influential players despite having a WTA ranking of 427 30 at the time. Although several domestic players participated in the 2019 grand slam, only one Australian 428 player, namely Nick Kyrgios, appeared to have had a significant effect, suggesting that social media

engagement might be resilient to home bias. However, more research is required to test this hypothesis. It
is important to note that the high social media engagement rank for Andy Murray could be attributed to the
announcement of (his possible) retirement due to injury after losing his first match at the Australian Open.
As a result, more data is required to validate Andy Murray's estimates.

In summary, looking at the resulting player coefficients, our data seems to support Adler's thesis in professional sports (Adler, 1985; Blass, 1992; Franck & Nüesch, 2012; Lucifora & Simmons, 2003, Chmait et al. 2019) indicating that some popular players can indeed be much more influential in the social media sphere than other players that have similar performance rankings or professional history.

437 4.3. Bridging social media and demand for tickets research

Present research on social media star influence has not been linked to the literature of sport economics, and 438 439 particularly to the impact of stars on demand for stadium attendance. To the knowledge of the authors, this 440 is a first attempt to bridge the two fields by providing some fundamental insights into how the player effect 441 on demand for ticket sales compares to that of driving social media activity. Rank correlations between the 442 common set of players examined in this study and from Chmait et al. (2019), who investigated the player 443 effects on ticket sales at the Australian Open, are provided in Table 3. Although there is no absolute 444 concordance between the paired samples in the two studies, it is obvious that a strong positive correlation 445 exists. Interestingly, both the top and bottom ranked players in the two studies are identical. Table 3 shows 446 that Spearman's rank correlation between the set of 14 players is strong and positive $\rho = 0.916$, indicating 447 that our observations have fairly concordant pairs, as well as being statistically significant (with a very small p-value < 2.2e-16). This is also the case with Kendall's τ which returns a rank correlation > 0.78 448 449 (noting that Kendall's τ values are typically smaller than Spearman's ρ).

450

Insert Table 3

Overall, our tests show a positive relationship between the influence of star status on demand for attendance
(i.e., ticket sales), an important subject in sports economics, and social media user activity. In other words,
players with higher influence on demand for event attendance are also likely to have higher influence on

454 social media engagement. There are different ways that sport organisations can benefit from this analysis455 and finding. We elaborate on the business implications of our work in the next section.

456 5. Business Implications

Our findings show that beyond their performance ranking there are supplementary stardom effects resulting from the player status in regard to social media engagement, analogous to the conclusions from the literature on demand for attendance in sport (Hausman & Leonard, 1997; Lewis & Yoon, 2016; Ormiston, 2014; Paton & Cooke, 2005, Chmait et al., 2019). Although more talented players commonly attract more fans, our study reveals that the star status in social media extends beyond the quality and career performance of the athlete in agreement with Adler's thesis in professional sport (Adler, 1985; Blass, 1992; Franck & Nüesch, 2012; Lucifora & Simmons, 2003).

464 In addition to the aforementioned research findings, the outcomes from this study have several business implications that can enrich the way sport organisations manage players, campaigns and tennis 465 tournaments in the future. In the digital sport era, there is the likelihood that consumers will discover the 466 467 sport of tennis through its professional players who are leading influencers on social media. As a result, famous players may play a key role in incentivising young individuals to commence playing tennis as well 468 as lifting participation rates among existing tennis players, consequently resulting in larger consumer 469 470 investment of time and money in the sport. Indeed, the practice of nominating players to feature in targeted 471 advertisements and marketing campaigns, based on their (empirically measured) charisma and user appeal 472 on social media, may encourage amateur players to become more active with the sport (both physically and 473 as spectators) and can assist in promoting sales of merchandise and other tennis products (Williams, 2018). A study to quantify the magnitude of these presumed effects of tennis superstars in the marketing campaigns 474 of tennis organisations could follow. 475

Player-management enterprises can also leverage the research on player social media influencers
by identifying and helping less-influential players in strengthening their off-court and social media activities

478 that can develop the player brand value. For those new and upcoming players particularly, our results can 479 be used as part of a framework for the assessment of the (social media, marketability and onsite) value of 480 these players in their endeavour towards a professional sport career that entails more than becoming a high 481 performing player on court. With the enormous competition for prizemoney and other performance-related 482 earnings, tennis athletes, beyond their playing excellence, can become more commercially relevant and 483 popular among the public. In light of this, highly influential players on social media may have the potential 484 to generate more revenue off the court (e.g., in endorsements or sponsorship) than from tournament participation. Roger Federer offers a fine example with his \$65M earnings from endorsements and 485 appearance fees compared to his tally of \$12.2M in prizemoney in recent years (Badenhausen, 2019). With 486 487 that in mind, our findings reveal that equally talented players (or even those of a lower standard ranking) 488 can indeed be more influential, which emphasises the opportunity for upcoming players to develop their 489 brand value.

490 Day by day, tournament organisers aim to increase the number of consumers who physically attend 491 their events for this constitutes a substantial source of their income (Clark, 2011). To achieve this goal, 492 organisers of tennis tournaments need to strategically recruit top tennis players who can pull more fans into 493 their stadia. In tennis, appearance money (Lynch & Zax, 2000; Scully, 2002) is the fee that organisers pay for star players to participate in (relatively less prestigious) tournaments, and it is one of the main drivers 494 495 for attracting popular players to these tournaments especially when these appearance fees can (largely) 496 exceed the standard prizemoney offered. Accordingly, measuring the effect of tennis players on social 497 media activity can be valuable to tournament organisers as it may be one of the factors considered in determining the cost-benefit equation of their appearance. 498

499 5.1. Some limitations

500 The lack of access to historical social listening data did not permit us to expand the scope of our 501 analysis to include a variety of tennis tournaments. The absence of repeated observations from different 502 years of the tournament under study might also limit our interpretation with respect to the impact of the player performance rankings on social media engagement. Although we have pulled data from four leading and large social media platforms and blogs, an inclusion of more platforms may have altered the player estimates. Moreover, posts sourced from the Facebook platform were limited to public postings (due to recent privacy regulations) and may not reflect the private views of fans. Without longitudinal data, it is not clear how the influence of players fluctuates over longer timespans. For instance, some players could be highly popular on social media platforms for short periods of time whereas others could be associated with steady figures related to popularity and engagement for extended periods of time.

510 6. Conclusion

511 This study demonstrates the relationship between professional tennis players and social media post 512 activity initiated by tennis fans. We account for a range of attributes that could have impacted the volume of social media posts associated with individual tennis players around the 2019 Australian Open grand slam 513 period. We show that the superstandom effect is present above and beyond professional player talent, in 514 support of Adler's thesis that superstardom emerges among equally talented players. As well as being the 515 516 first empirical examination of the effects of individual athletes on engaging sports fan on social media, this 517 study is a first step towards bridging the social media and sports economics research tracks by testing the 518 proposition that players with higher influence on demand for event attendance (e.g., tickets sales) will also 519 have higher influence on prompting social media engagement.

520 References

Adler, M. (1985). Stardom and talent. *The American Economic Review*, 75(1), 208–212.

- Ahmed, Y. A., Ahmad, M. N., Ahmad, N., & Zakaria, N. H. (2018). Social media for knowledge-sharing:
 A systematic literature review. *Telematics and informatics*, *37*, 72-112.
- Alalwan, A. A., Rana, N. P., Dwivedi, Y. K., & Algharabat, R. (2017). Social media in marketing: A review
 and analysis of the existing literature. *Telematics and Informatics*, 34(7), 1177-1190.

- Allan, G. & Roy, G. (2008). Does television crowd out spectators? New evidence from the Scottish Premier
 League. *Journal of Sports Economics*, 9(6), 592–605.
- Association of Tennis Professionals, (2019). Men's singles ATP rankings. Accessed on 01 February, 2019.
 https://www.atptour.com/en/rankings/singles/.
- Avnit, A. (2009). The million followers fallacy. *Pravda Media Group*. Accessed on 04 April, 2019.
 http://blog.pravdam.com/the-million-followers-fallacy-guest-post-by-adi-avnit/.
- Badenhausen, K. (2018). Highest-paid tennis players 2018: Roger Federer aces the competition with \$77
 million. *Forbes*. Accessed on 15 May 2019.
- https://www.forbes.com/sites/kurtbadenhausen/2018/08/27/highest-paid-tennis-players-2018-roger federer-aces-competition-with-77-million/#454800a61fb3.
- 536 Barnes, N. G., Mazzola A. & Killeen, M. (2020). Oversaturation & Disengagement: The 2019 Fortune
- 537 500 Social Media Dance. *Center for Marketing, University of Massachusetts, Dartmouth,*
- 538 *https://www.umassd.edu/cmr/research/social-media-research/2019-fortune-500.html.*
- Berri, D. J., Schmidt, M. B. & Brook, S. L. (2004). Stars at the gate: The impact of star power on NBA gate
 revenues. *Journal of Sports Economics*, 5(1), 33–50.
- Blass, A. A. (1992). Does the baseball labor market contradict the human capital model of investment?. *The Review of Economics and Statistics*, 74(2), 261–268.
- Borland, J. & MacDonald, R. (2003). Demand for sport. Oxford review of economic policy, 19(4), 478–502.
- Brandes, L., Franck, E. & Nuesch, S. (2008). Local heroes and superstars: An empirical analysis of star
 attraction in German soccer. *Journal of Sports Economics*, 9(3), 266–286.
- 547 Burdekin, R. C. & Idson, T. L. (1991). Customer preferences, attendance and the racial structure of
 548 professional basketball teams. *Applied Economics*, 23(1), 179–186.
- 549 Cha, M., Haddadi, H., Benevenuto, F., & Gummadi, K. P. (2010). Measuring user influence in twitter: The
 550 million follower fallacy. *In fourth international AAAI conference on weblogs and social media*.
- Chmait, N., Robertson, S., Westerbeek, H., Eime, R., Sellitto, C., & Reid, M. (2019). Tennis superstars:
 The relationship between star status and demand for tickets. *Sport Management Review*.
 https://doi.org/10.1016/j.smr.2019.03.006.
- Clark, J. (2011). Changing the game: Outlook for the global sports market to 2015. Price Waterhouse
 Coopers (PwC). Retrieved on March 18, 2019 from https://www.pwc.com/gx/en/hospitality *leisure/pdf/changing-the-game-outlook-for-the-global-sports-market-to-2015.pdf*
- Coates, D. & Humphreys, B. R. (2012). Game attendance and outcome uncertainty in the National Hockey
 League. *Journal of Sports Economics*, *13*(4), 364–377.
- Cox, A. (2018). Spectator demand, uncertainty of results, and public interest: Evidence from the English
 Premier League. *Journal of Sports Economics*, 19(1), 3–30.

- 561 Elo, A. E. (1978). *The rating of chessplayers, past and present*. New York: Arco Publishing.
- Facebook, (2019). Facebook Q4 2019 Earnings. Released January 29, 2020.
 https://investor.fb.com/investor-events/event-details/2020/Facebook-Q4-2019-Earnings/default.aspx
- Facebook IQ, (2019). The changing profile of sports fans around the world. Accessed on 31 May, 2019.
 https://www.facebook.com/business/news/insights/the-changing-profile-of-sports-fans-around-the-world#.
- Filo, K., Lock, D., & Karg, A. (2015). Sport and social media research: A review. Sport Management
 Review, 18(2), 166-181.
- Forbes, (2019). The Highest-Paid YouTube Stars of 2019: The Kids Are Killing It. *Forbes*. Accessed on
 25 January, 2019. <u>https://www.forbes.com/sites/maddieberg/2019/12/18/the-highest-paid-youtube-</u>
 stars-of-2019-the-kids-are-killing-it/#5ef21ce738cd
- Franck, E., & Nüesch, S. (2012). Talent and/or popularity: what does it take to be a superstar?. *Economic Inquiry*, 50(1), 202–216.
- Funk, D. C., Filo, K., Beaton, A. A. & Pritchard, M. (2009). Measuring the motives of sport event attendance: Bridging the academic-practitioner divide to understanding behavior. *Sport Marketing Quarterly*, 18(3), 126–138.
- Gilsdorf, K. F. & Sukhatme, V. A. (2008). Testing Rosen's sequential elimination tournament model:
 Incentives and player performance in professional tennis. *Journal of Sports Economics*, 9(3), 287–303.
- Gitter, S. R. & Rhoads, T. A. (2010). Determinants of Minor League Baseball attendance. *Journal of Sports Economics*, 11(6), 614–628.
- 581 Gitter, S. R. & Rhoads, T. A. (2011). Top prospects and Minor League Baseball attendance. *Journal of Sports Economics*, *12*(*3*), 341–351.
- Gold, A. (2019). What NASCAR's declining popularity can teach us about responding to a changing
 market. *Entrepreneur Asia Pacific*. Accessed on 21 June, 2019.
 https://www.entrepreneur.com/article/325850.
- González-Gómez, F. & Picazo-Tadeo, A. J. (2010). Can we be satisfied with our football team? Evidence
 from Spanish professional football. *Journal of Sports Economics*, 11(4), 418–442.
- Gu, B., & Ye, Q. (2014). First step in social media: Measuring the influence of online management responses on customer satisfaction. *Production and Operations Management*, 23(4), 570-582.
- Hansen, H. & Gauthier, R. (1989). Factors affecting attendance at professional sport events. *Journal of sport management*, 3(1), 15–32.
- Hausman, J. A., & Leonard, G. K. (1997). Superstars in the National Basketball Association: Economic value and policy. *Journal of Labor Economics*, 15(4), 586–624.
- Hearn, A., & Schoenhoff, S. (2016). From celebrity to influencer. London, Wiley.

- Hwang, Y., & Lim, J. S. (2015). The impact of engagement motives for social TV on social presence and
 sports channel commitment. *Telematics and informatics*, 32(4), 755-765.
- Jahn, B., Kunz, W., & Meyer, A. (2012). The role of social media for luxury brands—Motives for consumer
 engagement and opportunities for business. In *Identitätsbasierte Luxusmarkenführung* (pp. 221-236).
 Springer Gabler, Wiesbaden.
- Jane, W.-J. (2016). The effect of star quality on attendance demand: The case of the National Basketball
 Association. *Journal of Sports Economics*, 17(4), 396–417.
- Jewell, R. T. (2017). The effect of marquee players on sports demand: The case of US Major League Soccer.
 Journal of Sports Economics, 18(3), 239–252.
- Kiefer, S., & Scharfenkamp, K. (2012). The impact of physical attractiveness on the popularity of female
 tennis players in online media (No. 6/2012). *Diskussionspapier des Instituts für Organisationsökonomik*.
- Kiefer, S., & Scharfenkamp, K. (2018). Does Online Media Put Beauty Before Performance? The Impact
 of Physical Attractiveness on the Popularity of Female Tennis Players in Online Media. *International Journal of Sport Finance, 13*(2).
- Konjer, M., Meier, H. E. & Wedeking, K. (2017). Consumer demand for telecasts of tennis matches in
 Germany. *Journal of Sports Economics*, 18(4), 351–375.
- Kred Influence Measurement (2011). Kred Scoring Guide. Accessed on 04 April, 2019.
 https://www.go.kred/rules.
- Kunkel, T., Doyle, J. P. & Berlin, A. (2017). Consumers' perceived value of sport team games? A
 multidimensional approach. *Journal of Sport Management*, 31(1), 80–95.
- Lawson, R. A., Sheehan, K. & Stephenson, E. F. (2008). Vend it like Beckham: David Beckham's effect
 on MLS ticket sales. *International Journal of Sport Finance*, 3(4), 189–195.
- LeFeuvre, A. D., Stephenson, E. F. & Walcott, S. M. (2013). Football frenzy: The effect of the 2011 world
 cup on women's professional soccer league attendance. *Journal of Sports Economics*, 14(4), 440–448.
- Lenten, L. J. (2012). Comparing attendances and memberships in the Australian Football League: The case
 of Hawthorn. *The Economic and Labour Relations Review*, 23(2), 23–38.
- Lewis, M. & Yoon, Y. (2016). An empirical examination of the development and impact of star power in
 Major League Baseball. *Journal of Sports Economics*, 19(2), 155–187.
- Liu, X., Shin, H., & Burns, A. C. (2019). Examining the impact of luxury brand's social media marketing
 on customer engagement: Using big data analytics and natural language processing. *Journal of Business Research, In Press, available online 7 May 2019.*
- Lucifora, C., & Simmons, R. (2003). Superstar effects in sport: Evidence from Italian soccer. *Journal of Sports Economics*, 4(1), 35–55.

- Lynch, J. G. & Zax, J. S. (2000). The rewards to running: Prize structure and performance in professional
 road racing. *Journal of Sports Economics*, 1(4), 323–340.
- Madalozzo, R. & Berber Villar, R. (2009). Brazilian football: What brings fans to the game? *Journal of Sports Economics*, 10(6), 639–650.
- Media Chain, (2019). Navigating The Next Generation Fan: How football is social. *Media Chain*. pp. 7–
 11. *https://www.mediachain.co/wp-content/uploads/2019/01/Navigating-The-Next-Generation-Fan- How-Football-Is-Social-Media-Chain-Sports-Insights-January-2019.pdf*
- Mongeon, K., & Winfree, J. (2012). Comparison of television and gate demand in the National Basketball
 Association. *Sport Management Review*, *15*(1), 72–79.
- Mudrick, M., Miller, M., & Atkin, D. (2016). The influence of social media on fan reactionary
 behaviors. *Telematics and Informatics*, 33(4), 896-903.
- Nesbit, T. M. & King-Adzima, K. A. (2012). Major League Baseball attendance and the role of fantasy
 baseball. *Journal of Sports Economics*, *13*(5), 494–514.
- 642 Ormiston, R. (2014). Attendance effects of star pitchers in major league baseball. *Journal of Sports* 643 *Economics*, 15(4), 338–364.
- Parrish, C. (2013). Soccer specific stadiums and designated players: Exploring the Major League Soccer
 attendance assumption. *International Journal of Sport Management, Recreation & Tourism, 12(d),*57–70.
- Paton, D. & Cooke, A. (2005). Attendance at county cricket: An economic analysis. *Journal of Sports Economics*, 6(1), 24–45.
- 649 Pareto, V. (1964). Cours d'économie politique. *Vol. 1, Librairie Droz.*
- Pegoraro, A. (2010). Look who's talking—Athletes on Twitter: A case study. *International Journal of Sport Communication*, 3(4), 501-514.
- Penni, J. (2017). The future of online social networks (OSN): A measurement analysis using social media
 tools and application. *Telematics and Informatics*, 34(5), 498-517.
- Phonthanukitithaworn, C., & Sellitto, C. (2017). Facebook as a second screen: An influence on sport consumer satisfaction and behavioral intention. *Telematics and Informatics*, 34(8), 1477-1487.
- Radicchi, F. (2011). Who is the best player ever? A complex network analysis of the history of professional
 tennis. *PloS one*, 6(2), e17249.
- Rao, A., Spasojevic, N., Li, Z., & Dsouza, T. (2015). Klout score: Measuring influence across multiple
 social networks. *In 2015 IEEE International Conference on Big Data (Big Data)*, pp. 2282-2289.
 IEEE.
- Reichheld, F. F. (2003). The one number you need to grow. *Harvard Business Review*, 81(12), 46-55.

- Riquelme, F., & González-Cantergiani, P. (2016). Measuring user influence on Twitter: A
 survey. *Information Processing & Management*, 52(5), 949-975.
- Rosen, S. (1981). The economics of superstars. *The American Economic Review*, 71(5), 845–858.
- SalesForce, (2015). Social media marketing. Accessed on 15 April, 2019.
 http://www.exacttarget.com/products/social-media-marketing.
- Scully, G. W. (2002). The distribution of performance and earnings in a prize economy. *Journal of Sports Economics*, 3(3), 235–245.
- Shilbury, D., Westerbeek, H., Quick, S., Funk, D. & Karg, A. (2014). *Strategic sport marketing*. Allen &
 Unwin.
- Shimp, T. A. (1997). Advertising, promotion, and supplemental aspects of integrated marketing
 communications. Harcourt Brace College Publishers.
- Shimp, T. A. (2013). Advertising, promotion, and supplemental aspects of integrated marketing
 communications. Mason, Ohio: South-Western Cengage Learning.
- Srinivasan, M. S., Srinivasa, S., & Thulasidasan, S. (2013). Exploring celebrity dynamics on Twitter. *In Proceedings of the 5th IBM Collaborative Academia Research Exchange Workshop*, p. 13. ACM.
- Tiago, T., Tiago, F., Faria, S. D., & Couto, J. P. (2016). Who is the better player? Off-field battle on
 Facebook and Twitter. *Business Horizons*, 59(2), 175-183.
- 679 Van Riper, T. (2011). The most influential athletes: Nascar drivers are on the rise in public
- awareness. *Forbes*. Accessed on 15 April, 2019.
- 681 *https://www.epollresearch.com/marketing/2011%20Influential%20Athletes%202011-5-9-01.pdf.*
- Williams, L. (2018). How sports brands use athletes to connect with customers. *The Marketing Insider*.
 Accessed on 01 March, 2019. *https://www.mediapost.com/publications/article/314899/how-sports-brands-use-athletes-to-connect-with-cus.html/*.
- Yadav, M., & Rahman, Z. (2017). Measuring consumer perception of social media marketing activities in
 e-commerce industry: Scale development & validation. *Telematics and Informatics*, 34(7), 1294 1307.
- 688

689 Table 1

690 List of variables included in the OLS regression model and their descriptions.

Variable		Description
Player/Opponent Alex Bolt Alex de Minaur Alex Popyrin Alexander Zverev Andreas Seppi Andy Murray	Aliaksandra Sasnovich Anastasija Sevastova Anett Kontaveit Angelique Kerber Aryna Sabalenka Ashleigh Barty	The Player variable holds the names of the players investigated in our study. As these players compete against each other, this list also holds values for the Opponent variable with the exception for "D. Yastremska" and "A.

Bernard Tomic Borna Coric	Barbora Strycova Camila Giorgi	Pavlyuchenkova" for which we have no social monitoring
Daniil Medvedev	Carla Suarez Navarro	data.
David Goffin	Caroline Garcia	Male and female opponents who participated in less than
Denis Shapovalov (ref.)	Caroline Wozniacki	three matches (those players associated with less than 3
Diego Schwartzman	Danielle Collins	
Dominic Thiem	Daria Gavrilova	observations) in the tournament are encoded as "Other
Fabio Fognini	Daria Kasatkina	Male" and "Other-Female" respectively.
Fernando Verdasco	Dominika Cibulkova	Observations from dates peripheral to the tournament star
Frances Tiafoe	Donna Vekic	
Gael Monfils	Elina Svitolina	and end dates, as well as those associated with players
Gilles Simon	Elise Mertens	beaten out of the tournament (players who lost a match)
Grigor Dimitrov	Garbine Muguruza	have the Opponent variable set to "No Opponent".
Jeremy Chardy	Jelena Ostapenko	
John Isner	Johanna Konta	The reference or base-level player is Denis Shapovalov
John Millman	Julia Goerges	(refer to Section 3.4 for more details about this selection)
Jordan Thompson	Karolina Pliskova	
Karen Khachanov	Katerina Siniakova	
Kei Nishikori	Kiki Bertens	
Kevin Anderson	Kimberly Birrell	
Kyle Edmund	Lesia Tsurenko	
Lucas Pouille	Madison Keys	
Marin Cilic	Maria Sharapova	
Marton Fucsovics	Mihaela Buzarnescu	
Matthew Ebden	Naomi Osaka	
Milos Raonic	Petra Kvitova	
Nick Kyrgios	Petra Martic	
Nikoloz Basilashvili	Qiang Wang	
Novak Djokovic Pablo Carreno Busta	Saisai Zheng Sam Stosur	
Rafael Nadal	Serena Williams	
Roberto Bautista Agut	Shuai Zhang	
Roger Federer	Simona Halep	
Stefanos Tsitsipas	Sloane Stephens	
Steve Johnson	Su-Wei Hsieh	
Ajla Tomljanovic	Venus Williams	
Round		
1	Pre-Tour	An integer $\in [0, 8]$ that controls for variations in the
	R128 (ref.)	
2	· · · ·	propensity to mention players on social media, at differen
3	R64	stages/rounds of the Australian Open (AO) tournament
4	R32	The list shows the (integer) value corresponding to eac
5	R16	round (right-side) in order of play. The index is reset to
6	Quarter-final	zero further to the end of the tournament (Post-Final).
7	Semi-final	
8	Final	
0	Post-Final	
Played		Determines if a player was featuring in a given round o
No (ref.)		the tournament (i.e., has not been eliminated).
		the tournament (i.e., has not been eminiated).
Yes		
Loss		Indicates whether a player has lost a match in th
No (ref.)		corresponding round (controls for match outcome).
		corresponding round (controls for match outcome).
Yes		
Player ATP		Controls for the overall player performance/talent. Fo
e e e e e e e e e e e e e e e e e e e		non-match observations this corresponds to a player'
		ATP ranking, while the value for match observations i
		measured by the average ATP rankings of the featuring
		players. Note that the top ATP rank (highest rank
		corresponds to a value of 1. For simplicity, we also use the term ATP to refer to the women's WTA rankings.

Note: ref. indicates the reference category of the variable.

Table 2

Coefficients from the OLS regression model output showing the fixed effects of tennis players on social
 media mentions during the Australian Open 2019 time period.

	Dependent variable:
	Social media mentions
Constant	5.1607*** (0.6358)
Player	
Alex Bolt	-0.1277 (0.5137)
Alex de Minaur	0.4711 (0.4434)
Alex Popyrin	0.0039 (0.5024)
Alexander Zverev	0.8993* (0.4470)
Andreas Seppi	-0.7162 (0.4444)
Andy Murray	2.7342*** (0.4446)
Bernard Tomic	$0.8076^{-}(0.4644)$
Borna Coric	-0.5593 (0.4451)
Daniil Medvedev	-0.2659 (0.4445)
David Goffin	-0.9093* (0.4544)
Diego Schwartzman	0.1235 (0.4409)
Dominic Thiem	0.3183 (0.4421)
Fabio Fognini	-0.6789 (0.4457)
Fernando Verdasco	-0.7008 (0.4450)
Frances Tiafoe	0.8009 (0.4533)
Gael Monfils	0.4341 (0.4410)
Gilles Simon	-1.5584*** (0.4541)

Grigor Dimitrov	0.4311 (0.4450)
Jeremy Chardy	-1.2834** (0.4457)
John Isner	-0.1524 (0.4421)
John Millman	-0.4774 (0.4448)
Jordan Thompson	-0.4789 (0.4670)
Karen Khachanov	-0.6313 (0.4442)
Kei Nishikori	1.2890** (0.4510)
Kevin Anderson	0.8450 (0.4454)
Kyle Edmund	-0.7593 [.] (0.4414)
Lucas Pouille	0.1610 (0.4465)
Marin Cilic	0.5488 (0.4459)
Marton Fucsovics	-1.3021** (0.4666)
Matthew Ebden	-0.0430 (0.4453)
Milos Raonic	0.4145 (0.4499)
Nick Kyrgios	1.2029** (0.4491)
Nikoloz Basilashvili	-1.1261* (0.4585)
Novak Djokovic	1.8873*** (0.4555)
Pablo Carreno Busta	-0.1763 (0.4412)
Rafael Nadal	2.8713*** (0.4554)
Roberto Bautista Agut	0.4156 (0.4493)
Roger Federer	3.3549*** (0.4449)
Stefanos Tsitsipas	1.3884** (0.4485)
Steve Johnson	-2.0119*** (0.5002)
Ajla Tomljanovic	-1.3596** (0.5237)
Aliaksandra Sasnovich	-0.8870* (0.4461)
Anastasija Sevastova	-0.2554 (0.4479)
Anett Kontaveit	-1.6193*** (0.4560)

Angelique Kerber	1.1858** (0.4479)
Aryna Sabalenka	0.2650 (0.4476)
Ashleigh Barty	0.5151 (0.4506)
Barbora Strycova	0.1443 (0.4425)
Camila Giorgi	-1.1257* (0.4461)
Carla Suarez Navarro	-0.9244* (0.4463)
Caroline Garcia	-0.3680 (0.4469)
Caroline Wozniacki	1.2313** (0.4446)
Danielle Collins	0.5778 (0.4556)
Daria Gavrilova	0.1211 (0.4434)
Daria Kasatkina	-0.0557 (0.4432)
Dominika Cibulkova	-1.6565*** (0.4462)
Donna Vekic	-0.5418 (0.4435)
Elina Svitolina	0.4130 (0.4544)
Elise Mertens	-0.9224* (0.4440)
Garbine Muguruza	0.1908 (0.4478)
Jelena Ostapenko	0.6360 (0.4421)
Johanna Konta	-0.0061 (0.4472)
Julia Goerges	-1.0049* (0.4457)
Karolina Pliskova	0.4430 (0.4609)
Katerina Siniakova	-0.7904 ⁻ (0.4423)
Kiki Bertens	0.2143 (0.4463)
Kimberly Birrell	-0.0954 (0.5757)
Lesia Tsurenko	-1.1048* (0.4424)
Madison Keys	1.6125*** (0.4489)
Maria Sharapova	1.7798*** (0.4447)
Mihaela Buzarnescu	-0.7636 (0.4420)

Naomi Osaka	2.3125**** (0.4749)
Petra Kvitova	1.7737*** (0.4570)
Petra Martic	-0.6332 (0.4492)
Qiang Wang	-0.9253* (0.4473)
Saisai Zheng	-2.2838*** (0.5350)
Sam Stosur	0.1131 (0.4594)
Serena Williams	2.8408*** (0.4536)
Shuai Zhang	0.4910 (0.4481)
Simona Halep	1.8485*** (0.4475)
Sloane Stephens	0.6560 (0.4478)
Su-Wei Hsieh	-0.3101 (0.4456)
Venus Williams	1.1285* (0.4436)

Played	1.8557*** (0.1422)
Round	0.0491** (0.0161)
Loss	-0.7187*** (0.1776)
Player ATP	-0.0089*** (0.0025)
Played: Player ATP	0.0066** (0.0021)

Observations	739	
R^2	0.8464	
Adjusted R ²	0.8189	
Residual Std. Error	0.9244 (df = 626)	
F Statistic	30.7948 ^{***} (df = 112; 626)	

Note:

· p<0.1 *p<0.5; **p<0.01; ***p<0.001 Coefficients for *Opponent* omitted in the interest of space.

697

Table 3 698

Spearman's and Kendall's rank correlations between (the rank orderings of) the common set of players 699 700 examined in this study and in (Chmait et al., 2019).

Influence rank Player *Demand for attendance* Social media engagement (Chmait et al., 2019; Table 3) (Table 3) Roger Federer 1 1 Novak Djokovic 2 4 Rafael Nadal 3 2 Nick Kyrgios 4 6 Kei Nishikori 5 5 Andy Murray 6 3 Alexander Zverev 7 7 Gael Monfils 8 10 Bernard Tomic 9 8 Domnic Thiem 10 13 Marin Cilic 9 11 **Gigor Dimitrov** 12 11 Milos Raonic 13 12 David Goffin 14 14 S = 38, *p*-value = < 2.2e-16 Spearman's rank correlation Alternative hypothesis: true $\rho \neq 0$

Player status rank ordering on demand for attendance and social media engagement

 $\rho \in [-1,1]$

Sample estimates: $\rho = 0.9164$

Kendall's rank correlation

T = 81, *p*-value = 1.919e-05

 $\tau \in [-1,1]$

Alternative hypothesis: true $\tau \neq 0$ sample estimates: $\tau = 0.7802$

701 702

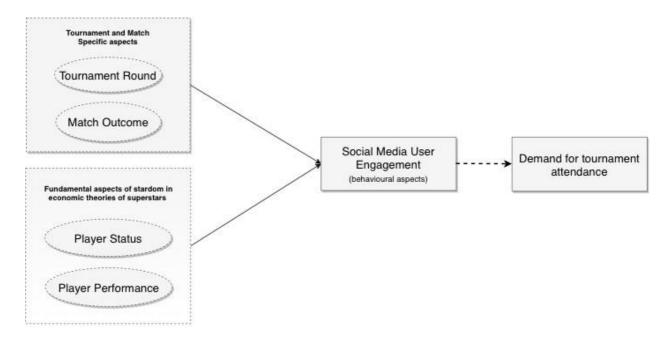


Fig. 1. Proposed high-level conceptual model showing the main components investigated in this research and their relationships with user engagement on social media. The two components consist of (i) aspects underlying superstardom theories and other (ii) tournament specific aspects. The relationship between the superstardom component and social media user engagement is also compared (dotted lines) to how that component has been shown to influence demand for tournament attendance in the existing literature. The conceptual model relates the two hypotheses identified in this research.

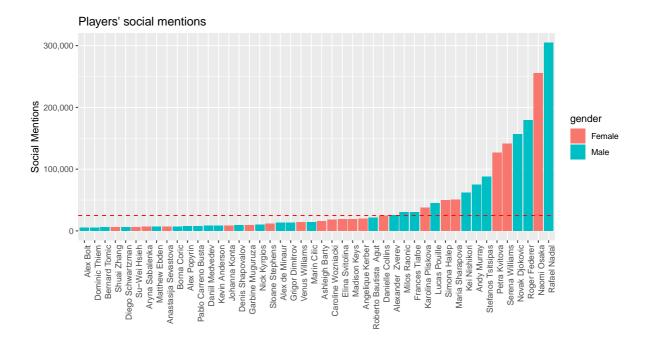


Fig. 2. A bar chart of the total number of mentions associated with players during the time period under study. Only players with 5000 or more social mentions are plotted. The colour identifies the gender of the player while the red dotted line shows the average social media mentions across all (appearing and non-appearing) players.

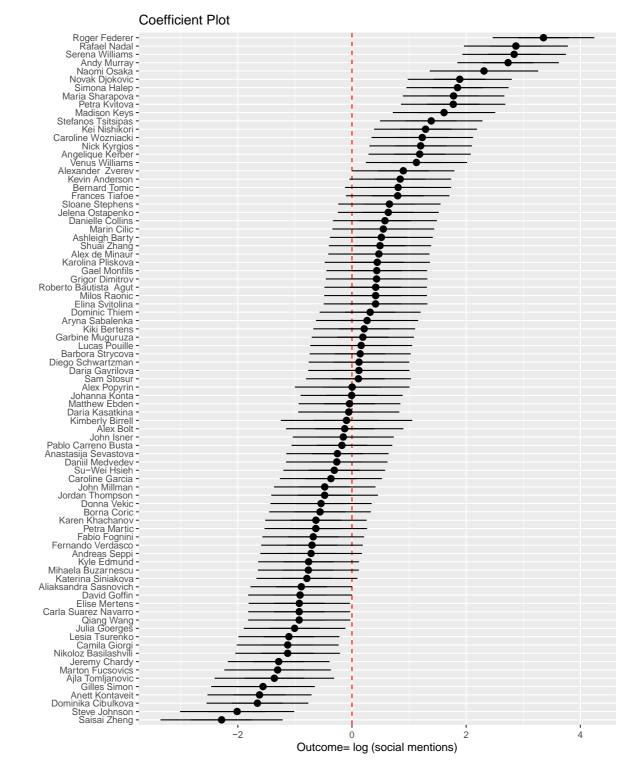


Fig. 3. Coefficient plot from the OLS regression model showing the fixed effects of the players on the (log transformed) outcome variable corresponding to the players' social media mentions, and their 95% confidence intervals.