www.ietdl.org

Published in IET Software Received on 1st October 2007 Revised on 11th March 2009 doi: 10.1049/iet-sen.2007.0120



Infrastructure for domain-specific aspect languages: the ReLAx case study

J. Fabry¹ É. Tanter¹ T. D'Hondt²

¹PLEIAD Lab, Computer Science Department (DCC), University of Chile, Blanco Encalada 2120, Santiago, Chile ²Programming Technology Lab, Vrije Universiteit Brussel, Pleinlaan 2, Brussel 1050, Belgium E-mail: jfabry@dcc.uchile.cl

Abstract: Domain-specific aspect languages (DSALs) bring the well-known advantages of domain specificity to the level of aspect code. However, DSALs incur the significant cost of implementing or extending a language processor or weaver. Furthermore, this weaver typically operates blindly, making detection of interactions with aspects written in other languages impossible. This raises the necessity of an appropriate infrastructure for DSALs. The case study we present here illustrates how the Reflex kernel for multi-language AOP addresses these issues, by considering the implementation of a DSAL for advanced transaction management, KALA. We first detail the implementation of KALA in Reflex, called ReLAx, illustrating the ease of implementation of runtime semantics, syntax, and language translation. We then show a straightforward and modular extension to KALA at all these levels, and demonstrate how Reflex helps in dealing with interactions between KALA and another DSAL for concurrency management. These invaluable assets enable faster development of DSALs as well as their ability to coexist within one application, thereby removing the most important impediments to their re-emergence in the aspect community.

1 Introduction

Initial research on AOP focused on domain-specific aspect languages (DSALs), like RG [1] and AML [2]. DSALs bring all the well-known advantages of domain specificity to aspect programmers, such as conciseness and abstraction. However, this research has quickly become overshadowed by work on general-purpose languages, such as AspectJ [3]. Important reasons for this trend are the following three impediments to the growth of DSALs.

The first impediment is that the implementation of a language processor or aspect weaver requires a large amount of effort. Each DSAL tends to be implemented using an *ad hoc* weaver, which is not necessarily reusable for other DSALs. Second, such weavers can be hard to extend to adapt to changes in the language. This is because they are not designed with extensibility in mind. A third major impediment is that such weavers are usually not aware of other aspect weavers that may affect the same application, and therefore blindly weave their code into the application.

As a result, aspect composition, particularly when there are interactions, becomes problematic. There is no indication of interaction and possible conflicts, let alone a possibility for simple conflict resolution.

The above three impediments can however be addressed through the use of an appropriate infrastructure for DSALs. Using a platform that provides adequate support for implementing DSALs, it becomes easier to experiment with them, their extensions, as well as with interactions between aspects defined in different DSALs. This is precisely the objective of Reflex, a kernel for multi-language AOP [4]. Reflex provides as a base a large number of generic facilities for the creation of aspects, in addition to which support is included for detection and resolution of interaction conflicts, and last but not least, support for language definition and transformation based on state-of-the art DSL technologies [5]. This allows DSALs and their extensions to be implemented faster, and provides direct support for detection of interactions between different aspects, as well as for their resolution [6, 7].

This paper shows the design and implementation of a nontrivial DSAL on top of Reflex. We consider KALA, a DSAL for advanced transaction management [8, 9]. KALA is a good candidate for this work not only because of its significant size but also because of its complexity and specific syntax and scoping rules. The in-depth discussion of the implementation of KALA in Reflex provided here shows that (a) Reflex provides appropriate support for DSAL development, allowing for a compact yet accessible implementation of such languages; (b) the DSL technologies used by Reflex enable straightforward modular extension of DSALs; and (c) Reflex adequately detects and reports on interactions between aspects defined in different DSALs, as well as supporting the resolution of these interactions.

Previous work on KALA [8, 9] used a proof-of-concept implementation based on source code transformation. The ReLAx case study is a re-implementation of KALA in Reflex, keeping the language unchanged (save for a syntactic simplification made possible by the more advanced parser in Reflex.). In order for this discussion to be self-contained, we have included a brief introduction to KALA. It shows the essentials that are required in order to be able to obtain a full grasp of the implementation. Furthermore, it serves as an illustration of the complexity of the language. This gives an indication of the power of the infrastructure, more specifically its ability to implement non-trivial DSALs in a relatively straightforward fashion. Readers familiar with KALA may safely skip this introduction.

The paper is structured as follows: Section 2 discusses multi-language AOP and Reflex. Section 3 provides an introduction to KALA. Section 4 gives an operational description of KALA, and discusses its implementation in Reflex. Section 5 completes the language implementation by treating both the KALA syntax definition and the assimilation of KALA code into Java code for Reflex. Section 6 evaluates our solution by considering both an extension to KALA, and a case of interaction with another DSAL. Section 7 discusses previous, related and future work. Section 8 concludes.

2 Multi-language AOP and Reflex

This section briefly introduces the necessary background concepts on multi-language AOP and the Reflex AOP kernel.

2.1 Multi-language AOP

In order to be able to define and use different aspect languages, including domain-specific ones, to modularise the different concerns of a software system, we have previously proposed the architecture of a versatile kernel for multi-language AOP [10] and our current Java implementation, Reflex [4]. A versatile AOP kernel supports the core semantics of various AO languages through appropriate structural and behavioural models. Designers of aspect languages can experiment rapidly with an AOP kernel as a back-end, as it provides a high level of abstraction for driving transformation. Furthermore, such a kernel is a mediator between different coexisting AO approaches: it detects interactions between aspects, possibly written in different languages, and provides expressive means for their resolution.

The architecture of an AOP kernel hence consists of three layers (Fig. 1): a transformation layer in charge of basic weaving, supporting both structural and behavioural modifications of the base program; a composition layer, for detection and resolution of aspect interactions; and a language layer, for modular definition of aspect languages. It has to be noted that the transformation layer is not necessarily implemented by a (byte)code transformation system: it can very well be integrated directly in the language interpreter [11]. As a matter of fact, the role of a versatile AOP kernel is to complement traditional processors of object-oriented languages. Therefore the fact that our implementation in Java is based on code transformation should be seen as an implementation detail, not as a defining characteristic of the kernel approach.

2.2 Reflex in a Nutshell

2.2.1 *Architecture:* Reflex is our Java implementation of a versatile kernel for multi-language AOP. As such, it follows the architecture of an AOP kernel (Fig. 1):

• The transformation layer is based on a reflective core extending Java with behavioural and structural reflective facilities. The model of behavioural reflection is based on that presented in [12], and explained in more details next.

• The composition layer ensures automatic detection of aspect interactions, and provides expressive means for their explicit resolution. The composition facilities of Reflex were presented in [6], and later, advanced mechanisms for declarative composition of structural aspects were introduced [7].

• The language layer is based on the MetaBorg approach for unrestricted embedding and assimilation of domain-specific languages [5]. Concrete syntax for the Reflex kernel API

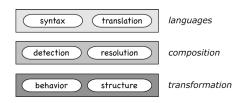


Figure 1 Architecture of a versatile kernel for multilanguage aspect-oriented programming

Q1

Q2

using this approach was presented in [13]. In Section 5 we report on the definition of KALA and its assimilation to Reflex using MetaBorg.

2.2.2 Links: The central abstraction supported at the level of the kernel to drive behavioural transformation is that of explicit links binding a set of program points, called a hookset, to an object implementing the associated action, called a metaobject. A link is characterised by a number of attributes, for example the moment at which metaobjects act (before, after and around), and a dynamically evaluated activation condition. Fig. 2 depicts two links, one of which is not subject to activation, along with the correspondence to the AOP concepts of the pointcut/advice model. The aforementioned links are called behavioural links to distinguish them from structural links, which are used to perform structural actions, as briefly illustrated in Section 6.1 when extending KALA.

A link can therefore be seen as a primitive aspect, that is, a single cut/action pair. Higher-level aspects (a.k.a. composite aspects) typically consist of several such pairs, and may as well include structural primitive aspects (e.g. inter-type declarations).

2.2.3 Hooksets: A hookset is specified by defining predicates matching a reification of program elements, following a class-object structural model similar to that of Javassist [14]: an RPool object gives access to RClass objects, which in turn gives access to their members as RMember objects (either RField, RMethod or RConstructor), which in turn gives access to their bodies as RExpr objects (with a specific type for each kind of expression). These objects are causally connected representations of the underlying bytecode, offering a sourcelevel abstraction over bytecode. Reflex is implemented as a Java 5 instrumentation agent operating on bytecode, typically at load time. During installation of behavioural links, hooks are inserted in class definitions at the appropriate places according to hooksets, in order to provoke reification at runtime, following the protocol specified for each link.

2.2.4 Metaobjects: A metaobject implements the action associated to an aspect. In Reflex it can actually be any standard Java object, whose existence may even precede the actual definition of the link (e.g. System.out can serve as a metaobject for a link). Reflex makes it possible to customise the actual protocol between the base program

 Reflex
 AOP concepts

 metaobject
 advice

 activation
 pointcut

 residue
 residue

 x x x x x
 hookset

Figure 2 Link model and correspondence to AOP concepts

and metaobjects, on a per-link basis. For instance, a call descriptor can specify that the println method of System.out be called passing only the intercepted method name as a parameter.

3 KALA in a Nutshell

In this section we first introduce advanced transaction models (ATMS), via two well-known models. We then present the KALA DSAL for ATMS, illustrating its use with example code for these two advanced transaction models.

3.1 Advanced transaction models

Transactions are the cornerstone of concurrency management in multi-tier distributed systems. Originally designed to provide concurrency management for short and unstructured data accesses to databases; they are however now used outside of this domain. This observation is not new, and significant research has been performed to address the shortcomings of classical transactions through the use of ATMS [15, 16]. An overview of these models is outside of the scope of this paper. Instead we briefly introduce what are arguably the two best-known advanced transaction models: nested transactions [17] and sagas [18]. Nested transactions allow a hierarchically structured computation to be matched to a tree of transactions, while sagas can be used to split a long-lived transaction into a number of shorter steps.

3.1.1 Nested transactions: This model is one of the oldest and arguably the best-known ATMS [17]. It enables a running transaction T to have a number of child transactions $T_{\rm c}$ (as shown in Fig. 3). Each $T_{\rm c}$ can view the data used by T. This is in contrast to classical transactions, where the data of T is not shared with other transactions. $T_{\rm c}$ may itself also have a number of children $T_{\rm gc}$, forming a tree of nested transactions. When a child transaction $T_{\rm c}$ commits its data, these data are not written to the database, but instead it is delegated to its parent T, where it becomes part of the data of T. If a transaction T_x is the root of a transaction tree, that is it has no parent, its data are committed to the database when it commits. Another characteristic of this model is that if a child transaction $T_{\rm c}$ aborts, the parent T is not required to abort, that is when it ends it may choose to either commit or abort.

3.1.2 Sagas: The model of sagas [18] is, next to nested transactions, one of the oldest ATMS and also arguably

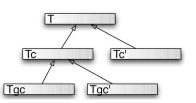


Figure 3 Nested transactions ATMS

one of the most referenced ATMS in the community. Sagas is tailored towards long-lived transactions. Instead of one long transaction T, a saga S splits T into a sequence of subtransactions T_1 to T_n (as shown in Fig. 4). Each subtransaction is a normal classical transaction and this sequence is executed completely before the saga commits. To abort or rollback a running saga S, the currently running sub-transaction T_i is aborted and the work of already-committed transactions T_1 to T_{i-1} has to be undone, as their results have already been committed to the database. To allow this, the application programmer has to define for each sub-transaction T_i a compensating transaction C_i that performs a semantical compensation action. To undo the work of T_1 to T_{i-1} , C_1 to C_{i-1} are ran by the runtime transaction monitor in inverse sequence, that is starting with C_{i-1} .

3.1.3 ACTA formalism for ATMS: In addition to a large amount of advanced transaction models – each addressing a specific subset of the shortcomings of classical transactions – a formalism has been developed for advanced transaction models. This formalism is called ACTA [19]. ACTA allows a wide variety of advanced models to be described formally. An in-depth treatment of ACTA is outside of the scope of this paper. Suffice it to say that ACTA specifications for a given model formally describe properties that are exhibited by transactions in this model.

3.1.4 Towards aspects: From the viewpoint of an application, an ACTA specification can be seen as formally defining the properties of the concern of advanced transaction management. This leads us to aspect-oriented programming. Indeed, transaction management is a well-known aspect, and a significant amount of work has already been done to aspectise transaction management [20–22]. However, none of this work goes beyond classical transactions. Using the ACTA formalism as a base, we have developed a DSAL for ATMS: KALA, which we present next.

3.2 KALA: an aspect language for advanced transaction models

KALA is a DSAL for the domain of advanced transaction models, based on the ACTA formalism. KALA reifies the concepts of the ACTA formal model as statements in the language. Our implementation of KALA targets Java applications: a base Java application can be made transactional, using KALA, with transactions that exhibit



Figure 4 Sagas ATMS

the properties of an advanced transaction model. An in-depth treatment of KALA, the design process and the tradeoffs made is provided in [9]; in this paper, we solely provide a short description of the language using two example program fragments: one for nested transactions and one for sagas.

3.2.1 KALA programs: A KALA program declares transactional properties (discussed below) for a number of transactions based on the life cycle of a given transaction. As is usual in OO programs that use transactions, the life cycle of every transaction coincides with the life cycle of a method [8]. The transaction begins when the method begins, commits when the method ends normally and aborts if the method ends with a specific type of exception. A KALA declaration consists of a signature and body. The signature identifies a method, and therefore a transaction, possibly using wildcards, similar to type and method name patterns in AspectJ [3].

Consider the KALA code shown in Fig. 5. Line (2) is the KALA signature, which identifies the transactional methods. As a result, all data accesses to shared data within these methods (and within methods called by these methods) are included in the transaction. To indicate that instances of a given class contain shared data, that is that they are transactional objects, the class must implement the Resourceable interface. This interface declares one method: getPrimaryKey(), that should return a unique identifier for the object. Note that having to implement this interface implies an incomplete separation of concerns. This is because the implementation has to be done at the base level of the application, and not at the level of the transaction aspect. We address this incomplete separation of concerns in Section 6.1 with an extension to KALA.

In the KALA body, transactional properties are declared for this transaction, and possibly for other transactions. The properties take effect at given times in the life cycle of the transaction: properties can be declared to apply at begin time, commit time and abort time. This is done by placing these declarations, which are KALA statements, in a begin block (<u>6</u>)–(<u>7</u>), commit block (<u>8</u>)–(<u>10</u>) and

util.strategy.Hierarchical.child*() {	<u>2</u>
<pre>alias(parent Thread.currentThread());</pre>	<u>3</u>
<pre>name(self Thread.currentThread());</pre>	$\underline{4}$
<pre>groupAdd(self "ChildrenOf"+parent);</pre>	<u>5</u>
<pre>begin { dep(self wd parent); dep(parent cd self);</pre>	<u>6</u>
<pre>view(self parent); }</pre>	7
<pre>commit { del(self parent);</pre>	<u>8</u>
<pre>name(parent Thread.currentThread());</pre>	<u>9</u>
<pre>terminate("ChildrenOf"+self); }</pre>	<u>10</u>
<pre>abort { name(parent Thread.currentThread());</pre>	<u>11</u>
<pre>terminate("ChildrenOf"+self);} }</pre>	<u>12</u>

Figure 5 KALA code for children in nested transactions

abort block $(\underline{11})-(\underline{12})$, respectively. Outside of these blocks, a number of statements can be placed in the preliminaries $(\underline{3})-(\underline{5})$. We shall talk about the preliminaries later.

Using AOP terminology, KALA is an aspect language of which the join-point model contains method executions; the signatures are the pointcut expressions, and the body constitutes advice. The advice specifies the transactional properties of a set of methods, specified by the pointcut expressions. Furthermore, within those methods reads and writes to Resourceable objects are made transactional. As a result the crosscutting concern of advanced transaction management is aspectised.

3.2.2 Transactional properties: Transactional properties of a method are declared to apply either at begin, commit or abort time. They are taken from the ACTA formal model: views, delegation and dependencies. Each of these properties is reified as a statement in KALA, respectively, view, del and dep statements.

The view property declared in $(\underline{7})$ states that the current transaction, which is a child transaction, can see the data of its parent transaction. This property is established when the transaction begins. The delegation property of (8) states that upon commit, the child transaction delegates its data changes to its parent transaction. This concisely expresses the most important characteristics of nested transactions as discussed previously.

A dependency statement, dep (6), sets relationships between points in the life cycle of two transactions. For example, a dependency can force a transaction to commit if another transaction aborts (the cmd dependency), it can restrict one transaction to start only if another transaction has committed (the bcd dependency), or to start only if another transaction has aborted (the bad dependency). Combinations of dependencies can be used to, for instance, sequence different transactions or trigger the beginning of a transaction. A wide variety of compensating dependencies have been defined in the ACTA formal model, and are available in KALA. We do not discuss these in detail here, instead we refer to [9, 19]. The dependency self wd parent $(\underline{6})$ states that if the parent aborts before this transaction ends, then this transaction will be forced to also abort. parent cd self states that if the parent wants to commit, it has to wait until this transaction has ended.

3.2.3 Naming transactions: Dependencies, views and delegation need to be able to denote the two transactions they affect; therefore there is a need for a variable binding mechanism. Within KALA code, such a binding is known as an alias. An alias is looked up through the use of a global naming service, which is declared using the alias statement ($\underline{3}$). This statement takes as argument the alias

for a transaction, that is the variable name, and a Java expression that evaluates to a key that is used to look up the transaction reference in the name service. This expression, as well as all expressions we mention in the remainder of this section, has access to the actual parameters of the method and to aliases which have already been resolved. Special cases are the alias self, which is always bound to the currently running transaction, and the null transaction, which is the result of a lookup failure. KALA statements that have as an argument the null transaction fail silently.

Adding transactions to the naming service is performed using the name statement, which takes as argument an alias and a Java expression that evaluates to the key for the naming service. In Fig. 5, the current thread is first used as a key to lookup the parent transaction ($\underline{3}$), then to register the current transaction (overriding the binding) ($\underline{4}$) and finally, upon commit or abort, the parent binding is restored ($\underline{9}$),($\underline{11}$). The scope of aliases within a KALA declaration follows the usual lexical scoping rules: aliases obtained in the preliminaries of a declaration are accessible thoughout the remainder of the KALA code for that declaration; aliases placed in begin, commit and abort blocks are only accessible there.

3.2.4 Grouping transactions: KALA provides support for named groups of transactions. A transaction can be added to a group using the groupAdd statement: (5) adds the current transaction to the group of children of the parent transaction. All KALA statements have an overloaded behaviour for groups, for example setting a view from a transaction to a group of transactions implies setting the view to each member of the group. The only non-obvious case is when a group is a destination of a delegation statement. As semantically this has no sense – delegating some changes to a group of transactions – a failure is produced. Note that for conciseness in the remainder of the text, we shall refer to the collection of name, alias and groupAdd statements as naming statements.

3.2.5 Terminating transactions: Because dependencies may refer to transactions that have already ended, it is impossible to perform automatic garbage collection of names and dependency relationships when transactions have ended. Instead the KALA programmer is made responsible for such cleanup operations. This is performed through the terminate statement, which takes as argument a Java expression. This expression is resolved to a name of the transaction or group of transactions to be collected. Termination of transactions can be performed within a begin, commit and abort blocks. For instance, (10) and (12) state that if a nested transaction finishes (by commit or abort), it terminates the group of its child transactions. Note that if a transaction is terminated when it has not yet ended, it is immediately forced to rollback.

3.2.6 Autostarting transactions: An important number of advanced transaction models require that when some properties are satisfied, a new transaction is automatically started. An example is the use of compensating transactions in the Sagas model, which we have discussed above. We term these kinds of transactions secondary transactions. A secondary transaction runs outside of the main control flow of the application, and does not need to be run in order to have a successful completion of the original transaction. KALA provides support for secondary transactions through the autostart statement: it specifies the signature of the method corresponding to the secondary transaction to start in parallel, a list of actual parameters (each of which can be a Java expression), and optionally a nested KALA declaration for this transaction. Autostarts are specified in the preliminaries and their nested KALA code has access to all aliases defined in the preliminaries, following the rules of lexical scope.

An example of an autostart is given in Fig. 6, which shows part of the KALA code for one step of a bank transfer saga. This step performs the actual bank transfer between two bank accounts. The compensating transaction for this transfer $(\underline{13})-(\underline{15})$ is the inverse operation, that is calling the transfer method with the src and dest arguments swapped ($\underline{14}$). The dependencies set in ($\underline{16}$) and ($\underline{17}$) restrict the compensating transaction to run only if the saga rolls back after this step has committed. Without these dependencies in place, the compensating transaction defined in the autostart would immediately start, and run in parallel with the transaction of the top-level KALA declaration, which is not the desired semantics.

3.2.7 Summary: KALA is an expressive aspect language for ATMS because it is the direct realisation of the ACTA formalism; it provides clear advantages over general-purpose aspect languages, such as conciseness, coherent scoping rules and appropriate abstractions corresponding to the domain at stake, among others. Furthermore, it is a non-trivial DSAL and therefore a valid case study for the implementation in a DSAL infrastructure.

4 ReLAx: implementing KALA in Reflex

We now enter in more details with respect to the working of KALA and its implementation in Reflex.

Cashier.transfer(Account src, Account dest, int a){	
alias(saga Thread.currentThread());	
autostart(Cashier.transfer($\underline{13}$
Account src, Account dest, int a) <dest, a="" src,=""></dest,>	$\underline{14}$
<pre>{ name(self "CompOf"+saga); });</pre>	15
<pre>begin{ alias(comp "CompOf"+saga);</pre>	
<pre>dep(saga ad self); dep(self wd saga);</pre>	
<pre>dep(comp bcd self); }</pre>	<u>16</u>
<pre>commit{ alias(comp "CompOf"+saga);</pre>	
<pre>dep(comp cmd saga); dep(comp bad saga);}</pre>	$\underline{17}$

Figure 6 KALA code for a step in a bank transfer saga

4.1 Operational description of KALA

Generally, transactions are managed at runtime by a component known as a transaction processing monitor (TP monitor), whose task is to manage concurrent accesses to shared data: individual transactions notify the TP monitor of their intent to read or write shared data, and the TP monitor allows or disallows these accesses to prevent race conditions.

KALA is no exception to this rule. KALA works in close cooperation with a TP monitor, called ATPMos [8]. ATPMos was specifically developed for advanced transaction models and is also based on the ACTA formalism. At runtime, beyond the normal tasks of a TP monitor, ATPMos keeps track of dependencies and view relationships and is able to perform delegation between transactions; it also provides the naming services required by KALA (naming, grouping and termination). A detailed discussion of ATPMos is outside the scope of this paper (more information is in [8]).

At each point in the life cycle of a transaction, the responsibilities of KALA therefore are: to instruct ATPMos to place dependencies and views, to perform delegation and termination, and to coordinate with ATPMos to ensure that dependencies are met. While a transaction runs, KALA informs ATPMos of all reads and writes to shared data, before they are performed. Autostarts are entirely managed by KALA; ATPMos provides no specific support for them: it sees them as normal transactions. The flow chart in Fig. 7, discussed below, outlines how KALA works.

4.1.1 Preliminaries: First, general setup is performed: obtaining a unique transaction identifier from ATPMos, and setting up the alias environment, which keeps bindings for aliases. The environment is initialised with the binding of self to the obtained transaction identifier, as well as with the bindings of formal parameters of the transactional method (as specified in the KALA code) to their actual values. Alias environments can be nested: if a lookup fails in an environment, it is performed in the parent, if present.

Next, the naming statements of the preliminaries are executed. As a rule, all naming is performed at the beginning of a phase, in the sequence of the statements in the KALA code. Recall that alias statements add bindings from names to transaction or group identifiers in the alias environment, name statements add these bindings to the naming service of ATPMos and groupAdd statements add transaction identifiers to the grouping service of ATPMos.

Finally, for each autostart statement a thread is defined that calls the method specified in the autostart statement. This transactional method is parameterised by the KALA body nested in the autostart, overriding

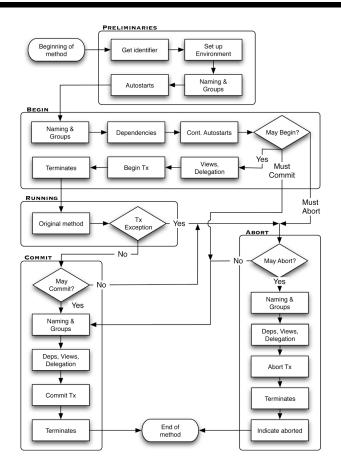


Figure 7 Flow chart of a KALA transaction

any other KALA declarations for that method. Furthermore, the current alias environment is given as a parent environment of the created transaction: this allows the KALA declarations in the autostart to refer to aliases defined in the enclosing KALA definition. The autostart thread is started, and allowed to run until its preliminaries are finished. This allows for the registration of a global name that can be used in the enclosing KALA code, such as in Fig. 6, where the autostart of a saga registers itself with a name, which is then looked up in the begin and commit blocks of the enclosing KALA definition.

4.1.2 Begin: In the begin phase, a nested alias environment is created, and naming operations are performed. Then, dependencies are set in ATPMos, as they may impact the begin of an autostart or of the current transaction. For instance, in Fig. 6, the autostart is a compensating transaction that may not begin unless this transaction has committed and the saga aborts, which is specified both in the begin and abort blocks. After dependencies have been set, the autostarts are allowed to proceed with their begin phase.

At this point, ATPMos is asked if, according to the dependencies currently placed on this transaction, it may begin; otherwise, this call blocks. An example of this is the case of a compensating transaction in a saga (Fig. 6). This is because the compensating action should only be performed when the saga aborts. The call to ATPMos may finally return with three possible values (Fig. 7); the transaction may be allowed to begin, or it may be immediately forced to commit or to abort. The latter two cases occur if the dependencies currently placed require immediate commit or abort of the method. The compensating transaction mentioned above is such a case: if the overall saga has committed, it will never need to run, and therefore has to immediately abort. If the transaction is allowed to begin, views are set and delegation is performed, ATPMos is informed that the transaction is about to begin, and termination is performed. If the transaction must commit or abort, control flow proceeds in the corresponding phases.

4.1.3 *Running:* The running phase of the transaction corresponds to running the code of the method, that is the application logic, but with an interception of all getters and setters of transactional objects. The interception calls ATPMos to inform it that this shared data are going to be read or written. This call may block, in order to prevent race conditions, and may throw a transactional exception, for example in case that a deadlock needs to be broken. If such an exception is thrown, either by ATPMos, or by the application logic, the control flow proceeds with the abort phase.

4.1.4 Commit: The commit phase starts with a choice point for the enforcement of dependencies, similar to the choice point in the begin phase. If the transaction may commit, the actions are straightforward; the only difference with the begin phase is that dependencies are set after the choice point, because they are considered to hold only if the transaction actually commits. If it must abort, control flow proceeds with the abort phase.

4.1.5 Abort: The abort phase is mostly identical to the commit phase. There are two differences, which we discuss here. First, if the transaction is forced to commit because of a dependency, control flow does not proceed to the beginning of the commit phase, but it skips the choice point. This is to avoid loops if a transaction is both forced to abort and forced to commit because of conflicting dependencies. Although such a conflict might be a bug in the specification, we have chosen to let the transaction end instead of letting the application loop endlessly [8]. Second, a transactional exception is thrown to the caller of the method at the end of the phase. This is done to inform the caller that this transaction ended in an abort, that is that the work expected of this method was not performed successfully. Note that the caller may also be a transactional method, and hence will also abort, unless the exception is caught by the application logic.

4.2 Reflex definitions for KALA

Having discussed the operational description of KALA, we now give an overview of how this is implemented using Reflex. For the sake of simplicity, we consider a KALA program that only contains one KALA declaration. This discussion can however straightforwardly be generalised to programs with multiple KALA declarations.

4.2.1 Declaration links: We consider one primitive KALA aspect per KALA declaration. The cut of a KALA aspect is defined by the method signature of the declaration. In terms of execution points, this corresponds to a Reflex hookset (Fig. 8*a*), matching the execution of the methods specified by the pattern. The action of a KALA aspect occurs around the specified methods, and is implemented in a Java object, called a Demarcator. There is one Reflex link per KALA declaration, binding the hookset to the demarcator, and specifying the information that must be passed at runtime: the name of the method and its actual parameters (Fig. 8).

4.2.2 Demarcator: The runtime behaviour of KALA programs is implemented in the demarcate method of a Demarcator. This method is generic for all KALA programs: it just ensures the correct control flow, following Fig. 7, interacting with ATPMos. Actions that are specific to KALA programs are delegated to a number of KALA configuration objects that reify KALA statements and interpret them, as discussed next. There is one demarcator per KALA declaration: a demarcator is instantiated with a number of configuration objects, as well as with the list of formal parameters of the transactional method. A Demarcator is reentrant, that is it is shared between all running instances of a given KALA declaration.

4.2.3 Configuration objects: There are three categories of configuration objects, corresponding to different KALA statements:

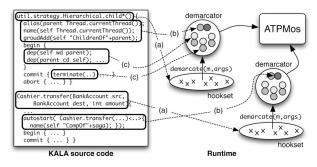


Figure 8 *Mapping of KALA declarations to runtime objects* There is one link per KALA declaration

a Method signatures are mapped to hooksets

b Demarcators are parameterised by configuration objects reifying KALA statements (a pair for preliminaries)

c One for each block

They are given control upon transactional method executions, and interact with $\ensuremath{\mathsf{ATPMos}}$

• Transactional properties are a simple reification of dependencies, views and delegation statements as structured data. A KProps object is a triplet of bi-dimensional string arrays, one per kind of property. For instance, the statement dep(self wd parent) is represented as an array {`self', `wd', `parent'}, within the array of dependencies. The actual interpretation of these values consists in looking up the identifiers in the alias environment, then calling ATPMos to set the property (if a group is involved, the property is set for each member of the group). Lookup failures are reported as errors and no action is taken.

• Naming evaluators are objects interpreting a number of naming and termination statements. Naming and termination statements are not pure data, they include expressions that need to be evaluated at runtime, including identifiers that must be looked up in the alias environment. Therefore a set of naming and termination statements is represented as a dedicated Java class implementing their expressions. This class is a subclass of NamingEval, which defines generic evaluation and lookup mechanisms.

• Autostarts are represented as runnable objects, instances of a subclass of AStart, whose run method calls the method indicated in the autostart statement. The values of the arguments to this method call are looked up in the alias environment. Furthermore, the AStart object sets the Demarcator object of the method that it calls to a new metaobject. This new object is configured by the nested KALA declaration of the autostart and the alias environment it contains has as parent the current alias environment.

A Demarcator is initialised with four pairs of configuration objects, one for each of the sections of a KALA declaration (Fig. 8): a naming evaluator and autostarts for the preliminaries (b), and for begin, commit and abort blocks a naming evaluator and a transactional properties object (c). Fig. 9 shows the install method of the base configuration class used for ReLAx: given all the above parameters, the method creates the demarcator (<u>19</u>) and the link binding the given hookset to the demarcator (<u>20</u>). Link attributes, like control, scope, etc., are then set (<u>21</u>), before the link is installed (<u>22</u>).

class ReLAxConfig extends ReflexConfig {	
void install(Hookset hs, String[] formals, <u>18</u>	
NamingEval p_nt, AStart[] as, NamingEval b_nt,	
KProps b_props, NamingEval c_nt, KProps c_props,	
NamingEval a_nt, KProps a_props) $\{$	
Demarcator d = new Demarcator(formals, p_nt, as, 19	
<pre>b_nt, b_props, c_nt, c_props, a_nt, a_props);</pre>	
BLink demarcate = Links.get(hs, d); <u>20</u>	
demarcate.setControl(Control.AROUND); <u>21</u>	
demarcate.install(); } } 22	

Figure 9 Method of the configuration class that installs a link for a given reified KALA declaration

4.2.4 Transactional objects: In addition to the above, KALA includes a secondary aspect: that of intercepting executions of getter and setter methods of classes that implement the Resourceable interface. This aspect is implemented as a single link, binding a hookset matching the above executions to other methods of the Demarcator (preWrite and preRead). These methods simply inform ATPMos of reads and writes to shared data, as discussed previously. Because these methods are stateless and reentrant for all KALA programs, the link is installed only once, when the first KALA program is being woven.

5 Definition and assimilation of KALA

After this informal discussion of both the operational semantics of KALA and the way it is supported in Reflex as a framework, we present how the actual KALA language is defined in our infrastructure. This includes the concrete syntax definition, as well as the automatic transformation of a KALA program into Reflex configuration code in plain Java (a process called assimilation).

5.1 Declarative syntax definition

The syntax definition of KALA is performed using SDF, a modular syntax definition formalism [23]. Fig. 10 shows the syntax definition of KALA in SDF: it is defined as an SDF module importing the Java 5 syntax as well as a module for pattern syntax (taken from the SDF definition of AspectJ [24]), shown in line (23). SDF productions are declared in the reverse manner from the traditional BNF

module Kala imports Java-15-Prefixed Pattern	<u>23</u>
exports context-free syntax	
KDecl* -> CompilationUnit	$\underline{24}$
FQMPattern KBody -> KDecl	$\underline{25}$
"{" Prelim? BeginBlock?	
CommitBlock? AbortBlock? "}" -> KBody	<u>26</u>
PrelimStm* -> Prelim	27
"begin" "{" BlockStm* "}" -> BeginBlock	<u>28</u>
"commit" "{" BlockStm* "}" -> CommitBlock	<u>29</u>
"abort" "{" BlockStm* "}" -> AbortBlock	<u>30</u>
AStartStm -> PrelimStm	$\underline{31}$
NamingStm -> PrelimStm	32
NamingStm -> BlockStm	<u>33</u>
DepStm -> BlockStm	$\underline{34}$
ViewStm -> BlockStm	$\underline{35}$
DelStm -> BlockStm	36
TermStm -> BlockStm	37
"autostart" "(" MethSig ASActuals	
KBody ")" ";" -> AStartStm	38
"alias" "(" KBinding ")" ";" -> NamingStm "name" "(" KBinding ")" ";" -> NamingStm	<u>39</u>
"name" "(" KBinding ")" ";" -> NamingStm	<u>40</u>
"groupAdd" "(" KBinding ")" ";" -> NamingStm	<u>41</u>
"dep" "(" JavaId JavaId JavaId ")" ";"-> DepStm	<u>42</u>
"view" "(" Min? JavaId JavaId ")" ";" -> ViewStm	$\underline{43}$
"del" "(" JavaId JavaId ")" ";" -> DelStm	$\underline{44}$
"terminate" "(" JavaExpr ")" ";" -> TermStm	<u>45</u>
JavaId JavaExpr -> KBinding	46

Figure 10 Syntax definition of KALA in SDF

notations, as illustrated in Fig. 10 where (<u>24</u>) states that a number of KALA declarations are valid as a CompilationUnit non-terminal. This non-terminal is the root of the Java language SDF definition, therefore we are actually extending the Java language with the KALA syntax. Note that although this allows Java and KALA code to be mixed in one file, the KALA assimilator presented below only processes KALA code.

A KALA declaration consists of a fully qualified method pattern followed by a body (25); a KBody is made up of four optional sections (26): preliminaries, begin block commit block, and abort block. Preliminaries are a list of PrelimStm (27), while blocks are made up of BlockStm (28)-(30). A PrelimStm can be either an autostart (31) (defined on line (38)), or a naming statement (32). A naming statement is also valid as a BlockStm (33), along with dependency, view, delegation and termination statements (34)-(37). A naming statement can either be an alias (39), a name (40) or a groupAdd (41). These statements include binding expressions, binding a Java identifier to an expression (46). Dependency, view, delegation and termination statements also make use of the imported Java non-terminals JavaId and JavaExpr (42)-(45).

The KALA syntax definition is very compact and declarative, thanks to the SDF notation. We have only omitted a few lines of details such as the method patterns. It is also modularly extensible, as will be illustrated in Section 6.1.

5.2 Reflex code generation

With the SDF definition above, the MetaBorg toolset generates a parser for KALA that produces an abstract syntax tree in the ATerm format [25]. The actual AST nodes that are produced for the non-terminals of the grammar are specified using constructor declarations, omitted here for conciseness. The AST is then processed by an assimilator defined declaratively using the Stratego language [26]. By defining assimilation rules, KALA declarations are converted into Reflex configuration code, in plain Java.

5.2.1 Assimilating declarations: Fig. 11 shows the main assimilation rule, which deals with KALA

AssimKDecl :	<u>47</u>
<pre>KDecl(meth, KBody(prelim, begin, commit, abort)) -></pre>	
<pre>[Hookset ~hs = ~<assimmethsig> meth ;</assimmethsig></pre>	48
<pre>String[]</pre>	<u>49</u>
NamingEval ~pre-nts = ~ <assimnts> prelim;</assimnts>	<u>50</u>
AStart[] ~as = ~ <assimastarts> prelim;</assimastarts>	51
NamingEval ~b-nts = ~ <assimnts> begin;</assimnts>	$\underline{52}$
<pre>KProps ~ ~b-props = ~<assimprops> begin;</assimprops></pre>	53
<pre>//same for commit and abort blocks</pre>	
this.install("hs, "formals, "pre-nts, "b-nts,	54
<pre>~ "b-props, ~c-nts, ~c-props, ~a-nts, ~a-props);]</pre>	1
where <newname> "hs" => hs</newname>	55
; // etc. for all variable names	

Figure 11 Rule for assimilating a KALA declaration

q

declarations. An assimilation rule has a name (47), and specifies how a term (AST node) matching the pattern on the left-hand side is transformed into the right-hand side. We make use of the embedding of Java within Stratego, so the result of the transformation is directly written in Java code between the | [and] | separators [5]. Within this block, metavariables are referred to using the ~ escape. A where clause (55) can be specified for applying further rules to some elements and bind them to variables which can be used in the right-hand side of the rule.

The assimilation rule of a KALA declaration generates the hookset, the formal parameters array, and the configuration objects that are needed to create the corresponding link. Then the install method of Fig. 9 (<u>18</u>) is called (<u>54</u>). These statements are inserted in the initReflex method of a class extending ReLAxConfig (Fig. 9). A configuration class is instantiated and called at startup in order to perform the necessary link definitions. We generate one configuration class per KALA source file. A single source file can of course contain more than one declaration, resulting in a Reflex configuration class that installs more than one parameterised link.

5.2.2 Assimilating parameters: The different configuration objects in Fig. 11 are denoted by an identifier in order to refer to them when calling the install method (54). To ensure hygiene, identifiers are automatically generated by Stratego. This is why the hookset variable in (48) is the metavariable Ths, which is determined in the where clause of the rule, which applies the <newname> utility rule to the 'hs' symbol (55). The result of this transformation is then bound to the variable we use in the Java code. This means Stratego will generate hookset variable names hs_0, hs_1 etc., as needed.

Line (<u>48</u>) specifies that the right-hand side of the assignment for the hookset is obtained by applying the AssimMethSig rule to the meth term (the AST node representing the method signature). The list of formal parameters of the method is also obtained by applying a rule to this same term (<u>49</u>). Following this, the eight configuration objects (Section 4.2) needed are obtained via application of dedicated rules: the preliminary naming statements (<u>50</u>), the autostart objects (<u>51</u>), the naming and termination statements of the begin block (<u>52</u>), its transactional properties (<u>53</u>) etc.

5.2.3 Assimilating properties: Statements that deal with transactional properties – that is dependencies, views and delegation – are assimilated into a configuration object KProps (Fig. 12). A KProps object is a bi-dimensional array of strings, as explained in Section 4.2. The creation of this array is shown in (56); the content of each column in this configuration object is obtained via applying other assimilation rules, one for each type of property: dependencies (57), views (58) and delegation (59). The use

AssimProps :	
stms ->	
<pre> [new KProps(new String[][]{~deps },</pre>	<u>56</u>
<pre>new String[][]{~views},</pre>	
new String[][]{~dels })]	
<pre>where <try(filter(assimdep))> stms => deps</try(filter(assimdep))></pre>	<u>57</u>
; <try(filter(assimview))> stms => views</try(filter(assimview))>	<u>58</u>
; <try(filter(assimdel))> stms => dels</try(filter(assimdel))>	<u>59</u>
AssimDep :	<u>60</u>
<pre>DepStm(Id(src), Id(dep), Id(dest)) -></pre>	
var-init [{ "~src", "~dep", "~dest" }]	<u>61</u>
// similar for views and delegation	

Figure 12 Rule for assimilating transactional properties

of the try and filter strategies ensures that the rule is applied to all terms (the statements) and that the process goes on if a term does not match. Fig. 12 shows the assimilation rule for dependencies ($\underline{60}$): if a statement is a dependency, it is assimilated into a variable initialiser with the three corresponding values (source, dependency and destination) ($\underline{61}$).

5.2.4 Assimilating naming and termination: Naming and termination are more complex statements to assimilate (Fig. 13), because they directly relate to the scope of identifiers in KALA. For each part of a KALA declaration (preliminaries, begin, commit and abort), a NamingEval object is created and passed as a parameter to the Demarcator (recall Section 4.2) (62). A naming evaluator has two methods, evalNaming and evalTerm, which are filled in with statements generated by the assimilation of naming (63) and termination (64), respectively. The application of these assimilations is defined in the where clause of the main assimilation rule (65)(66).

As an example, Fig. 13 shows the case of a name statement (the operation is similar for alias and groupAdd). The generated statement is a call to the nameOp method defined in the superclass NamingEval,

AssimNTs :	
stms ->	
<pre>[new NamingEval(){</pre>	<u>62</u>
void evalNaming(KALAEnv e,TxManager t){~n_stms}	<u>63</u>
void evalTerm(KALAEnv e,TxManager t){~t_stms}}]	<u>64</u>
<pre>where <try(filter(assimnaming))> stms => n_stms</try(filter(assimnaming))></pre>	<u>65</u>
; <try(filter(assimterm))> stms => t_stms</try(filter(assimterm))>	<u>66</u>
AssimNaming :	
NameStm(KBinding(Id(id), expr)) ->	
<pre>[this.nameOp(e, t, "~id", ~expr_ok);] </pre>	<u>67</u>
<pre>where <topdown(try(lookupid))> expr => expr_ok</topdown(try(lookupid))></pre>	<u>68</u>
<pre>// similar for alias and groupAdd statements</pre>	
AssimTerm :	
TermStm(Term(expr)) ->	<u>69</u>
<pre>[this.terminateOp(e, t, ~expr_ok);] </pre>	
<pre>where <topdown(try(lookupid))> expr => expr_ok</topdown(try(lookupid))></pre>	
LookupId :	
ExprName(Id(id)) -> [e.lookup("~id")]	<u>70</u>

Figure 13 Rules for assimilating naming and termination

which takes as a parameter the current environment and transaction manager, the name to bind, and the expression to which the name should be bound (<u>67</u>). Note however that the expression is processed in order to replace all occurrences of identifiers with a lookup for the identifier in the alias environment (<u>68</u>). This is because a naming statement can include aliases and formal parameters of the method (recall Section 3.2); these names are not valid in the generated Java method, so they are transformed into an alias environment lookup expression (<u>70</u>). The assimilation of a termination statement is very similar (<u>69</u>).

6 Evaluation

In this section we evaluate the benefits of our infrastructure by considering an extension to the KALA language, and discussing a scenario of composition of KALA with another DSAL for concurrency management.

6.1 Extending KALA

We first illustrate the extensibility of our implementation by considering a simple extension to the KALA language. Recall from Section 3.2 that the identification of transactional objects is made explicitly by the programmer: classes of transactional objects must implement the Resourceable interface, which declares a getPrimaryKey() method. This method returns a unique identifier for a transactional object.

The extension we consider here is to provide transactional declarations in KALA, such as:

```
transactional *Data;
```

to specify that all classes whose name ends with Data should be made transactional, automatically. If a class of transactional objects already implements a method that can serve the purpose of getPrimaryKey, this can be specified:

```
transactional *Data (getID);
```

The getID method will be called by a generated getPrimaryKey method, which therefore just serves as an adapter for the resourceable protocol on which KALA relies.

In the following, we first give the syntax of this extension, then describe how to operationally implement the transformation with Reflex. Finally, we describe the assimilation of the language extension with Stratego. This example illustrates the conciseness and modularity of DSAL extensions.

6.1.1 Syntax definition: The syntax extension is very concise, as illustrated in Fig. 14. A new SDF module extending the KALA module of Fig. 10 is defined ($\underline{71}$): it

module KalaT imports Kala exports context-free syntax	<u>71</u>
"transactional" TypePattern	
PKMethod? ";" -> KDecl	72
"(" JavaId ")" -> PKMethod	73

Figure 14 SDF module extending KALA with transactional declarations

simply gives an alternative production for the KalaDecl non-terminal, which corresponds to transactional declarations (72). Classes are identified by a type pattern, which is a non-terminal inherited from the Pattern module used for the standard KALA language (and which comes from the SDF of AspectJ [24]). Optionally, the primary key method is specified, as a Java identifier (73).

6.1.2 Operational description: For classes matching the type pattern, Reflex must add the Resourceable interface, and if so specified, generate the standard primary key method that calls the existing one. Both steps are easily implemented using the structural abilities of Reflex [4]. A structural link is defined, binding a class selector that matches classes according to the given type pattern to a metaobject that performs the operations above. The implementation of TrAdd is straightforward (Fig. 15): if given a non-empty string when created, the metaobject builds a string representing the source code of the primary key method to add ($\underline{74}$). The action of the metaobject, defined in handleClass simply consists of adding the resourceable interface ($\underline{75}$) and, if necessary, the generated method ($\underline{76}$).

6.1.3 Assimilation: The assimilation of the KALA extension is also defined modularly and concisely. A new Stratego module importing the KALA assimilation module defines an alternative assimilation rule for KALA declarations (Fig. 16). The parse tree node corresponding to a transactional declaration is TransDecl (77). The assimilation consists in first creating the class selector corresponding to the type pattern (78), and then creating a structural link with the class selector and a TrAdd metaobject created with the primary key method name (79). Finally, the structural link is installed (80).

6.2 Composing KALA

We now illustrate a major advantage of using a versatile kernel for multi-language AOP as discussed in Section 2.1:

Figure 15 Implementation of the TrAdd metaobject

AssimKDecl :	
TransDecl(type, Some(PKMethod(Id(x)))) ->	<u>77</u>
<pre> [ClassSelector ~cs = ~<assimclasssel> type ;</assimclasssel></pre>	<u>78</u>
<pre>SLink ~sl = Links.get(~cs, new TrAdd("~x"));</pre>	<u>79</u>
<pre>~sl.install();] </pre>	80
<pre>where <newname> "cs" => cs; <newname> "sl" => sl</newname></newname></pre>	

Figure 16 Rule for assimilating transactional declarations

the detection and resolution facilities provided to handle interactions between aspects defined in different languages. Aspect composition is a multi-faceted issue, and our objective here is not to cover it exhaustively; in-depth discussion of aspect composition in Reflex can be found in [6, 7].

In previous work, a library for concurrent programming providing the sequential object monitor (SOM) abstraction was proposed [27]. SOM is implemented as a Java library, and also has a small DSAL for configuring it. With SOM, one can specify which objects have to be turned into monitors, and in addition specify a scheduler that has complete control over the scheduling strategy of concurrent requests over the monitor it is associated with. SOM presents several advantages over hand coding this functionality, in particular with regard to modularity and efficiency. A SOM specification in the DSAL is very simple:

schedule: BufferData with: GetPriority Scheduler;

This specification ensures that (non-thread safe) BufferData objects are turned into object monitors whose scheduling policy gives priority to get requests (in addition to ensuring the usual conditional synchronisation of put and get requests on the buffer).

Both KALA and SOM can be used in a single application, if there is no interaction. Here by interaction we mean a shared join point. Basically, this refers to the fact that it is erroneous to have an object being both a transactional object from the KALA point of view, and an object monitor from the SOM point of view. This is because both aspect languages, although with a different focus and scope, deal with concurrency. Note that a similar observation has also been made by Kienzle and Guerraouis [20].

Suppose the above SOM aspect is defined in a file buf.som, and a KALA program including the transactional declaration of (1) is defined in a file data.kala. When run, since BufferData actually matches both the SOM aspect and the type pattern of the transactional declaration of KALA, Reflex detects and reports this interaction to the user when weaving on the get and put methods:

[WARNING] don't know how to compose on BufferData.get():

- SOM (buf.som, line 1)
- KALA (data.kala, line 1).

[WARNING] composing arbitrarily (sequence).

...weaving goes on...

The programmer is therefore informed of the interaction, and can decide which measure to take. In the case of SOM and KALA, as we said, it is semantically incorrect to have both apply to the same objects, although they can co-exist in an application. Reflex makes it possible to declare a mutual exclusion between links [6], that can result either in a warning or in an error. In the case of an interaction between any link coming from KALA and any link coming from SOM, an error should occur. This declaration can be put for example in a separate configuration class, in order to avoid modifying both KALA and SOM aspect definitions.

The code for this is shown in Fig. 17. It first creates a selector matching all links resulting from the assimilation of a KALA aspect (81). This is done by introspecting the LANG property of a link $(\underline{82})$ (Links can have arbitrary properties. A usage of these properties is precisely to tag links with information related to the DSAL program that generated them, such as language name and source code location. We have chosen not to present these features here for the sake of clarity and brevity of the assimilation code). The same is done for matching all links resulting from a SOM declaration (83). Finally, a composition rule is declared $(\underline{84})$ -($\underline{85}$): it ensures that any interaction between a SOM link and a KALA link is interpreted as an error, hence stopping the weaving process with the given error message, in addition to the information related to the interaction:

- [ERROR] forbidden interaction on BufferData.get():
 - SOM (buf.som, line 1)
- KALA (data.kala, line 1).
- -> SOM and KALA cannot affect the same objects

LinkSelector kalaLinks = new LinkSelector(){ public boolean accept(Link 1){	<u>81</u>
<pre>return l.getProperty(Reflex.LANG).equals("KALA");}};</pre>	<u>82</u>
<pre>LinkSelector somLinks = /* similar */;</pre>	83
Rules.declareError(kalaLinks, somLinks,	84
"SOM and KALA cannot affect the same objects");	<u>85</u>

Figure 17 Error declaration when KALA and SOM links interact

12

In this scenario, the programmer is therefore left with the alternative of modifying the cut of the aspects in order to ensure that they do not interact.

6.3 Benefits of the infrastructure

This section highlights the main benefits of our infrastructure for DSALs:

• Versatile weaving facilities – The reflective core of Reflex offers generic facilities for both structural and behavioural aspects, with both expressive cuts and actions. The fact that all constituents of an aspect are first-class entities (objects) brings a lot of benefits [28], some of which have been used in the implementation of KALA: a KALA aspect definition is parameterised by both its cut and the parameters used for the explicit instantiation of the demarcator; the demarcator controlling an autostart method is dynamically set to the demarcator of the enclosing definition; and the resourceable aspect is programmatically deployed upon the first definition of a KALA aspect.

• Extensible language definition – The language facilities of MetaBorg combine very well with the versatility of Reflex, since it is possible to define concisely, declaratively and modularly, both DSALs and extensions to them. In addition, although we have not illustrated this feature here, MetaBorg supports actual embedding of languages within a host language [5]. This means that for example KALA code can be embedded within Java code.

• Composition support – The composition facilities of Reflex represent a major motivation for using this platform to implement DSALs, because it ensures that DSALs can be used in conjunction with other aspect languages, domain-specific or not. The fact that Reflex automatically detects interactions, reports on them and offers expressive means for their resolution is crucial for AOP in general, and multi-language AOP in particular.

We admit that our infrastructure is certainly not as efficient as agressively optimised compilers like *abc* [29]. Nevertheless, recent performance evaluations of AOP systems [11] show that Reflex performs really well compared to other dynamic aspect systems, which makes it a reasonable platform from this point of view. Also, the conciseness of language definitions and extensions makes it more suitable for rapid language prototyping and validation of ideas, because less burden is placed on the programmer than that of extending a full compiler infrastructure.

6.4 Advantages over a code translator + AspectJ combination

We have also considered a concrete case of implementing KALA using a general-purpose aspect weaver such as AspectJ [3] combined with a standalone parser and code

generator tool. If we reflect on such an implementation we see three elements where it would fall short.

Firstly, building DSAL support on top of AspectJ requires more than just the use of separate parser and code translator as a preprocessor. The detection, notification and resolution of composition problems at the level of the domain of the DSAL requires an integration between the code translator and the weaver, which such a preprocessor approach does not have.

Secondly, AspectJ lacks features required for the transactional keyword we discussed in Section 6.1. Concretely, the TrAdd metaobject illustrated in Fig. 15 performs an inter-type declarations which is not possible in AspectJ: the introduction of the getPrimaryKey method. This is because this kind of inter-type declaration is not declared to apply on a class, but on a type pattern. AspectJ only allows type names to be used as the target of such an inter-type declaration.

Thirdly, AspectJ is not a suitable weaver here because it has insufficient composition support [6]. For example, it does not provide us with the possibility to prohibit the weaving of different aspects on one join-point, which we have demonstrated in Section 6.2.

In conclusion, we can say that if we wanted to implement KALA using AspectJ combined with a standalone parser and code generator tool, this would not be possible. On the one hand, this is due to the lack of integration between AspectJ and the parser and code generator, and on the other hand due to features missing in AspectJ.

7 Discussion

7.1 Previous work

The motivation for a versatile AOP kernel was first presented in [10], and the first account of Reflex as a kernel for multilanguage AOP was reported in [4]. Although a first attempt at the language layer of the kernel was included, the only languages supported in Reflex were AspectJ and SOM [27]. SOM indeed features a very limited DSAL because it is only used to configure bindings of schedulers implemented in Java, and the implementation of AspectJ was not extensible [30].

Since then, a major shift has been taken with respect to the language layer by working on the integration of MetaBorg, as reported here. An extensible kernel language for Reflex, that is concrete syntax for the Reflex kernel API using SDF plus the corresponding assimilation in Stratego, was proposed in [13]. Here, we have pushed the experimentation on the kernel a step further by studying the support of a fullfledged DSAL. KALA is an interesting DSAL because it has its own specific syntax and scoping rules and, if considering the extension we have presented, requires both behavioural and structural abilities of the kernel.

With respect to KALA, the original proof-of-concept implementation was based on source-code transformation and required a variety of tools to be combined to weave KALA and Java source into one executable. The implementation in Reflex integrates these tools, making the development process using KALA much easier. Considering the time taken, the implementation in Reflex was completed in approximately half a man-month, whereas the original implementation took almost two. In terms of the implementation, we can compare both the syntax definition and the semantics.

In the original implementation the concrete grammar was defined using a vacc-like parser generator, and required 130 lines of code. The SDF definition is four times more compact (32 lines, Fig. 10). Also, the original version suffered from context-sensitive parsing issues for the Java expressions embedded in $\dot{\mathrm{KALA}}$ statements, which required the use of special escape characters. ReLAx does not have this drawback, due to to the many advantages of SDF for parsing 'composite' languages [24]. With respect to semantics, the original source code transformation engine consists of approximately 1200 lines of code, not counting the Java parser used. The ReLAx implementation consists of 150 lines of Stratego rules, and 500 lines of Java code. It not only is half the size of the original implementation but also presents several modularity advantages. First, transformation rules are specified declaratively in Stratego, separately from the actual semantics implementation in Java (Section 5.2). Second, the Java implementation consists of only 25 lines of weaving specification (the Reflex configuration class of Fig. 9), and four classes implementing the whole of KALA as explained in Section 4.2. The demarcator class is the most involved; about 230 lines of code. In contrast to this, the original implementation is an *ad hoc* engine handling weaving- and semantics-related concerns in a mixed manner, making it much less evolvable and understandable.

The current implementation furthermore has several advantages over the previous one. First of all, because Reflex is based on bytecode weaving, the source code of the base program is no longer required, potentially allowing a larger amount of software to be treated, and we are somewhat more protected from changes in the Java language grammar. Second, the current implementation is, as we have shown, modularly extensible, both in terms of syntax and semantics. This is important for future work on KALA. Finally, the fact that Reflex manages composition of aspects written in different languages is a definite plus compared to the previous version. Managing interactions such as between SOM and KALA would have been impossible with the previous version, because it 'blindly' transforms base application code.

7.2 Related work

7.2.1 Transaction management as an aspect: Although transaction management is generally accepted by the AOSD community as being an aspect, only a few papers have been published that treat this subject [20–22]. Furthermore, in two of these papers transaction management is but a minor topic because the main focus of the paper is on persistence [21, 22]. Common to the three papers is that they use AspectJ and aspectise classical transactions only and do not address issues like what happens if a transactional method calls another transactional method. KALA however addresses not only classical transactions, but also a wide variety of advanced transaction models. This allows the above issue to be easily addressed, for example using nested transactions it can straightforwardly be mapped to spawning a child transaction.

The first of the three above papers, by Kienzle and Gerraoui [20], is arguably the best known, using transaction management to evaluate AOP. The same topic is addressed by Soares *et al.* [22]: they build a number of persistence and distribution aspects, which include transaction management and implement a health watcher system first without and afterwards with these aspects. Similarly, Rashid and Chitchyan implement a persistence aspect, which includes a transaction management part [21]. The paper explores whether persistence can be aspectised and if this aspect is reusable for other applications. Remarkably, the conclusions of the last two papers contradict the first: Kienzle and Gerraoui are pessimistic, while Soares *et al.* and Rashid and Chitchyan are optimistic about the use of AOSD for transactions.

Also treating the topics of aspects and transaction management is the recent work of Kienzle and Gélineau [31]. It is however not directly related to our work and the above three papers. This is because it discusses the design and implementation of a TP Monitor using aspects, raising interesting composition issues and not how (advanced) transactions are used by an application.

7.2.2 Extensible aspect languages: Work on extensible aspect languages somewhat relates to ours. Josh [32] is an open AspectJ-like language, which makes it possible to experiment with new means of describing pointcuts and advices. However it does not fit the purpose of multi-language AOP mainly because of its lack of support for aspect composition, as well as the fact that it is not possible to experiment with DSALs whose syntax does not fit the AspectJ feel.

The AspectBench Compiler [29] is an extensible framework for experimenting with new language features in AspectJ. The spirit of *abc* is similar to Josh, but since *abc* is a full compiler, it provides a powerful framework for static analysis. By sticking to AspectJ as the basic language, *abc* presents the inconvenience that both the complexity of

AspectJ and that of a full compiler infrastructure may be overkill for simple extensions. Also, issues in the extensibility of the syntax definition mechanism presently used in *abc* have been reported in [24]. The focus of *abc* is on efficient extensions to AspectJ, rather than on combination of different aspect languages and treatment of aspect composition.

7.2.3 *Platforms for DSALs:* The above projects do not explicitly target multi-language AOP as such, and are therefore only loosely related to our work. As a matter of fact, only a few proposals of platforms for DSALs have been made.

XAspects [33] is a plugin mechanism for DSALs, based on AspectJ [3]. An aspect language is implemented as a plugin generating AspectJ code, while the global compilation process is managed by the XAspects compiler. XAspects suffers a number of limitations, among which the most important are that the XAspects compiler provides no higher-level intermediate abstractions to DSAL implementors, and that composition of aspects is not tackled at all. Furthermore, because AspectJ is a mature and production-quality aspect language with a strong practitioner perspective, it has a limited versatility for the purposes of multi-language AOP: no detection of aspect interactions, restricted means for resolution, it is impossible to define algorithmic cuts, to parameterise aspects, pointcuts and advices etc.

Brichau et al. [34] present an approach to building aspect-specific composable languages with logic metaprogramming. Using the same logic language, aspects and aspect languages can be composed. The underlying logic facilities are very good for expressing advanced and parameterised aspects, however, the aspect languages do not really shield the programmer from the inherent power of the logic metaprogramming approach: no aspect-specific syntax is provided, aspects are defined in the same logic framework as languages. Issues such as detection of interactions and support for structural aspects are not considered.

Lastly, the work of Kojarski and Lorenz [35] on Pluggable AOP focuses in depth on how two or more DSALs are composed. Their approach considers aspects as mixins to the base code, which allows the aspects to be composed like mixin layers. However, pluggable AOP lacks the DSAL language definition part which we consider required for a complete DSAL infrastructure.

7.3 Future work

Although research on advanced transactions has been dormant for some years, these concepts are becoming more and more relevant with the growth of Web Services and the requirements for composition of Web Services. We are therefore performing research on how KALA can be adapted to best fit this domain.

With respect to the support of DSALs in Reflex, we are in the process of fine tuning a plugin architecture for the seamless integration of Reflex and MetaBorg, addressing issues such as packaging of language implementations, traceability and dynamic combination of aspect languages. We are also designing and implementing a number of domain-specific and general-purpose aspect languages on top of this infrastructure.

8 Conclusions

In this paper we have shown how an infrastructure for DSALs aids in their development. In particular, we have detailed the implementation of KALA, a DSAL for advanced transaction management in the Reflex kernel for multi-language AOP. KALA is a good candidate for this case study because it has its own specific syntax and scoping rules and, in the extended version, requires both behavioural and structural abilities of the kernel in which it is implemented.

Furthermore this paper demonstrates that, while being compact, the implementation is accessible enough that it can be explained in reasonable detail in the scope of a few pages. This is thanks to the use of an appropriate infrastructure, in this case Reflex. In addition to this ease of definition of the language, this infrastructure also provides advantages over a combination of an existing language generator tool with a general-purpose aspect language such as AspectJ [3]. Reflex provided for detection, notification and resolution of composition problems at the level of the domain, including the ability to prohibit weaving at a given join point. Additionally, Reflex provides a number of technical features that AspectJ lacks, which are discussed in detail in Section 6.4.

We first provided an operational description of KALA and gave an overview of its implementation over Reflex as a generic object parameterised by a collection of configuration objects. This illustrates an important benefit of using an infrastructure like Reflex, which is the use of generic facilities for aspects, where all constituents of an aspect are first-class objects. We then described how KALA programs are translated into the required configuration objects, giving the full KALA syntax definition and an overview of how code generation is performed, using SDF and Stratego. We have finally shown some additional benefits of using Reflex over writing a domain-specific weaver from scratch: (a) ease of making modular extensions to the language, and (b) built-in support for the automatic detection and explicit resolution of interactions between aspects written in different languages.

This brings us to the conclusion that the use of an appropriate infrastructure for DSALs, such as Reflex, gives

www.ietdl.org

a number of invaluable assets to the aspect language developer: ease of implementation, ease of extension and effortless support for composition. Using such an infrastructure enables a faster development cycle of DSALs and allows them to coexist within one application, thereby removing the most important impediments to the re-emergence of DSALs in the aspect community.

Availability: ReLAx is available on the PLEIAD website: http://pleiad.dcc.uchile.cl/relax

9 Acknowledgments

Thanks to Martin Bravenboer for his support with MetaBorg, and to Carlos Noguera, Nicolas Pessemier and Guillaume Pothier for their invaluable feedback on drafts of this paper. Éric Tanter is partially funded by FONDECYT project 11060493 and 1090083, Johan Fabry is partially funded by FONDECYT project 1090083.

10 References

[1] MENDHEKAR A., KICZALES G., LAMPING J.: 'RG: a case-study for aspect-oriented programming'. Technical Report SPL97-009P9710044, Xerox PARC, February 1997

[2] IRWIN J., LOINGTIER J.-M., GILBERT J.R., *ET AL*.: 'Aspect-oriented programming of sparse matrix code'. Proc. Scientific Computing in Object-Oriented Parallel Environments (ISCOPE'97), 1997 (*LNCS*, **1343**), pp. 249–256

[3] KICZALES G., HILSDALE E., HUGUNIN J., KERSTEN M., PALM J., GRISWOLD W.: 'An overview of AspectJ', in KNUDSEN J.L. (ED.): Proc. 15th European Conf. Object-Oriented Programming (ECOOP 2001), Budapest, Hungary, June 2001 (*LNCS*, **2072**), pp. 327–353

[4] TANTER É., NOYÉ J.: 'A versatile kernel for multi-language AOP', in GLÜCK ROBERT, LOWRY M. (EDS): Proc. 4th ACM SIGPLAN/SIGSOFT Conf. Generative Programming and Component Engineering (GPCE 2005), Tallinn, Estonia, September/October 2005 (*LNCS*, **3676**), pp. 173–188

[5] BRAVENBOER M., VISSER E.: 'Concrete syntax for objects'. Proc. 19th ACM SIGPLAN Conf. Object-Oriented Programming Systems, Languages and Applications (OOPSLA 2004), Vancouver, British Columbia, Canada, October 2004 (ACM SIGPLAN notices, **39**), pp. 365–383

[6] TANTER É.: 'Aspects of composition in the Reflex AOP kernel', in LÖWE W., SÜDHOLT M. (EDS): Proc. 5th Int. Symp. Software Composition (SC 2006), Vienna, Austria, March 2006 (*LNCS*, **4089**), pp. 98–113

[7] $_{\rm TANTER}$ é.: 'Declarative composition of structural aspects'. Technical Report TR/DCC-2006-11, University of Chile, November 2006

[8] FABRY J.: 'Modularizing advanced transaction management – tackling tangled aspect code'. PhD thesis, Vrije Universiteit Brussel, Vakgroep Informatica, Laboratorium voor Programmeerkunde (PROG), July 2005

[9] FABRY J., D'HONDT T.: 'Kala: Kernel aspect language for advanced transactions'. SAC'06: Proc. 2006 ACM Symp. Applied Computing, New York, NY, USA, 2006, pp. 1615–1620

[10] TANTER É., NOYÉ J.: 'Motivation and requirements for a versatile AOP kernel'. 1st European Interactive Workshop on Aspects in Software (EIWAS 2004), Berlin, Germany, September 2004

[11] HAUPT M.: 'Virtual machine support for aspect-oriented programming languages'. PhD thesis, Software Technology Group, Darmstadt University of Technology, 2006

[12] TANTER É., NOYÉ J., CAROMEL D., COINTE P.: 'Partial behavioral reflection: spatial and temporal selection of reification', in CROCKER R., STEELE G.L. JR. (EDS): Proc. 18th ACM SIGPLAN Conf. Object-Oriented Programming Systems, Languages and Applications (OOPSLA 2003), Anaheim, CA, USA, October 2003 (ACM SIGPLAN notices, **38**), pp. 27–46

[13] TANTER É.: 'An extensible kernel language for AOP'. Proc. AOSD Workshop on Open and Dynamic Aspect Languages, Bonn, Germany, 2006

[14] CHIBA S.: 'Load-time structural reflection in Java', in BERTINO E. (ED.): Proc. 14th European Conf. Object-Oriented Programming (ECOOP 2000), Sophia Antipolis and Cannes, France, June 2000 (*LNCS*, **1850**), pp. 313–336

[15] ELMAGARMID A.K. (ED.): 'Database transaction models for advanced applications' (Morgan Kaufmann, 1992)

[16] JAJODIA S., KERSHBERG L. (ED.): 'Advanced transaction models and architectures' (Kluwer, 1997)

[17] MOSS E.B.: 'Nested transactions: an approach to reliable distributed computing'. PhD thesis, Massachusetts Institute of Technology, 1981

[18] GARCIA-MOLINA H., SALEM K.: 'Sagas'. Proc. ACM SIGMOD Annual Conf. Management of Data, 1987, pp. 249–259

[19] CHRYSANTHIS P.K., RAMAMRITHAM K.: 'A formalism for extended transaction models'. Proc. 17th Int. Conf. Very Large Data Bases, 1991, pp. 103–112

[20] KIENZLE J., GUERRAOUI R.: 'AOP: Does it make sense? – the case of concurrency and failures', in MAGNUSSON B. (ED.): Proc. 16th European Conf. Object-Oriented Programming (ECOOP 2002), Málaga, Spain, June 2002 (*LNCS*, **2374**), pp. 37–61

[21] RASHID A., CHITCHYAN R.: 'Persistence as an aspect'. AOSD '03: Proc. 2nd Int. Conf. Aspect-oriented software development, New York, NY, USA, 2003, pp. 120–129

[22] SOARES S., LAUREANO E., BORBA P.: 'Implementing distribution and persistence aspects with AspectJ'. Proc. 17th Int. Conf. Object-Oriented Programming Systems, Languages and Applications (OOPSLA 2002), Seattle, Washington, USA, November 2002 (ACM SIGPLAN notices, **37**), pp. 174–190

[23] VISSER E.: 'Syntax definition for language prototyping'. PhD thesis, University of Amsterdam, September 1997

[24] BRAVENBOER M., TANTER É., VISSER E.: 'Declarative, formal, and extensible syntax definition for AspectJ – a case for scannerless generalized-LR parsing'. Proc. 21st ACM SIGPLAN Conf. Object-Oriented Programming Systems, Languages and Applications (OOPSLA 2006), Portland, Oregon, USA, October 2006, pp. 209–228

[25] VAN DEN BRAND M., DE JONG H., KLINT P., OLIVIER P.: 'Efficient annotated terms', *Softw.: Pract. Exp.*, 2000, **30**, pp. 259–291

[26] VISSER E.: 'Program transformation with Stratego/XT: Rules, strategies, tools, and systems in StrategoXT-0.9'. Domain-Specific Program Generation, June 2004 (*LNCS*, **3016**), pp. 216–238

[27] CAROMEL D., MATEU L., TANTER É.: 'Sequential object monitors', in ODERSKY M. (ED.): Proc. 18th European Conf. Object-Oriented Programming (ECOOP 2004), Oslo, Norway, June 2004 (*LNCS*, **3086**), pp. 316–340

[28] DE FRAINE B., VANDERPERREN W., SUVÉE D.: 'Motivations for framework-based AOP'. Proc. AOSD Workshop on Open and Dynamic Aspect Languages (ODAL 2006), Bonn, Germany, 2006 [29] AVGUSTINOV P., CHRISTENSEN A.S., HENDREN L., *ET AL*.: 'abc: an extensible AspectJ compiler'. Transactions on aspectoriented software development, 2006 (*LNCS*, **3880**), pp. 293–334

[30] RODRÍGUEZ L., TANTER É., NOYÉ J.: 'Supporting dynamic crosscutting with partial behavioral reflection: a case study'. Proc. XXIV Int. Conf. Chilean Computer Science Society (SCCC 2004), Arica, Chile, November 2004, pp. 48–58

[31] KIENZLE J., GÉLINEAU S.: 'AO challenge – implementing the acid properties for transactional objects'. AOSD '06: Proc. 5th Int. Conf. Aspect-oriented Software Development, New York, NY, USA, 2006, pp. 202–213

[32] CHIBA S., NAKAGAWA K.: 'Josh: an open AspectJ-like language', in LIEBERHERR K. (ED.): Proc. 3rd ACM Int. Conf. Aspect-Oriented Software Development (AOSD 2004), Lancaster, UK, March 2004, pp. 102–111

[33] SHONLE M., LIEBERHERR K., SHAH A.: 'XAspects: an extensible system for domain-specific aspect languages'. OOPSLA 2003 Domain-Driven Development Track, October 2003, pp. 28–37

[34] BRICHAU J., MENS K., DE VOLDER K.: 'Building composable aspect-specific languages with logic metaprogramming', in BATORY D., CONSEL C., TAHA W. (EDS.): Proc. 1st ACM SIGPLAN/SIGSOFT Conf. Generative Programming and Component Engineering (GPCE 2002), Pittsburgh, PA, USA, October 2002 (*LNCS*, **2487**), pp. 110–127

[35] KOJARSKI S., LORENZ D.H.: 'Pluggable AOP: Designing aspect mechanisms for third-party composition'. Proc. 20th ACM SIGPLAN Conf. Object-Oriented Programming Systems, Languages and Applications (OOPSLA 2005), San Diego, California, USA, October 2005 (*ACM SIGPLAN notices*, **40**), pp. 247–263