A New Algorithm for Weighted Order Statistics Operations

A. Gasteratos and I. Andreadis

Laboratory of Electronics

Section of Electronics and Information Systems Technology

Department of Electrical and Computer Engineering

Democritus University of Thrace

GR-671 00 Xanthi, Greece

{agaster, iandread}@demokritos.cc.duth.gr

Abstract. A new algorithm suitable for the computation of weighted order statistics operations is presented in this letter. The algorithm is based on local histogram and a successive approximation technique. The successive approximation technique ensures that the result of the weighted order statistics operation is computed in a fixed number of steps, equal to the pixel value resolution. Comparative experimental results are also included. It is shown that the proposed algorithm is faster than the quick sort algorithm for weighted order statistics operations.

EDICS No : SP 2.7.3 Nonlinear Filters (obtained from IEEE Trans. Signal Processing)

1. Introduction

Nonlinear filters are a large family of filters used in signal and image processing [1]. They include well-known filters such as rank order and morphological filters. Rank order filters exhibit excellent robustness properties and provide solutions in many cases where linear filters are inappropriate. The data window elements are sorted in ascending order and the output of the rank order filter with rank *k* is the *k*-th element (*k*-th order statistic). The output of a weighted rank order filter of rank *k* with weights $\{w_1, w_2, ..., w_N\}$ is *k*-th order statistic of the set $\{w_1 \Diamond x_1, w_2 \Diamond x_2, ..., w_N \Diamond x_N\}$, where w_i is a natural number and $w_i \Diamond x_i$ denotes w_i times repetition of x_i .

Algorithms suitable for software implementation are the tree sorts, shell sorts and quick sorts [2]. Several VLSI designs for median filters are studied in [3], where it is stated that for a relatively small pixel value resolution the threshold decomposition technique [4] is probably the best choice. However, implementation of filters capable of handling high-resolution numbers is not practical, since the complexity increases exponentially with both the data resolution and data window size. A bit-sliced algorithm for generalized rank order filtering, suitable for hardware implementation has been proposed in [5]. A fast algorithm for median filtering (running median), based on local histogram, has been presented in [6].

In this paper a new algorithm capable of performing weighted rank order filtering is presented. The proposed algorithm is based on local histogram and a successive approximation technique and it provides an output result in a fixed number of steps, which is equal to the image pixel value resolution. Using the proposed technique any weighted rank order filter can be computed. Also, soft morphological operations can be computed, provided that the required additions/subtractions of the image pixels with the structuring element pixels have been executed before applying the algorithm. Comparative experimental results show that for small image data windows the proposed algorithm is slightly faster than the quick sort algorithm for weighted order statistics filtering. For larger windows the new algorithm is a great improvement in speed.

2. Algorithm Description

A method to compute an order statistic is by summing the values in the histogram until the desired order statistic is reached [1]. Instead of adding the local histogram values serially, a successive approximation technique is proposed. This ensures that the result is traced in a fixed number of steps. The number of steps is equal to the number b of the bits per pixel. According to the proposed successive approximation technique the N pixel values are compared to 2^{b-1} . Pixel values, which are greater than, less than or equal to that value, are marked with labels GT, LT and EQ, respectively. GT, LT and EQ are either 0 or 1. Pixel labels are then multiplied by the corresponding pixel weight (w_i). The sum of LTs and EQs determines whether the *k*th order statistic is greater than, less than or equal to 2^{b-1} :

(i) If the sum $\sum_{j=1}^{N} w_j (EQ_j + LT_j)$ is greater than or equal to k and the sum $\sum_{j=1}^{N} w_j LT_j$ is less

than k, then the kth order statistic is 2^{b-1} .

- (ii) If the sum $\sum_{j=1}^{N} w_j LT_j$ is greater than or equal to *k*, then the *k*th order statistic is less than 2^{b-1} and, therefore, 2^{b-2} should be subtracted from 2^{b-1} .
- (iii) Otherwise, the *k*th order statistic is greater than 2^{b-1} and, therefore, 2^{b-2} should be added to 2^{b-1} .

If the *k*th order statistic is not traced according to (i), then the comparison of each pixel value is made with the subtraction or the addition result of (ii) or (iii), respectively. The process is repeated until the required weighted order statistic is computed. In the *i*th step 2^{b-1-i} is either subtracted or added. Thus, the *k*th order statistic is computed in b steps.

The pseudo-code of the algorithm is presented :

Notations : N: Number of pixels; b : pixel value resolution (bits); im_1 , im_2 , ... im_N : image pixels; w_1 , w_2 , ... w_N : corresponding weights; k : the sought order statistic; temp : temporal result; o : output pixel.

initial

o=0

temp=2^{b-1}

begin

for *i*=1 to b do

begin

 $compare(im_1, im_2, ... im_N : temp)$

{**if** im_j=temp **then** EQ_j=1 **else** EQ_j=0

if im_i<temp **then** LT_i=1 else LT_i=0}

if
$$\left(\sum_{j=1}^{N} w_j \left(EQ_j + LT_j \right) \ge k \right)$$
 AND $\left(\sum_{j=1}^{N} w_j LT_j < k \right)$

then *o*←temp

elsif
$$\sum_{j=1}^{N} w_j LT_j \ge k$$

then temp- 2^{b-1-i}

else temp \leftarrow temp $+2^{b-1-i}$

end

end

A module utilizing standard comparators for comparisons, adders/subtractors for additions/subtractions and multiplexers for "if" operations can be used to implement this technique in hardware. Also, there are two ways to realize the algorithm. The first is through a

loop, which feeds the temp signal back to the input b times. The second way is to use b successive modules to process the data in a pipeline fashion. The latter implementation is more hardware demanding, but results into a faster hardware structure.

The above described algorithm requires a fixed number of steps equal to b. Furthermore, the number of steps grows linearly according to the pixel value resolution (O(b)). The main advantage of this algorithm is that it can directly compute weighted rank order operations. This means that there is no need to reconstruct the local histogram according to the weights of the image pixel window. The classic running median algorithm [6] is quite difficult to be adapted in the case of weighted order statistics filtering. Figure 1(a) demonstrates the running property of the latter algorithm. The numbers in the windows are the weights. In the case of Figure 1(b), when the window moves from left to right, not only the leftmost and the rightmost columns should be deleted and added, respectively, but also the intermediate columns should be updated, so that the appropriate weights are taken into consideration. In general, the local histogram must be completely reconfigured, thus the advantage of the running property is not valid.

3. Experimental Results

The algorithm has been implemented in C (on a PC 486/66 with a commercial frame grabber) and applied to several images. Images are of 256×256-pixel spatial resolution and 8-bit pixel value resolution. Experiments have been performed using 9×9, 7×7, 5×5 and 3×3-image data windows and the weight arrays shown in Figures 2(a)-(d), respectively. As a comparison, the weighted median quick sort algorithm described in [7] has been implemented and applied to the same images. Typical images considered here are the images of Lenna and Mandrill. The computational times for each image and algorithm have been measured and plotted in Figure 3. As it can be seen with a 3×3-image data window both methods perform about the same, but with window sizes 5×5 and larger the proposed technique is a great improvement in speed.

4. Conclusions

In this letter a new algorithm suitable for the computation of weighted order statistics operations, including standard morphological and soft morphological operations, has been presented. This provides an output result in a fixed number of steps, which is linearly related to image pixel value resolution. It has been shown that for 5×5 and larger image data windows this algorithm outperforms the existing quick sort algorithm for weighted order statistics filtering.

References

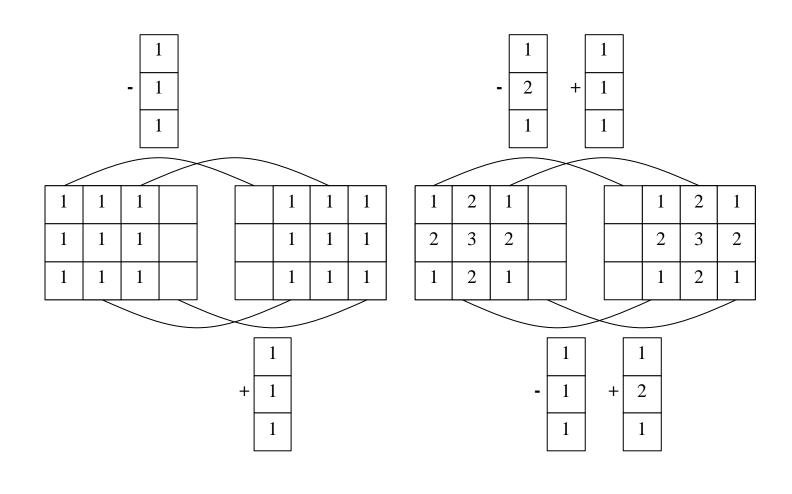
- E.D. Dougherty and J. Astola, *Introduction to Nonlinear Image Processing*. Bellingham, Washington: SPIE, 1994.
- M. Juhola, J. Katajainen and T. Raita, "Comparison of Algorithms for Standard Median Filtering," *IEEE Trans. Signal Proc.*, vol. 39, pp. 204-208, Jan. 1991.
- D.S. Richards, "VLSI Median Filters," *IEEE Trans. Acoustics Speech Signal Proc.*, vol. ASSP-38, pp. 145-153, Jan. 1990.
- J.P. Fitch, E.J. Coyle and N.C. Gallagher Jr., "Threshold Decomposition of Multidimensional Ranked Order Operations," *IEEE Trans. Circuits Syst.*, vol. CAS-32, pp. 445-450, May 1985.
- J.P. Fitch, "Software and VLSI Algorithm for Generalized Ranked Order Filtering," *IEEE Trans. Circuits Syst.*, vol. CAS-34, pp. 553- 559, May 1987.
- T.S. Huang, G.J. Yang, and G.Y. Tang, "A Fast Two-Dimensional Median Filtering Algoritm," *IEEE Trans. Acoustics Speech Signal Proc.*, vol. ASSP-27, pp. 13-18, Feb. 1979.
- 7. I. Pitas, Digital Image Processing Algorithms. London: Prentice Hall, 1995.

Figure Captions

Figure 1. (a) Demonstration of the running property of Huang's et al algorithm and (b) adaptation of the running property to a weighted case.

Figure 2. The weight arrays used for: (a) 9×9, (b) 7×7, (c) 5×5 and (d) 3×3 weighted median filtering, respectively.

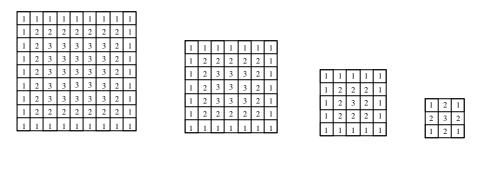
Figure 3. Computer time per image plotted against window size.



(a)

(b)

Figure 1.



(b)

(a)

(c)

(d)

Figure 2.

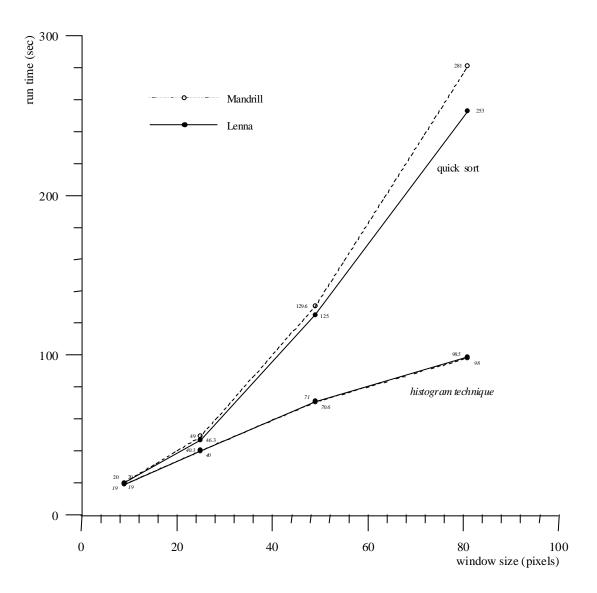


Figure 3.