Rolling Horizon NEAT for General Video Game Playing

Diego Perez-Liebana Queen Mary University of London Game AI Group London, UK diego.perez@qmul.ac.uk Muhammad Sajid Alam Queen Mary University of London Game AI Group London, UK m.s.alam@se16.qmul.ac.uk Raluca D. Gaina
Queen Mary University of London
Game AI Group
London, UK
r.d.gaina@qmul.ac.uk

Abstract—This paper presents a new Statistical Forward Planning (SFP) method, Rolling Horizon NeuroEvolution of Augmenting Topologies (rhNEAT). Unlike traditional Rolling Horizon Evolution, where an evolutionary algorithm is in charge of evolving a sequence of actions, rhNEAT evolves weights and connections of a neural network in real-time, planning several steps ahead before returning an action to execute in the game. Different versions of the algorithm are explored in a collection of 20 GVGAI games, and compared with other SFP methods and state of the art results. Although results are overall not better than other SFP methods, the nature of rhNEAT to adapt to changing game features has allowed to establish new state of the art records in games that other methods have traditionally struggled with. The algorithm proposed here is general and introduces a new way of representing information within rolling horizon evolution techniques.

I. INTRODUCTION

Research in General Video Game Playing (GVGP) has become very popular in the last years, with the proliferation of frameworks and studies around the Atari Learning Environment (ALE; [1]), the General Video Game AI (GVGAI; [2]) framework and many other benchmarks. Either from a learning or from a planning point of view, an important body of research has focused on generalization of game-playing agents for multiple games. The GVGAI framework has featured in multiple recent studies on general game playing. While its main alternative is ALE, GVGAI provides a higher variety of scenarios and levels per game: via the Video Game Description Language (VGDL), games are easily extensible and a potentially infinite number of games and levels can be created.

Among the most popular approaches used in GVGAI for real-time planning, Statistical Forward Planning (SFP) methods have a distinguished position [3]. SFP techniques include Monte Carlo Tree Search (MCTS; [4]) and Rolling Horizon Evolutionary Algorithms (RHEA; [5]), and multiple variants of these approaches can be found in the GVGAI literature. Most of these methods do not use game features, some exceptions being Knowledge-Based MCTS [6] and one of the competition winners YOLOBOT [7]. In both cases, game features are used to either prune branches, bias rollouts or evaluate game states, with generally good results [8].

The objective of this paper is to dive deeper into this type of mixed approaches, by introducing a new SFP method. We present *rhNEAT*, an algorithm that takes concepts from the existing NeuroEvolution of Augmenting Topologies (NEAT) and RHEA. We analyze different variants of the algorithm and compare its performance with state of the art results. A second contribution of this paper is to start opening a line of research that explores alternative representations for Rolling Horizon Evolutionary Algorithms: while traditionally RHEA evolves a sequence of actions, rhNEAT evolves neural network weights and configurations, which in turn generate action sequences used to evaluate individual fitness.

Background concepts are described in Section II, with a special focus on NEAT in Section III. The proposed rhNEAT approach is detailed in Section IV. Experiments and results are described in Sections V and VI, before concluding the paper in Section VII.

II. BACKGROUND

A. GVGAI

The General Video Game Artificial Intelligence (GVGAI) framework and competition [2] focus on the application of AI techniques for procedural content generation and game playing in multiple games. Rather than specialising in a single game, GVGAI fosters AI research in a collection of 2D arcade games minimizing the use of domain knowledge. The framework currently has more than 180 single and two-player games.

In the game planning tracks of GVGAI, agents can interact with the game in real time to provide actions to execute at every frame. During this thinking time, agents can access a reduced observation of the environment, including game score, game state (win, loss or ongoing), current time step and player (or avatar) status (orientation, position resources and health points). The agent is also provided with the list of available actions and observations of other sprites. These sprites are grouped into certain categories: non-player characters (NPC), immovable/movable sprites, resources that can be collected, portal sprites (that teleport, spawn or destroy other game elements) and other sprites created by the avatar.

The agent is also provided with a Forward Model (FM), which can reach a future state s_{t+1} upon receiving a previous

game state s_t and an action a. The FM allows the implementation of planning approaches such as MCTS and RHEA, which form the base of most methods researchers have tested in GVGAI. For more details on GVGAI, its different tracks, competition editions and approaches, the reader is referred to the recent GVGAI survey [3].

B. Statistical Forward Planning Methods

Statistical Forward Planning (SFP) refers to a family of methods that use a Forward Model (FM) to simulate the effect of actions executed in copies of the current game state. This term is coined to gather under the same umbrella two family of methods that use FM sampling for decision making: tree search (predominantly MCTS) and RHEA variants.

- 1) Monte Carlo Tree Search: MCTS is a well known game playing algorithm that builds an asymmetric tree in memory, balancing exploration of different actions and exploitation of the most promising ones. MCTS has been widely used in multiple domains [4], and at present stands as one of the top approaches for GVGAI [8]. The algorithm iterates through the following four steps until a decision budget expires: tree selection (where the tree is navigated balancing exploration and exploitation), expansion (a new node is added to the tree), simulation or rollout (a Monte Carlo simulation that chooses actions at random until a determined depth is reached or the game is over) and backpropagation (which updates the average reward of each traversed node with a value assigned to the state found at the end of the rollout).
- 2) Rolling Horizon Evolutionary Algorithms: RHEA [5] evolves individuals represented by a sequence of actions at every game tick. Using the FM, each action in the sequence is iteratively used to advance the game state s_t to s_{t+1} until the last action of the individual takes the game to a state that is evaluated. Once the decision budget is exhausted, the first action of the best individual is played in the game for that frame. RHEA has been widely used in General Video Game Playing [9] [10] [11] and in some cases it has been proven superior to MCTS, winning several editions of the GVGAI competition [3].

C. Neuroevolution in Games

NeuroEvolution (NE), the evolution via genetic algorithms or evolutionary strategies of the weights and connections of a Neural Network (NN), has been extensively used in games [12]. Stanley and Miikkulainen proposed one of the most popular NE systems: NeuroEvolution of Augmented Topologies (NEAT) [13]. NEAT uses a direct encoding, where a binary vector determines if a connection between two neurons exists or not, to evolve both the weights and the topology of a NN. Later, Stanley et al. [14] evolved game playing agents in real-time for the game Neuroevolving Robotic Operatives (NERO), where the player trains a group of combat robots to play against other players' teams. In [15], Gauci et al. propose HyperNEAT, an algorithm that evolves topology and parameters of a NN to play checkers using an indirect encoding, which extends the representation of the

chromosome to also include the NN topology, following a partial connectivity pattern. The authors show that the method was able to extract geometric information from the board that smoothed the learning of the network.

Particularly relevant to this study are the applications of NE to general (video) game playing. In [16], Reisenger et al. successfully apply a co-evolutionary algorithm for NEAT in the General Game Playing competition [1] framework to evolve function approximation for game state evaluators. Hausknecht et al. [17] introduced HyperNEAT-GGP to play two Atari games, Asterix and Freeway. The approach consisted in analyzing the raw game screen to detect objects that were used as input features for HyperNEAT, using the game score as fitness. This approach was later extended in [18] to a set of 61 Atari games, comparing HyperNEAT and NEAT approaches in this learning task. Finally, Samothrakis et al. [19] used Separable Natural Evolution Strategies to evolve a NN that learns to play 10 GVGAI games, showing that the methods proposed were able to learn most of the games played.

III. NEAT

In NEAT, weights evolve following the established conventions in NeuroEvolution, using genetic operators as selection, crossover and mutation. The crossover operator generates offspring from two parents. In order to guarantee the appropriate crossing of individuals, NEAT uses *innovation numbers*. These numbers are incremental values added to each connection and they act as indicators for when a gene appeared in the evolution process. Innovation numbers play a crucial role in the crossover operator as NEAT needs to be able to recombine genes with different topologies [20].

The offspring is formed either through uniform crossover, by randomly choosing matching genes, or through blended crossover, where the weights of two matching genes are averaged [21]. When two parents are selected to form an offspring, their genes are lined up based on their innovation numbers. Genes *match* if they have the same innovation number. Genes that do not match are labelled as *disjoint* (present in one parent but not the other) or *excess* genes (those outside the range of a parent's innovation number). Dealing with these disjoint and excess genes is done by accepting genes directly from the more fit parent. In the case where both parents have equal fitness both their disjoint and excess genes are taken.

Mutations in NEAT can affect weights and the topology of the network in different ways, each one of them under certain probabilities:

- Mutate link (μ_t) : creates a new link between two nodes.
- Mutate node (\(\mu_n\)): picks an existing random connection
 and splits it into two new connections with a new node
 in the middle; the original connection is disabled and the
 weight from the first node to the new middle node is
 set to 1.0, while the connection from the middle to the
 second node is set to the original connection weight.
- Mutate weight shift probability (μ_{ws}) : alters the weight of a connection, shifted by a value picked uniformly at random factor in the range $[-W_s, W_s]$.

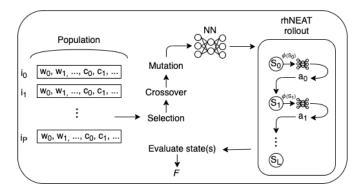


Figure 1. Summary of an individual evaluation.

- Mutate weight random probability (μ_{wr}) : replaces the weight of a connection by a value picked uniformly at random, in the range $[-W_r, W_r]$.
- Mutate toggle link probability (μ_{tl}): toggles a connection from enabled to disabled, and viceversa.

As can be seen, there are several types of mutations that can occur to the individuals. NEAT mutations, particularly the topological ones, form the basis for complexification of the evolved networks. Since smaller networks optimise faster and adding new mutations to genes can initially result in lower fitness scores, it can result in newer topologies having a small chance of surviving more than one generation. This can lead to losing innovation that could prove to be important in the future. In order to prevent this, NEAT uses speciation, which relies on the principle of populations within specific species competing against each other instead of competing against the entire population as a whole. This provides time for different topological innovations to optimise before they compete against other species. On each generation individuals are firstly organized into species according to a distance function. This function, shown in Equation 1, is a simple linear combination of the number of excess, disjoint genes and the average weight difference \overline{W} of matching genes [13].

$$\delta = \frac{c_1 Excess}{N} + \frac{c_2 Disjoint}{N} + c_3 \cdot \overline{W}$$
 (1)

The coefficients c_1 , c_2 and c_3 can be used to tune the impact of these 3 variables. N is the number of connections from the larger genome, which is normalized to 1 if there are less than 20 connections. Each species is represented by a randomly chosen genome from that species in the previous generation. Individuals are compared to these representatives in the distance function. A new individual is placed in the first species with a distance as determined by Equation 1, respecting a maximum threshold CP. If the genome is not able to find a suitable species, a new species is created with this new individual as its representative.

IV. ROLLING HORIZON NEAT FOR GVGAI

Rolling Horizon NEAT (rhNEAT) combines the statistical forward planning capabilities of RHEA with NEAT's ability to select actions based on game state features used as input

Table I RHNEAT PARAMETERS AND THEIR VALUES.

Parameter	Name	Value
P	Population Size	10
L	Rollout length	15
R	Individuals discarded per generation	20%
CP	Speciation Threshold	4
c_1	Excess coefficient	1.0
c_2	Disjoint coefficient	1.0
c_3	Weight difference coefficient	1.0
μ_l	Mutate Link Probability	0.5
μ_n	Mutate Node Probability	0.3
μ_{ws}	Mutate Weight Shift Probability	0.5
W_s	Weight Shift Strength	0.4
μ_{wr}	Mutate Weight Random Probability	0.6
W_r	Weight Random Strength	1.0
μ_{tl}	Mutate Toggle Link Probability	0.05
FM_b	Forward Model calls budget	1000

for the NN. The approach is summarized as follows: rhNEAT evolves a population of individuals encoding nodes and links for a NN. The input of these NNs are game state features, and their output is a suggested action to apply in the given game state. Each NN is evaluated by rolling the game state forward for *L* steps using the NN's output as actions. The value of one or more visited game states (see Section V) is assigned as fitness. Finally, rhNEAT returns the action suggested by the best individual (the NN with the highest fitness). Section IV-A explains rhNEAT in more detail and Section IV-B describes the inputs and outputs used for this study.

A. rhNEAT

Rolling Horizon NEAT (rhNEAT) is configured to have a fixed population size of P individuals. NEAT starts with the simplest network first to incrementally make it more complex through evolution. rhNEAT individuals are initialized with only a representation of the input and output nodes, and an empty connection map. As the NN evolves (selection by randomly choosing matching genes and uniform crossover), new connections are created, and their innovation number is updated. If using speciation, individuals are grouped into species as described in Section III.

One of the key characteristics of rhNEAT is the use of a Forward Model. An individual is evaluated by performing a rollout: the NN encoded is given features $\phi(S_i)$ extracted from the game state S_i as input, and the action output a_i is used to roll the game state forward; this process is repeated for L steps (or until the game is over), see Figure 1. Each visited state can be evaluated using a simple function, described in Equation 2^1 . The fitness f of the individual can be computed by considering the evaluation (or reward) of the last state, or a combination of the rewards observed in the states visited, possibly discounted. Different configurations are experimented with in this paper to compute this evaluation (see Section VI-B).

¹This evaluation function is used by all rhNEAT configurations tested in the experiments of this paper, as well as by the RHEA and MCTS agents.

$$h(s) = \begin{cases} 10^6 & \text{win = True} \\ -10^6 & \text{win = False} \\ \text{game score} & \text{otherwise} \end{cases}$$
 (2)

The individuals in the population (or in each species, if using speciation) are sorted based on their fitness, and a percentage R of the lowest scoring members are discarded at every generation. If speciation is used and a species has no individuals or only the representative left, said species is removed from the algorithm.

Once the computational budget is over, the algorithm selects the individual with the highest fitness and runs its network forward using features for the current game state as input. The output action is then returned to be played in the game. rhNEAT will then receive another call in the next frame to select an action and continue playing. At this stage, the population evolved in the previous game tick is initialized again to start a fresh evolutionary process. The algorithm can continue evolution from the previous population, an approach referred to as population carrying in this paper; the effects of keeping the population from one frame to the next are explored in Section VI-A. All tunable parameters of rhNEAT and their selected values are included in Table I.

B. Input and outputs

Unlike RHEA, rhNEAT requires game state inputs to evaluate an individual. The following game features are employed:

- Avatar x, y position, normalized in [0, 1].
- Avatar x, y orientation.
- Avatar's health points, in $[0, M_{hp}]$, where M_{hp} is the maximum health points achievable in each game.
- Proportion of up to three resources r_1, r_2, r_3 gathered by the avatar, where each r_i is normalized in [0, 20].
- Distance d and orientation o to the closest instance of a sprite of the following categories:
 - d and o to the closest NPC sprite.
 - d and o to the closest Immovable sprite.
 - d and o to the closest Movable sprite.
 - d and o to the closest Resource sprite.
 - d and o to the closest Portal sprite.
 - d and o to the closest sprite produced by the avatar. Distances are normalized in $[0,M_d]$, where M_d is the maximum possible distance in a game level. Orientation is normalized in [-1,1], where 0 represents that the distance vector to the sprite is aligned with the avatar's orientation and -1 when the sprite is in the opposite direction to the avatar's orientation. o gradually progresses to 1 with degrees to the right and to -1 to the left (i.e. 90 degrees to the right corresponds to a value of 0 = 0.5).

Health points, resources, distances and orientations to the different sprites are only considered if such features exist in the game (i.e. some games don't have NPCs, or health point systems), in order to reduce the input size of the network. However, in GVGAI games, it is possible that some observations do not appear before a certain frame (for instance,

Table II

Summary of results showing, for each approach, average win rate (and standard error) in the 20 games, the number of games it achieved the highest positive win rate in the subset (including the absolute highest, i.e. no ties, count), and the number of games in which it achieved the highest score.

	Algorithm	Win Rate (std err)	Highest > 0 win rate (absolute)	Highest Score
Ablations	baseline rhNEAT	15.54% (6.13)	0 (0)	0
	rhNEAT(+sp)	22.69% (7.01)	2(1)	2
	rhNEAT(+cp)	30.45% (7.93)	2 (2)	6
	rhNEAT(+sp,+cp)	$36.5\% \ (8.52)$	13 (12)	12
Rewards	rhNEAT	36.5% (8.52)	8 (6)	12
	rhNEAT-acc	35.15% (8.12)	9 (7)	5
	rhNEAT-accdisc	34.2% (8.14)	3 (2)	4
Fitness	rhNEAT	36.5% (8.52)	10 (8)	11
	rhNEAT-lr	35.25% (8.72)	5 (4)	3
	rhNEAT-avg	31.55% (8.10)	5 (2)	6
All	rhNEAT	36.5% (8.52)	3 (2)	1
	RHEA	44.8% (8.89)	2 (0)	0
	MCTS	42.65% (9.56)	6 (3)	4
	SotA	$-5\overline{1}.\overline{2}1\%(8.7\overline{2})^{-}$		16

enemies that are spawned in Aliens are not visible in the first few frames). Carrying the population from one frame to the next is not straightforward when two consecutive frames have different input sizes. The approach taken in this implementation is to reinitialize the whole population when this (rarely) happens. The network output, however, is kept constant during the game, set to the number of actions available in the game².

V. EXPERIMENTAL SETUP

The objective of the experiments presented in this paper is to evaluate the performance of different variants of rhNEAT, as well as to ascertain how specific components of the algorithm contribute towards victory rate and average score. Experiments were run in 20 games of the GVGAI framework, the same ones used in previous studies [10] [22], which represent an assorted selection of environments in terms of difficulty and game types. Each game is run 100 times, testing 20 repetitions on each of their 5 levels.

A decision budget is given to rhNEAT that determines when evolution should stop before providing an action to be played in the game. This decision budget can take multiple forms, from a number of generations to actual wall time. The option chosen for this paper is to limit the number of usages of the Forward Model, so results are independent from the machine specifications where they are run and can also be compared with other algorithms. In order to provide a fair comparison with vanilla versions of other methods, rhNEAT is configured to run with a population size of 10 individuals, a rollout length of 15 and a budget of 1000 Forward Model calls.

Three sets of experimental studies have been conducted to explore rhNEAT variants: first, we explore the effect of

²Some GVGAI games - not used in this study - may also change the number of available actions mid-game. For those cases, reinitializing the population would also be advisable.

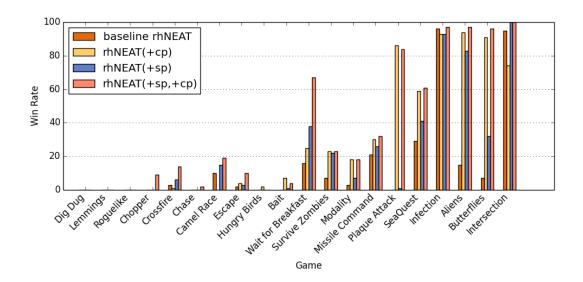


Figure 2. Win rates per game of different rhNEAT variants: basic rhNEAT, with population carrying (+cp), speciation (+sp) and with both (+cp,+sp).

different components in the algorithm, namely speciation and population carrying; second, we explore alternatives for calculating and assigning individual fitness, using the best variant from the first set of experiments as baseline; and third, we compare the best overall rhNEAT agent with other SFP methods and RHEA state of the art³.

VI. RESULTS AND DISCUSSION

A. rhNEAT Additions

The objective of this set of experiments is to determine how incorporating certain components into rhNEAT (speciation and population carrying, as described in Section IV) influences the performance of the algorithm. In order to differentiate the variants, we refer to *baseline rhNEAT* as the version of the algorithm that does not use any of these components; rhNEAT(+cp) refers to the version of the algorithm with population carrying; rhNEAT(+sp) adds speciation; and rhNEAT(+sp,+cp) incorporates both enhancements. All variants assign the value of the state found at the end of the rollout as the individual fitness.

The results clearly show that using speciation and population carrying increases both win rate and game scores. The first row group in table II, while it's clear that *baseline rhNEAT* performs poorly with only 15.54% victory rate, it's interesting to observe the difference in performance when the two components are added. There is an increase in performance to 22.69% observed when speciation is added, *rhNEAT*(+*sp*), while adding population carrying makes it further increase to 30.45%. Even more, the configuration with both features achieves a 36.5% victory rate, with the highest number of best win rate across games (13, 12 as the absolute best agent) and obtaining the best score in 12 out of the 20 games tested. These results suggest that the algorithm benefits from having different niches of weights in the population of rhNEAT, but even

more when the complete population is kept between frames. Although this may not be surprising, it's important to highlight that, in GVGP, resetting the entire population *may be* beneficial in some circumstances, in order to adapt to drastic changes in the game mechanics or the appearance/disappearance of features used as input for rhNEAT.

Figure 2 shows the win rate for each one of the games and, in most cases, rhNEAT(+sp,+cp) achieves the highest victory rate, with a similar ranking of the performance of the algorithms as observed in Table II. It's interesting to highlight, like in most GVGAI studies, that the performance is very different across the distinct games, with some of them achieving close to 100% win rate (Infection, Aliens, Butterflies, Intersection) and others close or equal to 0% (Dig Dug, Lemmings, Roguelike, Camel Race, Crossfire). A plausible explanation for this division is that the former games have a richer reward landscape, while the latter are either deceptive (in the case of Lemmings), sparse (Camel Race) or the games are particularly long (Dig Dug and Roguelike). However, as highlighted below, the little improvement in these hard games is one of the strengths of rhNEAT.

B. Reward and Fitness Alternatives

This section presents alternatives to how fitness is assigned to individuals. All variants use the best algorithm from the previous experiment (with speciation and population carrying).

1) rhNEAT Rewards: The first part of this experiment aims to analyze which procedure to compute the reward of a given rollout provides better results. Three different versions are compared: rhNEAT uses the value of the game state at the end of the rollout as reward. rhNEAT-acc and rhNEAT-accdisc provide an accumulated sum of the values of all states visited during the rollout, with discount factor $\gamma = 0.9$ for rhNEAT-accdisc. This experiment is meant to compare short and long-term sight variants of rhNEAT, within the same rollout length.

³https://github.com/GAIGResearch/rhNEAT/ includes all code and results.

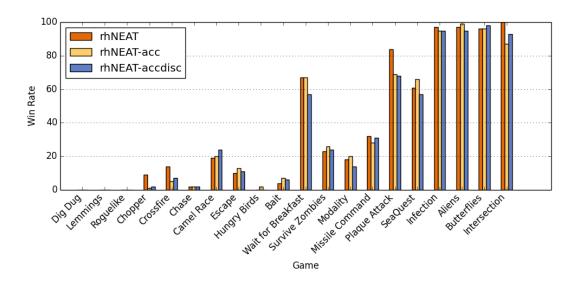


Figure 3. Win rates per game of different rhNEAT variants: using the evaluation of the last state of the rollout (rhNEAT), accumulated through all states visited (-acc) and accumulated and discounted (-accdisc).

There is not much difference between rhNEAT and rhNEATacc, as they both achieve a similar highest win rate counts. This suggests that rating individuals attending to either the evaluation of the state found at the end of the rollout or considering all the intermediate states does not impact performance significantly in terms of win rate. However, if the accumulated sum is discounted, the results show a drop in performance. Although the overall win rate is not significantly different to the other two options (34.2% versus 35.15% for rhNEAT-acc and 36.5% for rhNEAT - see second row group in Table II), the number of games where rhNEAT-accdisc achieves the highest win rate is clearly lower (3 versus 9 and 8 respectively). Figure 3 sheds some light into this discrepancy: per game, rhNEAT-accdisc tends to achieve marginally worse results in most games, with rhNEAT and rhNEAT-acc normally achieving higher win rates. Given that rhNEAT obtains a higher count of games with the highest achieved scores, the version of the algorithm that only uses the final state's evaluation is considered to be better (and therefore used in the comparison against the alternative versions of rhNEAT and other approaches).

2) rhNEAT Fitness: This experiment set focuses on the capacity to adapt to potential changes of the environment. While rhNEAT reward provides a reward for a rollout, rhNEAT Fitness explores how the individual fitness is computed form the reward. This reward can be assigned directly as the individual fitness (rhNEAT variant) or, as individuals are likely to be evaluated multiple times during consecutive frames, averaged across. rhNEAT-avg sets as individual fitness the arithmetic average of all the rewards seen by that individual. rhNEAT-lr defines a learning rate ($\alpha = 0.2$) so that, every time the individual receives a new fitness f_i , the individual fitness becomes $F = F + \alpha \times (f_i - F)$. While rhNEAT focuses on the last experience only, the fitness of rhNEAT-avg considers

all past experiences and *rhNEAT-lr* gives more weight to the more recent ones.

The results for different individual fitness are described in the third row group of Table II. Computing the fitness as an exact average of the different rewards obtained by the individual (*rhNEAT-avg*) seem to provide a lower win rate than the other two variants. This version is the one that gives less weight to the most recent evaluations, indicating that the algorithm benefits more from considering evaluations in the most recent game frames. One advantage is the potential adaptability of rhNEAT to changing situations in the environment. One disadvantage could be less robustness to stochastic environments. The average win rates are very similar between *rhNEAT* and *rhNEAT-lr*, but the former achieves the highest victory rate and score in more games than the latter, thus *rhNEAT* is the configuration selected for the next comparison.

Figure 4 shows the distribution of win rates per game for this setting. An interesting observation can be made about the games where there's an important difference in performance. rhNEAT-lr clearly outperforms rhNEAT in Seaquest and Survive Zombies, games where the density of points is high. A reasonable explanation for this could be that using a learning rate makes the algorithm favour those individuals that behave well with a rich reward landscape. rhNEAT behaves better in games like Plaque Attack and Crossfire, where rewarding events (positive and negative) are more spread out across the game. Assigning the last rollout reward as the fitness of the individual seems to make rhNEAT more adaptable.

C. Comparison with Other Algorithms

In order to analyze how rhNEAT compares to other methods used in the literature, the last set of experiments compares the results on the same games with those from sample GVGAI versions of *RHEA* and *MCTS*, using the same population, individual/rollout length, budget and state evaluation functions.

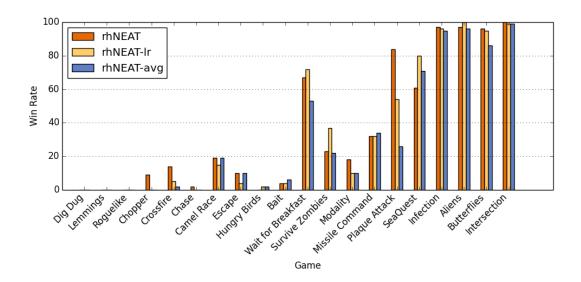


Figure 4. Win rates per game of different rhNEAT variants: individual fitness assigned as the last evaluation of the individual (rhNEAT), averaged for all evaluations (-avg) or updated with a learning rate (-lr).

Exploration constant for MCTS is set to $\sqrt{2}$. Additionally, rhNEAT is compared with RHEA state-of-the-art (SotA) results, as described in [23].

Figure 5 and the last rows of Table II compare the best version of rhNEAT (with speciation, population carrying, and the last game state value used as individual fitness) with MCTS, RHEA and state-of-the-art results obtained by RHEA. In general, the performance of rhNEAT is below that of the other comparable methods, which achieve 6 (for MCTS) and 8 (for RHEA) percentage points above rhNEAT. SotA achieves the highest standards, as it can be expected. However, it is important to note that SotA aggregates results from multiple configurations of RHEA: while this comparison is illustrative, SotA represents an upper bound not ever achieved by any single algorithm in particular. In any case, it is worthwhile highlighting that rhNEAT achieves the highest positive win rate in three games (Intersection, Crossfire and Camel Race), beating RHEA state of the art and MCTS in the last two of the games; these are games with sparse rewards, where game playing agents have normally struggled to play well [11]. Results are also comparable in another 4 games (right side of the plot in Figure 5) where all algorithms achieve high victory rates. rhNEAT performs particularly worse than RHEA in Chopper and Escape, which can be attributed to the high number of sprites of the same type present in these games. A more curated feature selection could potentially improve results in this type of games.

VII. CONCLUSIONS

This paper introduces rhNEAT, a new Statistical Forward Planning (SFP) algorithm that combines the concepts of Rolling Horizon Evolutionary Algorithms (RHEA) and of NeuroEvolution of Augmented Topologies (NEAT), and tests it in a variety of games from the General Video Game AI (GVGAI) corpus. The algorithm receives game features as

input for a neural network (NN) that outputs one of the possible game actions. The architecture and weights of the NN are evolved with an evolutionary algorithm. Each individual (or NN configuration) is assigned a fitness by rolling the game forward, applying the actions dictated by the NN given the input features of each state, until the end of the *rollout* is reached and the final game state is evaluated. The paper compares different configurations for rhNEAT and analyzes their performance across 20 GVGAI games.

The best rhNEAT variant out of those explored in this paper uses speciation, population carrying, and assigns the value of the last game state reached in the rollout as the fitness of the individual. Results show that rhNEAT achieves a lower overall win rate than other SFP methods like Monte Carlo Tree Search and RHEA, although it is able to obtain better results than the state of the art in two games that are normally hard for this kind of methods. We believe that this result showcases the potential of this method, deserving more investigation in the future. One possibility for future work is to explore different and/or changing learning rates for rhNEATlr, a variant that showed good performance. Another possible avenue is to dynamically alternate between different rhNEAT settings depending on the game state and the perceived reward landscape, as results showed that different variants seem to perform differently depending on these factors.

The literature review on NEAT variants is extensive [12] and the present work only touches the surface of it. A further possibility could be to explore indirect representations such as Compositional Pattern Producing Networks (CCPNs) or HyperNEAT, as well as other methods for population control [24] or Convolutional layers to extract features from the game screen. Finally, the paradigm of combining general game features with forward planning can be extended to other methods, such as Grammatical Evolution [25], Tangled Program

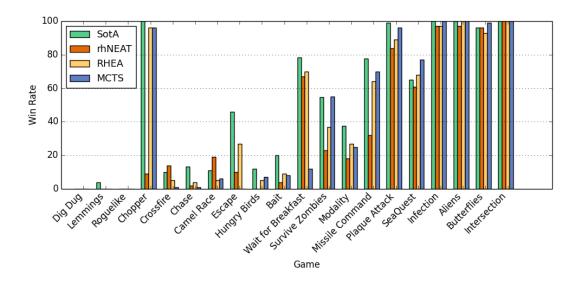


Figure 5. Win rates per game for rhNEAT, MCTS, RHEA and state of the art results for rolling horizon methods.

Graphs [26] or different variants of Genetic Programming.

ACKNOWLEDGMENTS

This work was funded by the EPSRC Centre for Doctoral Training in Intelligent Games and Game Intelligence (IGGI) EP/L015846/1. This research utilised Queen Mary's Apocrita HPC facility, supported by QMUL Research-IT. http://doi.org/10.5281/zenodo.438045.

REFERENCES

- [1] M. Genesereth, N. Love, and B. Pell, "General game playing: Overview of the aaai competition," *AI magazine*, vol. 26, no. 2, pp. 62–62, 2005.
- [2] D. Perez-Liebana, S. Samothrakis, J. Togelius, T. Schaul, S. M. Lucas, A. Couëtoux, J. Lee, C.-U. Lim, and T. Thompson, "The 2014 general video game playing competition," *IEEE Transactions on Computational Intelligence and AI in Games*, vol. 8, no. 3, pp. 229–243, 2015.
- [3] D. Perez-Liebana, J. Liu, A. Khalifa, R. D. Gaina, J. Togelius, and S. M. Lucas, "General Video Game AI: A Multitrack Framework for Evaluating Agents, Games, and Content Generation Algorithms," *IEEE Transactions on Games*, vol. 11, no. 3, pp. 195–214, 2019.
- [4] C. Browne, E. Powley, D. Whitehouse, S. Lucas, P. Cowling, P. Rohlf-shagen, S. Tavener, D. Perez, S. Samothrakis, and S. Colton, "A Survey of Monte Carlo Tree Search Methods," in *IEEE Trans. on Computational Intelligence and AI in Games*, vol. 4, no. 1, 2014, pp. 1–43.
- [5] D. Perez, S. Samothrakis, S. Lucas, and P. Rohlfshagen, "Rolling horizon evolution versus tree search for navigation in single-player real-time games," in *Proceedings of the 15th annual conference on Genetic and* evolutionary computation, 2013, pp. 351–358.
- [6] D. Perez, S. Samothrakis, and S. Lucas, "Knowledge-based fast evolutionary mcts for general video game playing," in 2014 IEEE Conference on Computational Intelligence and Games, 2014, pp. 1–8.
- [7] T. Joppen, M. U. Moneke, N. Schröder, C. Wirth, and J. Fürnkranz, "Informed hybrid game tree search for general video game playing," *IEEE Transactions on Games*, vol. 10, no. 1, pp. 78–90, 2017.
- [8] D. Perez-Liebana, S. M. Lucas, R. D. Gaina, J. Togelius, A. Khalifa, and J. Liu, General Video Game Artificial Intelligence. Morgan & Claypool Publishers, 2019, vol. 3, no. 2, https://gaigresearch.github.io/gygaibook/.
- [9] R. D. Gaina, J. Liu, S. M. Lucas, and D. Pérez-Liébana, "Analysis of vanilla rolling horizon evolution parameters in general video game playing," in *European Conference on the Applications of Evolutionary Computation*. Springer, 2017, pp. 418–434.
- [10] R. D. Gaina, S. M. Lucas, and D. Pérez-Liébana, "Rolling Horizon Evolution Enhancements in General Video Game Playing," in *IEEE Computational Intelligence and Games (CIG)*, 2017, pp. 88–95.

- [11] ——, "Tackling sparse rewards in real-time games with statistical forward planning methods," in *Proceedings of the AAAI Conference on Artificial Intelligence*, vol. 33, 2019, pp. 1691–1698.
- [12] A. Baldominos, Y. Saez, and P. Isasi, "On the automated, evolutionary design of neural networks: past, present, and future," *Neural Computing and Applications*, pp. 1–27, 2019.
- [13] K. O. Stanley and R. Miikkulainen, "Evolving neural networks through augmenting topologies," *Evolutionary computation*, vol. 10, no. 2, pp. 99–127, 2002.
- [14] K. O. Stanley, B. D. Bryant, and R. Miikkulainen, "Real-time neuroevolution in the nero video game," *IEEE transactions on evolutionary* computation, vol. 9, no. 6, pp. 653–668, 2005.
- [15] J. Gauci and K. O. Stanley, "Autonomous evolution of topographic regularities in artificial neural networks," *Neural computation*, vol. 22, no. 7, pp. 1860–1898, 2010.
- [16] J. Reisinger, E. Bahceci, I. Karpov, and R. Miikkulainen, "Coevolving strategies for general game playing," in 2007 IEEE Symposium on Computational Intelligence and Games. IEEE, 2007, pp. 320–327.
- [17] M. Hausknecht, P. Khandelwal, R. Miikkulainen, and P. Stone, "Hyperneat-ggp: A hyperneat-based atari general game player," in Proceedings of the 14th annual conference on Genetic and evolutionary computation, 2012, pp. 217–224.
- [18] M. Hausknecht, J. Lehman, R. Miikkulainen, and P. Stone, "A neuroevolution approach to general atari game playing," *IEEE Trans. on CI and AI in Games*, vol. 6:4, pp. 355–366, 2014.
- [19] S. Samothrakis, D. Perez-Liebana, S. M. Lucas, and M. Fasli, "Neuroevolution for general video game playing," in 2015 IEEE Conference on Computational Intelligence and Games (CIG), 2015, pp. 200–207.
- [20] N. J. Radcliffe, "Genetic set recombination and its application to neural network topology optimisation," *Neural Computing & Applications*, vol. 1, no. 1, pp. 67–90, 1993.
- [21] A. H. Wright, "Genetic algorithms for real parameter optimization," in Foundations of genetic algorithms. Elsevier, 1991, vol. 1, pp. 205–218.
- [22] R. D. Gaina, S. M. Lucas, and D. Perez-Liebana, "General Win Prediction from Agent Experience," in *Computational Intelligence and Games (CIG)*, 2018 IEEE Conference on, 2018, p. to appear.
- [23] R. D. Gaina, S. Devlin, S. M. Lucas, and D. Perez-Liebana, "Rolling Horizon Evolutionary Algorithms for General Video Game Playing," arXiv:2003.12331. 2020.
- [24] A. Baldominos, Y. Saez, and P. Isasi, "Evolutionary convolutional neural networks: An application to handwriting recognition," *Neurocomputing*, vol. 283, pp. 38–52, 2018.
- [25] M. O'Neill and C. Ryan, "Grammatical evolution," *IEEE Transactions on Evolutionary Computation*, vol. 5, no. 4, pp. 349–358, 2001.
- [26] S. Kelly and M. I. Heywood, "Multi-task learning in atari video games with emergent tangled program graphs," in *Proceedings of the Genetic* and Evolutionary Computation Conference, 2017, pp. 195–202.