Dynamic Power Control and Optimization Scheme for QoS-Constrained Cooperative Wireless Sensor Networks

Ziqiang Feng, Ian Wassell Computer Laboratory University of Cambridge, UK Email: {zf232, ijw24}@cam.ac.uk

Abstract—Cooperative transmission can significantly reduce the power consumption associated with long distance transmission in wireless sensor networks (WSNs). In this paper, we analyze the optimal power consumption of cluster-based multi-hop transmission for a cooperative WSN. With specific Quality of Service (QoS) constraints on delay and channel capacity, we show that the power optimization problem of the whole network has no closed-form solution in a slow flat Rayleigh fading environment. Thus we propose a dynamic power control and optimization (DPCO) scheme that can jointly determine the optimal number of cooperative sensors and their transmission power. We further propose a channel approximation algorithm that can significantly reduce the computational complexity of the DPCO scheme.

I. INTRODUCTION

Energy optimization is an important issue in wireless sensor networks (WSNs) where the low-power sensors are expected to operate for many years without battery replacement. Furthermore, certain applications may have Quality of Service (QoS) requirements on delay and channel capacity. For instance, it is important for the sink node to receive data in a timely manner in an industrial control system [1]. Traditional energy optimization techniques may not always guarantee the QoS requirements in WSNs, especially in fading environments.

It has been proved that multi-antenna system use less energy for data transmission in fading channels compared to singleantenna systems [2]. However, a multi-antenna system requires complex transceiver circuits that are not practical for low-cost wireless sensors. Cooperative multiple-input-multiple-output (MIMO) [3] and virtual MIMO techniques [4] are proposed to enable MIMO techniques to be utilized in WSNs. For the single-hop cooperative MIMO systems analyzed in [3], it is shown that for long-distance transmission, they are more energy efficient compared to a single-antenna system. In [5], multi-hop cooperative MIMO channels are analyzed, where the design target is to minimize the outage probability given an energy constraint and target outage channel capacity. However, the minimum outage probability may not give the maximum average outage channel capacity [6]. Minimizing the outage probability may also lead to full-power operation which significantly decreases the lifetime of the WSN.

In this paper, we investigate the energy consumption in a cluster-based multi-hop cooperative WSN with QoS requirements on delay and channel capacity. We mainly focus on the physical layer optimization and we assume that the clustering and routing problems are handled by upper layers. The multi-hop transmission consists of several single-hop cluster-to-cluster transmissions. Each single-hop transmission consists of three phases, namely the Preparation Phase (PP), the Broadcast Phase (BP) and the Cooperation Phase (CP). In the PP, the cluster head of the transmitter cluster calculates the transmission power to be used in the BP and CP. In the BP, the cluster head broadcasts the data along with the power control message in the transmitter cluster. In the CP, all nodes of the transmitter cluster that received the data successfully in the BP cooperatively transmit the data to the cluster head of the receiver cluster through a multiple-input-single-output (MISO) channel. For intra-cluster transmission in the BP, we assume that all nodes in the cluster have perfect transmit and receive channel state information (CSI). For inter-cluster transmission in the CP, we assume that nodes in the receiver cluster know the CSI and that nodes in both clusters know the distribution of the CSI. Note that our MISO approach can be extended to a MIMO approach by utilizing selection diversity in the receiver cluster [5].

To minimize the total energy consumption, we propose a dynamic power control and optimization (DPCO) scheme that can optimize the total energy consumption without violating the QoS requirements. Given the number of cooperative nodes as an input condition, the scheme first calculates the conditional optimal power consumption using the dynamic power control (DPC) algorithm. Then it determines the optimal number of cooperative sensors using the results of conditional optimal power consumption. We show that the DPC algorithm converges to the optimum in O(1) iterations. We further propose a channel approximation algorithm that can significantly reduce the computational complexity of the DPCO scheme.

The rest of the paper is organized as follows: Section II describes the system model of the multi-hop cluster-based cooperative WSN and expresses the QoS requirements. The DPCO scheme is proposed in Section III. We further propose an approximation algorithm to reduce the computational complexity of the DPCO scheme. Section IV shows the simulation results of the proposed scheme. Finally, we conclude the paper in Section V.

II. SYSTEM MODEL

We consider a multi-hop cluster-based WSN. The transmission between two adjacent clusters is defined as a single-

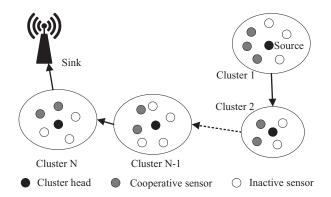


Fig. 1. Multi-hop cluster-based cooperative wireless sensor network

hop transmission. In our model, we assume that the nodes are grouped into N clusters and we have N-1 hops during the transmission. The routing path is predefined. Before the transmission, each cluster selects a node as its cluster head. Efficient clustering and routing algorithms such as those in [7], [8] can be used. The cluster head of cluster 1 is assumed to be the source node. The system model of the cooperative WSN is shown in Fig. 1.

A. Transmission Scheme

The transmission between adjacent clusters has three phases, namely the preparation phase (PP), the broadcast phase (BP) and the cooperation phase (CP). The time duration of the three phases are $\lambda_1 T$, $\lambda_2 T$ and $\lambda_3 T$ respectively where $\lambda_1 + \lambda_2 + \lambda_3 = 1$ and T is the time duration of each single-hop transmission. We assume that each cluster contains n sensors that are uniformly deployed in the cluster and the cluster head is located near the center of the cluster.

- 1) Preparation Phase: In the PP, the cluster head in the transmitter cluster calculates the optimal number of cooperative nodes (n_{tr}) , the transmission power in the BP (P_{bt}) and CP (P_{ct}) using the DPCO scheme. The value of n_{tr} , P_{bt} and P_{ct} are carried in the power control message and sent to other cooperative nodes along with the data in BP.
- 2) Broadcast Phase: In the BP, the cluster head broadcasts the data along with the power control message to the cooperative sensors within its cluster with power P_{bt} . The sensors that received the data successfully are selected to transmit with the cluster head in the CP. Since we assume that the sensors in the cluster are uniformly deployed and the cluster head is located in the center of the cluster, the number of the active sensors is proportional to P_{bt} and the total number of sensors n in each cluster. By selecting an appropriate level of P_{bt} to broadcast the data, we can have n_{tr} nodes selected as the cooperative nodes (including the cluster head itself) in the CP.
- 3) Cooperation Phase: In the CP, the cooperative nodes jointly transmit the data to the cluster head in the receiver cluster using an orthogonal Space-Time Block Code (STBC). We assume that the number of cooperative nodes is n_{tr} , including the cluster head itself. The total transmission power P_{ct} is equally divided among the cooperative nodes. The transmission power used by each sensor is consequently $\frac{P_{ct}}{n_{tr}}$.

B. QoS Requirements

We consider a multi-hop cluster-to-cluster communication scheme containing N clusters (see Fig. 1). We assume the cluster head is located in the center of each cluster. The distance between the centers of two adjacent clusters is denoted by d. We also assume long-range transmission between adjacent clusters since cooperative transmission is more energy efficient in that case [3]. Therefore the distances between the sensors in the adjacent clusters are approximately equal. We modeled the channel in the BP and CP using the additive white Gaussian noise (AWGN) channel and slow flat Rayleigh fading channel with AWGN respectively, since the inter-cluster distance is much larger than the intra-cluster distance [3].

Without loss of generality, we consider the transmission between cluster m and cluster m+1. In the CP, the cooperative sensors jointly transmit the data to the next cluster head using STBC through a MISO channel. The received signal at the cluster head of cluster m+1 is given by:

$$Y_{m+1} = \sqrt{\Lambda} H X_m + N_{m+1} \tag{1}$$

where $\Lambda=\beta d^{-\alpha}$ is the path loss, β is the path loss constant related to the channel and antennas (i.e., the wavelength of the signal and the antenna gain) and α is the path loss exponent. The elements of the $1\times n_{tr}$ channel vector H are independent identical distribution complex Gaussian random variables with zero mean and unit variance. X_m is the $n_{tr}\times l$ transmitted signal with transmission power $\frac{P_{ct}}{n_{tr}}$, where l is the length of the STBC. $N_{m+1} \sim N\left(0,\sigma^2\right)$ is the $l\times 1$ AWGN at the receiver. The transmission power of the transmitted space-time codeword is $\frac{P_{ct}}{n_{tr}}$ per node.

Considering the nodes in the transmitter cluster only know the distribution of the CSI, the outage capacity C_{out} [bps/Hz] of the CP is defined as [6]:

$$C_{out} = \lambda_3 \log_2 \left(1 + \gamma_{out} \right), \tag{2}$$

where γ_{out} is the minimum signal-to-noise ratio (SNR) for successful decoding at the receiver side. The outage probability p_{out} is defined as:

$$p_{out} = \Pr\left(\gamma < \gamma_{out}\right),\tag{3}$$

where γ is the actual SNR at the receiver side. According to our channel model in (1), γ is given by:

$$\gamma = \frac{\Lambda P_{ct} \left\| H \right\|_F^2}{n_{tr} \sigma^2},\tag{4}$$

where σ^2 is the noise power and $\|H\|_F^2$ is the squared Frobenius norm of the $1 \times n_{tr}$ channel vector H. According to the definition of H, $\|H\|_F^2 \sim \chi^2 \left(2n_{tr}\right)$ is a chi-square variable with $2n_{tr}$ degrees of freedom.

The average outage capacity is given by:

$$\bar{C}_{out} = (1 - p_{out}) C_{out} = \lambda_3 (1 - p_{out}) \log_2 (1 + \gamma_{out}).$$
 (5)

1) Delay Requirement: We consider the delay of the multi-hop cluster-to-cluster communication using an automatic repeat request (ARQ) protocol. We assume that the outage probabilities are equal in each of the N-1 hops. Therefore,

for transmission through N-1 hops, the number of failures k follows the negative binomial distribution:

$$k \sim NB \left(N - 1; p_{out} \right). \tag{6}$$

The probability mass function of the negative binomial distribution is

$$f(k; N-1, p_{out}) = {k+N-2 \choose k} p_{out}^{k} (1-p_{out})^{N-1}.$$

Proposition 1: Given the delay requirement D, the average delay of the transmission through N-1 hops is given by:

$$\bar{T} = E[(k+N-1)T] = \frac{(N-1)T}{1-p_{out}}.$$
 (8)

Thus we can have reliable transmission if $p_{out} \leq 1 - \frac{(N-1)T}{D}$ for any delay requirement D > (N-1)T. If $D \leq (N-1)T$, it is impossible to have reliable transmission under the delay requirement.

Proof: We first prove that $E[k] = \frac{(N-1)p_{out}}{1-p_{out}}$. Since the number of failures k follows the negative binomial distribution, the mean value of k can be calculated as:

$$E[k] = \sum_{k=0}^{\infty} kf(k; N-1, p_{out})$$

$$= \sum_{k=0}^{\infty} \frac{k(k+N-2)!}{k!(N-2)!} p_{out}^{k} (1-p_{out})^{N-1}$$

$$= \frac{(N-1)p_{out}}{1-p_{out}} \sum_{k=1}^{\infty} \frac{(k+N-2)!}{(k-1)!(N-1)!} p_{out}^{k-1} (1-p_{out})^{N}$$

$$= \frac{(N-1)p_{out}}{1-p_{out}} \sum_{k=0}^{\infty} f(k; N, p_{out})$$

$$= \frac{(N-1)p_{out}}{1-p_{out}}.$$
(9)

Note that in (8) N and T are constants. Thus the average delay is given by:

$$\bar{T} = E[(k+N-1)T] = \frac{(N-1)T}{1-p_{out}}.$$
 (10)

For any delay requirement D > (N-1)T, we must have $\bar{T} = \frac{(N-1)T}{1-p_{out}} \leq D$ and thus $p_{out} \leq 1 - \frac{(N-1)T}{D}$ to satisfy the reliable transmission requirement. Note that $0 < p_{out} < 1$. If $D \leq (N-1)T$, we should have $p_{out} \leq 1 - \frac{(N-1)T}{D} \leq 0$ for reliable transmission, which is impossible to satisfy.

2) Capacity Requirement: We assume that there are a total of L bits for transmission. In order to have reliable transmission in the CP, we have

$$\frac{L}{T} \le R_{ct} \le \bar{C}_{out},\tag{11}$$

where R_{ct} [bps/Hz] is the transmission data rate in the CP.

In the BP, the transmission data rate R_{bt} [bps/Hz] should be no less than the transmission data rate in the CP. Thus we have

$$R_{bt} \ge R_{ct} \ge \frac{L}{T}. (12)$$

Proposition 2: For any transmission under the QoS requirement and D > (N-1)T, there exists p_{out}^* that can maximize \bar{C}_{out} , which can be denoted as follows

$$\bar{C}_{out}^* = \max_{p_{out}} \left\{ \lambda_3 \left(1 - p_{out} \right) \log_2 \left(1 + \gamma_{out} \right) \right\}
s.t. \quad \bar{C}_{out} \ge \frac{L}{T}, 0 < p_{out} \le 1 - \frac{(N-1)T}{D}$$
(13)

where $\gamma_{out} = \frac{\Lambda P_{ct} F^{-1}(p_{out}|2n_{tr})}{n_{tr}\sigma^2}$ and $F^{-1}\left(p\left|v\right.\right)$ is the inverse chi-square cumulative distribution function (CDF) for a given probability p and v degrees of freedom.

Proof: From (2), (3) and (5), we know that $F^{-1}\left(p\left|v\right.\right)$ is directly proportional to p for any given v. Let $\xi=F^{-1}\left(1-\frac{NT}{D}\left|2n_{tr}\right.\right)$. For $p_{out}\in\left(0,1-\frac{(N-1)T}{D}\right]$, we have

$$\lim_{p_{out} \to 0} \bar{C}_{out} = 0,$$

$$\lim_{p_{out} \to 1 - \frac{NT}{D}} \bar{C}_{out} = \lambda_3 \left(1 - p_{out} \right) \log_2 \left(1 + \frac{\Lambda P_{ct} \xi}{n_{tr} \sigma^2} \right)$$
(14)

Since $\lim_{p_{out} \to 1 - \frac{NT}{D}} \bar{C}_{out} > 0$ and (5) is continuous at $p_{out} \in \left(0, 1 - \frac{(N-1)T}{D}\right]$, according to the extreme value theorem, there exists $p_{out} \in \left(0, 1 - \frac{(N-1)T}{D}\right]$ that can maximize \bar{C}_{out} .

C. Energy Consumption Analysis

For the transmission in each hop, the total power consumption is given by:

$$P_t = \lambda_1 P_{DPCO} + \lambda_2 P_{bt} + \lambda_3 P_{ct} + n_{tr} P_{cir}, \qquad (15)$$

where P_{DPCO} is the power consumption of the DPCO scheme in the PP, P_{cir} is the circuit power consumption of the sensor and n_{tr} is the number of sensors used for transmission. The total energy consumption for the transmission through N-1 hops is give by:

$$E_t = P_t \bar{T} = \frac{(N-1)P_t T}{1 - p_{out}}.$$
 (16)

In the BP, we assume the channel is AWGN with free space path loss (i.e., $\alpha=2$). Thus given the transmission data rate R_{bt} , we have

$$P_{bt} = r^2 \sigma^2 \left(2^{\frac{R_{bt}}{\lambda_2}} - 1 \right), \tag{17}$$

where r is the intracluster transmission range. We assume that the average cluster range is r_c and n sensors are normally deployed in each cluster. Therefore the approximate number of sensors that can successfully decode the broadcast message is given by:

$$n_{tr} = \left(\frac{r}{r_c}\right)^2 n = \frac{P_{bt}n}{r_c^2 \sigma^2 \left(2^{\frac{R_{bt}}{\lambda_2}} - 1\right)}.$$
 (18)

In the CP, a slow flat Rayleigh fading channel is assumed in the channel model. From (4) and (5), we have

$$P_{ct} = \frac{\gamma_{out} n_{tr} \sigma^2}{\Lambda F^{-1} \left(p_{out} \mid 2n_{tr} \right)} = \frac{2^{\frac{\bar{C}_{out}}{\lambda_3 (1 - p_{out})}} - 1}{\Lambda F^{-1} \left(p_{out} \mid 2n_{tr} \right)} n_{tr} \sigma^2. \tag{19}$$

From (19), we can see that there is no closed-form solution for cooperative transmission power. In the next section, we propose a dynamic power control and optimization (DPCO) scheme to determine the optimal value of n_{tr} , P_{bt} and P_{ct} for the total energy consumption. We further propose an approximation algorithm for the DPCO scheme that can reduce its computational complexity.

III. DYNAMIC POWER CONTROL AND OPTIMIZATION SCHEME

A. Scheme Description

For each single-hop transmission, the DPCO scheme is running in the PP. Given any QoS requirement with the delay D > (N-1)T, we aim to find the optimal value of P_{ct} , P_{bt} , n_{tr} and p_{out} for each single-hop transmission and thus minimize the total energy consumption of the multi-hop transmission (16). Note that n_{tr} is directly related to P_{bt} given the value of R_{bt} in (18). Thus n_{tr} and P_{bt} are jointly optimized. From Proposition 2 and (19), we know that given n_{tr} , the transmission power $P_{ct|n_{tr}}$ is directly proportional to the maximum average outage capacity \bar{C}_{out}^* . According to the QoS requirement, we have $\bar{C}_{out} \geq \frac{L}{T}$ and $p_{out} \leq 1 - \frac{(N-1)T}{D}$. $P_{ct|n_{tr}}$ is optimized when p_{out} (n_{tr}) = p_{out}^* (n_{tr}) and \bar{C}_{out}^* = $\frac{L}{T}$. Therefore, P_{ct} and p_{out} are also jointly optimized. The optimization problem can now be denoted as:

$$\left\{ P_{ct|n_{tr}^*}^*, n_{tr}^* \right\} = \underset{P_{ct|n_{tr}}, n_{tr}}{\arg \min} E_t \left(P_{ct|n_{tr}}, n_{tr} \right). \tag{20}$$

Note that the value of $P^*_{ct|n^*_{tr}}$ depends on the choice of n^*_{tr} . However in order to determine n^*_{tr} , we need to figure out $P^*_{ct|n_{tr}}$ for every possible n_{tr} . $P_{ct|n_{tr}}$ and n_{tr} are interrelated with each other in the optimization process.

In the DPCO scheme, we first find the conditional optimal $P_{ct|v}^*$ for all possible v, which is given by:

$$\begin{split} P_{ct|v}^* &= \mathop{\arg\min}_{P_{ct|v}} E_t \left(P_{ct|v} \mid v \right), 1 \leq v \leq n \\ s.t. &\quad P_{ct,\min} \leq P_{ct|v} \leq P_{ct,\max}, \end{split} \tag{21}$$

where $P_{ct, \min}$ and $P_{ct, \max}$ are the minimum and maximum value of $P_{ct|v}$ respectively.

Then we can determine the optimal n_{tr}^{*} as

$$n_{tr}^* = \arg\min_{v} E_t \left(v \middle| P_{ct|v}^* \right), 1 \le v \le n.$$
 (22)

We then have the optimal $P^*_{ct|n^*_{tr}}$, $P^*_{bt|n^*_{tr}}$ and thus the optimal E^*_t according to (15) and (16).

Since there is no closed-form solution for cooperative transmission power $P_{ct|v}$, we use a dynamic power control (DPC) algorithm to find the conditional optimal $P^*_{ct|v}$. We will show that given any $n_{tr}=v$, $P_{ct|v}$ converges to its optimum $P^*_{ct|v}$ with a sufficient small change δ in O(1) iterations.

In Algorithm 1, we use $P_{ct|v,I_{\max}}$ as the approximation of $P^*_{ct|v}$ since $\left|P_{ct|v,I_{\max}} - P^*_{ct|v}\right| \leq \delta$ where δ is sufficient small. For energy saving purpose, there is no need to cooperatively transmit the data if the QoS requirement cannot be fulfilled with the maximum transmission power $P_{ct,\max}$.

Algorithm 1 DPCO scheme

```
Initialization: n_{tr}^* = 1, E_{t,\min} = \infty, P_{ct|n_{tr}^*} = P_{ct,\max}
for each v \in \Omega = \{1, 2, \dots, n\} do
    DPC algorithm initialization: P_{ct|v,0} = P_{ct,\max}, \, \eta_0 = 1, \, \pi_0 = \frac{P_{ct,\max} - P_{ct,\min}}{M}, \, M \in Z^+ for 1 \leq i \leq I_{\max} do
          1) According to (13), calculate \bar{C}^*_{out,i} using P_{ct|v,i-1}.
          2) \eta_i = sgn\left(\bar{C}_{out,i}^* - \frac{L}{T}\right) where sgn\left(\cdot\right) is the signum
         function.

3) \pi_i = \min \left\{ \frac{3+\eta_{i-1}\eta_i}{4}, 1 \right\} \pi_{i-1}.
        4) \hat{P}_{ct|v,i} = P_{ct|v,i-1} - \eta_i \pi_i.

5) P_{ct|v,i} = \max \left\{ \min \left\{ \hat{P}_{ct|v,i}, P_{ct,\max} \right\}, P_{ct,min} \right\}.

if P_{ct|v,i} = P_{ct,max} then
               break the current for loop
          end if
     end for
    Calculate E_t\left(v\right) using P_{ct\mid v\,,I_{\max}} and v. if P_{ct,\min} < P_{ct\mid v} < P_{ct,\max} and E_t\left(v\right) < E_{t,\min} then E_{t,\min} = E_t\left(v\right), \ n_{tr}^* = v, \ P_{ct\mid n_{tr}^*} = P_{ct\mid v}
     end if
end for
if P_{ct|n_{tr}^*} = P_{ct,\max} then
     No possible transmission can fulfill the QoS requirement.
end if
```

Proposition 3: Given $n_{tr}=v$ in the DPC algorithm, $P_{ct|v}$ converges to $P_{ct|v}^*$ with a sufficient small change δ in O(1) iterations and we can use $P_{ct|v,I_{\max}}$ as the approximation of $P_{ct|v}^*$.

Proof: If $P_{ct,\min} < P_{ct|v} < P_{ct,\max}$, $P^*_{ct|v}$ must fall into one of the M equal parts in interval $[P_{ct,\min}, P_{ct,\max}]$. We also notice that π_i will not halve its value until $\eta_{i-1}\eta_i = -1$. Thus we have M iterations at most before π_i halves its value. After the first time π_i is decreased by half, it is easy to see that π_i can only stay unchanged for two iterations at most. We define δ as

$$\delta = \frac{\pi_0}{2^K} = \frac{P_{ct,\text{max}} - P_{ct,\text{min}}}{2^K M} \tag{23}$$

where K is a positive integer that makes δ sufficient small compared with π_0 . According to the algorithm it is obvious that $\left|P_{ct|v},_i-P_{ct|v}^*\right|\leq \pi_i$ after π_i first halves itself. Thus we have $\left|P_{ct|v},_i-P_{ct|v}^*\right|\leq \delta$ in $O\left(M+2K\right)=O\left(1\right)$ iterations. Let $I_{\max}>M+2K$ and we can then use $P_{ct|v},_{I_{\max}}$ as the approximation of $P_{ct|v}^*$.

We assume that n sensors are normally deployed in each cluster with the cluster range r_c . Since the minimum value of R_{bt} is $\frac{L}{T}$, given $n_{tr}=v$, the optimal broadcast transmission power $P_{bt|v}^*$ is denoted as

$$P_{bt|v}^* = \frac{vr_c^2 \sigma^2 \left(2^{\frac{L}{\lambda_2 T}} - 1\right)}{n}.$$
 (24)

After we have $P^*_{ct|v}$ and $P^*_{bt|v}$ for all possible $n_{tr}=v$, we can determine n^*_{tr} according to (22) and thus in turn determine $P^*_{ct|n^*_{tr}}$ and $P^*_{bt|n^*_{tr}}$.

B. Approximation Algorithm

To reduce the computational complexity in the DPCO scheme, we propose an approximation algorithm. Note that the computational complexity in DPCO scheme is mainly introduced by the DPC algorithm. The DPC algorithm is used for the optimization problem in (13) and (21) and there is no closed-form expression for $F^{-1}(p|v)$. If we can get an approximation of $F^{-1}(p|v)$ which can be quickly evaluated, the computational complexity will be significantly reduced. Inspired by the work in [9], we estimate the MISO channel in our model using a Gaussian approximation.

Since $||H||_F^2$ in (4) follows a chi-square variable with $2n_{tr}$ degrees of freedom, we can calculate the mean value of γ as:

$$\mu_{\gamma} = \frac{\Lambda P_{ct}}{n_{tr}\sigma^2} E\left[\|H\|_F^2 \right] = \frac{2\Lambda P_{ct}}{\sigma^2}.$$
 (25)

We also calculate the variance of γ as

$$\sigma_{\gamma}^{2} = \left(\frac{\Lambda P_{ct}}{n_{tr}\sigma^{2}}\right)^{2} \operatorname{var}\left(\|H\|_{F}^{2}\right) = \frac{1}{n_{tr}} \left(\frac{2\Lambda P_{ct}}{\sigma^{2}}\right)^{2}.$$
 (26)

If we expand (2) in Taylor series at μ_{γ} we have

$$C_{out}(\gamma) = \lambda_3 \log_2(1 + \mu_\gamma) - \sum_{k=1}^{\infty} \frac{\lambda_3}{k \ln 2} \left(\frac{\mu_\gamma - \gamma}{1 + \mu_\gamma}\right)^k. \quad (27)$$

According to (27) the second-order approximation for μ_C is given by

$$\mu_C = E\left[C_{out}\right] \approx \lambda_3 \log_2\left(1 + \mu_\gamma\right) - \frac{\lambda_3}{2\ln 2} \left(\frac{\sigma_\gamma}{1 + \mu_\gamma}\right)^2$$
 (28)

where σ_{γ}^2 is the variance of γ . Note that the approximation is only valid for $|\gamma - \mu_{\gamma}| < 1$. If we expand C_{out}^2 in a Taylor series, the second-order approximation for σ_C^2 is given by:

$$\sigma_C^2 = E\left[C_{out}^2\right] - \left(E\left[C_{out}\right]\right)^2$$

$$\approx \left(\frac{\lambda_3}{\ln 2}\right)^2 \left[\frac{\sigma_\gamma^2}{\left(1 + \mu_\gamma\right)^2} - \frac{\sigma_\gamma^4}{4(1 + \mu_\gamma)^4}\right].$$
(29)

We assume that the approximate channel capacity \hat{C}_{out} follows a normal distribution with a mean μ_C and a standard deviation σ_C , which is denoted as $\tilde{C}_{out} \sim N\left(\mu_C, \sigma_C^2\right)$. We further define the outage probability \tilde{p}_{out} for \tilde{C}_{out} , which is given by:

$$\tilde{p}_{out} = \Pr\left(C < \tilde{C}_{out}\right) = \frac{1}{2} + \frac{1}{2}\operatorname{erf}\left(\frac{\tilde{C}_{out} - \mu_C}{\sqrt{2}\sigma_C}\right)$$
 (30)

where $\operatorname{erf}\left(\cdot\right)$ is the error function. From (30) we have

$$\tilde{C}_{out} = \mu_C + \sqrt{2}\sigma_C \text{erf}^{-1} (2\tilde{p}_{out} - 1)$$
 (31)

where $\operatorname{erf}^{-1}(\cdot)$ is the inverse error function, which can also be defined in terms of the Maclaurin series.

$$\operatorname{erf}^{-1}(z) = \frac{\sqrt{\pi}}{2} \left(z + \frac{\pi}{12} z^3 + \frac{7\pi^2}{480} z^5 + \cdots \right).$$
 (32)

The approximate average outage capacity is defined as

$$\tilde{C}_{out} = (1 - \tilde{p}_{out}) \, \tilde{C}_{out}
\approx \frac{1 - \tilde{p}}{2} \left(\mu_C + \sqrt{\frac{\pi}{2}} \sigma_C \left(\tilde{p} + \frac{\pi}{12} \tilde{p}^3 + \frac{7\pi^2}{480} \tilde{p}^5 \right) \right)$$
(33)

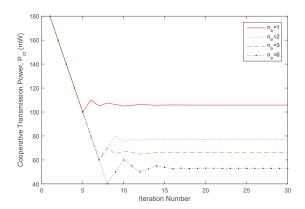


Fig. 2. Performance of the dynamic power control algorithm with different

where $\tilde{p}=2\tilde{p}_{out}-1$. Compared with (13), we can see that (33) is a polynomial function on \tilde{p} that has a straightforward solution for the optimization of \tilde{C}_{out} . If we substitute \tilde{C}_{out} for \tilde{C}_{out} and \tilde{p}_{out} for p_{out} respectively, the computational complexity in the first step of the DPC algorithm can be significantly reduced.

IV. SIMULATION AND ANALYSIS

In this section, we give the simulation results to show the efficiency of DPCO scheme. We also show that the approximation algorithm provides accurate channel estimations. The parameters in the simulation are given in TABLE I.

TABLE I. PARAMETERS FOR SIMULATION

Symbol	Description	Value
β	Path loss constant	1
α	Path loss exponent	2
n	Number of sensors per cluster	10
d	Transmission distance	100 m
r_c	Cluster range	10 m
σ^2	Noise power	5 μW
$P_{ct,max}$	Maximum of P_{ct}	200 mW
$P_{ct,min}$	Minimum of P_{ct}	0 mW
π_0	Initial step in DPC algorithm	10 mW
P_{cir}	Circuit power consumption	10 mW
$\frac{L}{T}$	Capacity Requirement	1 bps/Hz
$\lambda_1, \lambda_2, \lambda_3$		0.1, 0.15, 0.75

First, we investigate the DPC algorithm. We set M=20 and $\pi_0=10$ mW. Given different $n_{tr}=v$, the simulation results in Fig. 2 show that $P_{ct|v}$ converges to its optimal value $P_{ct|v}^*$ with sufficiently small difference in a limited number of iterations ($I_{\max}=30$). Note that the optimal cooperative transmission power $P_{ct|n_{tr}}^*$ is inversely proportional to the number of cooperative sensors n_{tr} .

In Fig. 3 we show that under the QoS requirement, there exists the optimal outage probability p_{out}^* that can maximize the average outage capacity $\bar{C}_{out}.$ Given $n_{tr}=6,$ Fig. 3 shows that \bar{C}_{out} reaches its maximum value $\bar{C}_{out}^*=1$ bps/Hz at $p_{out}^*=0.188.$ We also see that the approximation algorithm gives a similar result to that for the actual channel. In this case, the approximate average outage capacity \bar{C}_{out} reaches its maximum value $\bar{C}_{out}^*=0.998$ bps/Hz at $\tilde{p}_{out}^*=0.178.$

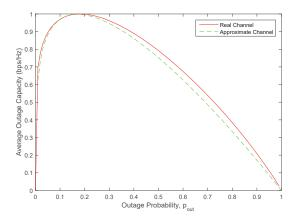


Fig. 3. Average outage capacity with different p_{out} for $n_{tr}=6$ and $P_{ct\mid n_{tr}}=53~\text{mW}$

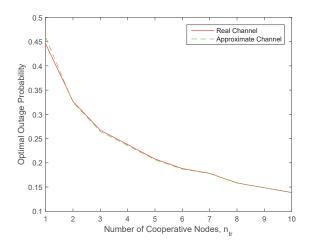


Fig. 4. Optimal outage probability with different n_{tr}

We give the optimal outage probability p_{out}^* for various values of n_{tr} in Fig. 4. It shows that p_{out}^* is inversely proportional to n_{tr} . We also note that the approximation algorithm gives a similar result.

The relation of P_t and n_{tr} is given in Fig. 5. From (15) and taking into account the retransmissions, we define the average total power consumption as

$$\bar{P}_t(n_{tr}) = \frac{P_t(n_{tr})}{1 - p_{out}^*(n_{tr})}$$
 (34)

where $p_{out}^*\left(n_{tr}\right)$ is the optimal outage probability corresponding to n_{tr} . From Fig. 5, we see that P_t and \bar{P}_t reach their minimum value at $n_{tr}=2$ and $n_{tr}=3$ respectively. We choose $n_{tr}=3$ as the optimal solution according to the definition in (16) and (34). Note that for the optimal n_{tr}^* , the optimal outage probability $p_{out}^*\left(n_{tr}^*\right)$ should fulfill the QoS requirement $p_{out}^*\left(n_{tr}^*\right) \leq 1 - \frac{(N-1)T}{D}$. If $p_{out}^*\left(n_{tr}^*\right)$ is out of range $(p_{out}^*\left(n_{tr}^*\right) > 1 - \frac{(N-1)T}{D}$), the new optimal value \hat{n}_{tr}^* should be the smallest $n_{tr} \in (n_{tr}^*, n]$ that fulfills the QoS requirement, since \bar{P}_t monotonically increases with $n_{tr} \in (n_{tr}^*, n]$ and $p_{out}^*\left(n_{tr}^*\right)$ is inversely proportional to n_{tr} .

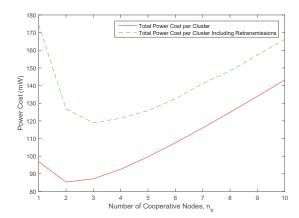


Fig. 5. Performance of the dynamic power control algorithm with different values of n_{tr} .

V. CONCLUSION

In this paper, we investigated the power consumption and optimization in a multi-hop QoS-constrained cooperative WSN in a fading environment. We showed that there is no closed form solution for the power optimization problem with certain QoS constraints in the fading environment. For each single-hop transmission, we proposed a three-phase transmission scheme. We then proposed the DPCO scheme to optimize the power consumption. By using DPCO scheme, cooperative diversity is utilized and the power consumption of the multi-hop transmission is minimized. We further proposed a channel approximation algorithm to reduce the computational complexity of DPCO scheme. The simulation results showed the efficiency of the DPCO scheme.

REFERENCES

- V. Gungor and G. Hancke, "Industrial wireless sensor networks: Challenges, design principles, and technical approaches," *Industrial Electronics, IEEE Transactions on*, vol. 56, no. 10, pp. 4258–4265, Oct 2009.
- [2] A. Paulraj, R. Nabar, and D. Gore, Introduction to Space-Time Wireless Communications, 1st ed. New York, NY, USA: Cambridge University Press, 2008.
- [3] S. Cui, A. Goldsmith, and A. Bahai, "Energy-efficiency of mimo and cooperative mimo techniques in sensor networks," *Selected Areas in Communications, IEEE Journal on*, vol. 22, no. 6, pp. 1089–1098, Aug 2004.
- [4] S. Jayaweera, "Virtual mimo-based cooperative communication for energy-constrained wireless sensor networks," Wireless Communications, IEEE Transactions on, vol. 5, no. 5, pp. 984–989, May 2006.
- [5] A. Del Coso, U. Spagnolini, and C. Ibars, "Cooperative distributed mimo channels in wireless sensor networks," *Selected Areas in Communication*s, *IEEE Journal on*, vol. 25, no. 2, pp. 402–414, February 2007.
- [6] A. Goldsmith, Wireless Communications. New York, NY, USA: Cambridge University Press, 2005.
- [7] O. Younis and S. Fahmy, "Heed: a hybrid, energy-efficient, distributed clustering approach for ad hoc sensor networks," *Mobile Computing*, *IEEE Transactions on*, vol. 3, no. 4, pp. 366–379, Oct 2004.
- [8] W. Heinzelman, A. Chandrakasan, and H. Balakrishnan, "Energy-efficient communication protocol for wireless microsensor networks," in *System Sciences*, 2000. Proceedings of the 33rd Annual Hawaii International Conference on, Jan 2000, pp. 10 pp. vol.2–.
- [9] J. Perez, J. Ibanez, L. Vielva, and I. Santamaria, "Closed-form approximation for the outage capacity of orthogonal stbc," *Communications Letters*, *IEEE*, vol. 9, no. 11, pp. 961–963, Nov 2005.