



This is a postprint version of the following published document:

Sajjad, M. M., Bernardos, C. J., Jayalath, D. & Tian, Y. C. (2022, marzo). Inter-Slice Mobility Management in 5G: Motivations, Standard Principles, Challenges, and Research Directions. IEEE Communications Standards Magazine, 6(1), 93-100.

DOI: 10.1109/mcomstd.0001.2000025

© 2022 IEEE. Personal use of this material is permitted. Permission from IEEE must be obtained for all other uses, in any current or future media, including reprinting/republishing this material for advertising or promotional purposes, creating new collective works, for resale or redistribution to servers or lists, or reuse of any copyrighted component of this work in other works.

# Inter-Slice Mobility Management in 5G: Motivations, Standard Principles, Challenges and Research Directions

Muhammad Mohtasim Sajjad, Member, IEEE, Carlos J. Bernardos, Dhammika Jayalath, Senior Member, IEEE, and Yu-Chu Tian, Senior Member, IEEE

Abstract—Mobility management in a sliced 5G network introduces new and complex challenges. In a network-sliced environment, user mobility has to be managed among not only different base stations or access technologies but also different slices. Managing user mobility among slices, or inter-slice mobility, motivates the need for new solutions. This article, presented as a tutorial, focuses on the problem of inter-slice mobility from the perspective of 3GPP standards for 5G. It provides a detailed overview of the relevant 3GPP standard principles. Accordingly, key technical gaps, challenges, and corresponding research directions are identified towards achieving seamless inter-slice mobility within the current 3GPP network slicing framework.

*Index Terms*—5G, Inter-Slice Mobility Management, Network Slicing, Service-Based Architecture, Machine Learning.

### INTRODUCTION

N Etwork slicing enables simultaneous provisioning of diverse service types over the same physical infrastructure. Four service types are defined for network slicing in the Third Generation Partnership Project (3GPP) Release 16 specifications [1]. These include Ultra-Reliable Low Latency Communications (URLLC), Vehicle-to-Everything (V2X), Massive IoT (MIoT), and the conventional enhanced Mobile Broadband (eMBB). For several use cases within each service type, the 3GPP specifications support the offering of communication services via a single or different network slices as shown in Fig. 1.

The availability of a communication service over different slices gives users a choice to change their slice if desired. Although a network slice is generally expected to deliver the user/service requirements consistently all the time (especially for URLLC and V2X use cases), users with active sessions may wish to change their slices if their preferences or requirements change over time. The slice owners may also wish to move users out of a slice, thus causing users to seek alternate slices to resume connectivity. Hence, in addition to the traditional horizontal (i.e., inter-technology handovers) and vertical handovers (i.e., inter-technology handovers), handovers among different slices (i.e., inter-slice handovers) are also expected in a network-sliced environment. An example scenario showing these different forms of handover is depicted in Fig. 2.

Muhammad Mohtasim Sajjad, Dhammika Jayalath, and Yu-Chu are with Queensland University of Technology, Brisbane, Australia. Carlos J. Bernardos is with Universidad Carlos III de Madrid, Madrid, Spain.

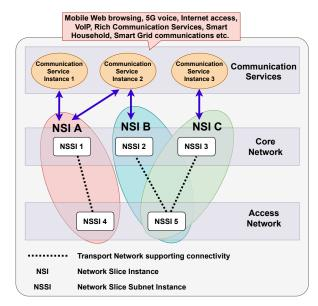
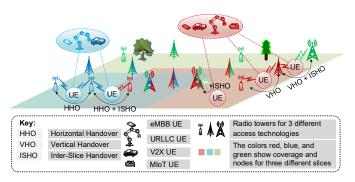


Fig. 1: Communication services provided by different Network Slice Instances (NSIs) as defined in the 3GPP standard TS 28.530. The shown NSIs can be different instances of the same or different slices. This paper considers the latter and uses the generic term of network slice which includes the definition of an NSI.



Fige 2: 2n examines an inexamine contract work as ficed diffinability tyen first ment shown slices (and the UEs) belong to one of the four service types (i.e., URLLC, VZ, eMBB, and MIoT). showing different handover types of UEs. The shown slices (and the UEs) belong to one of the four service types (i.e., URLLC, V2X, eMBB, and MIoT).

Inter-slice handover is a new form of handover. Unlike the horizontal handovers, the inter-slice handover may not

Main causes	Potential triggers	Description	Initiation point
Slice-specific conditions	RAN conditions	Due to the stochastic behavior of a wireless channel, users in a mobile environment might experience the drop in the Received Signal Strength, Bit Error Rate, Signal-to-Interference and Noise Ratio.	UE-initiated
	Slice delay	Depending on slice composition and resources, factors such as link capacity at front/backhaul, scheduling at RAN, queueing and NF pro- cessing delays at core network can lead to undesirable slice delays.	UE-initiated
	Reliability	The error rate of a slice can increase (e.g., due to physical node/link failures, security attacks) resulting in reduced reliability of a slice.	UE-initiated
Service/Appl. requirements	QoS requirements	Deterioration of the desired QoS of an ongoing Application/Service (in terms of throughput, error rate, jitter etc.) is possible due to different network events.	UE-initiated
Slice owner/ Network operator's preferences	Slice load	The high utilization of available slice resources can overload a slice. The slice owner/network operator can thus enforce inter-slice mobility for some users, for instance, for better resource management, or to simply serve their premium user base better.	Network-triggered
	Subscription policies	A network slice may provide services to a user under specific subscrip- tion policies. Once a user consumes its allowed services, it may be forced out from the slice.	Network-triggered
	Pricing/Billing	A network slice may discontinue its services to a user, if a user runs out of its available credit.	Network-triggered
Intra-/Inter- Technology handovers	Horizontal handover	A mobile user moving into a new Registration Area might move out of the coverage of its current slice, and may consequently require to undergo inter-slice handover.	UE-initiated
	Vertical handover	The user's choice to switch to another access technology might also require it to undergo inter-slice handover if its desired access technology is not supported by the current slice.	UE-initiated
User preferences	Monetary costs	Different slices might offer same services at different costs.	UE-initiated
	Slice isolation level	Some users might prefer slices with higher degree of isolation charac- terized by the level of resource, infrastructure or NFs sharing with other slices.	UE-initiated
	Slice security	Slices with strong security mechanisms might be preferred by some users.	UE-initiated
	Slice policies	Slice owners would employ their own specific policies, which govern their overall service and slice management. A user may prefer an alternate slice if, for instance, frequenting between access technologies, finds another slice offering suitable policies for VHOs.	UE-initiated

TABLE I:	Example	inter-slice	handover	causes
----------	---------	-------------	----------	--------

always be event-triggered. Also, similar to vertical handovers, the inter-slice handovers may not always involve the physical mobility of the User Equipment (UE). Hence, the users/UEs belonging to any service type may require to undergo interslice handovers for a number of reasons. As shown in Fig. 2, the inter-slice handover may occur as a standalone event or as a result of a horizontal or a vertical handover.

The communication services for different service types impose highly diverse requirements on the network. The tailored slices designed to meet these requirements will naturally have their own service-type specific inter-slice handover dynamics. Therefore, the inter-slice handover dynamics will be significantly divergent for slices belonging to different service types. For example, most of the MIoT UEs will be stationary or will have very low mobility [2], so the inter-slice handovers triggered due to horizontal handovers are less likely. Such scenarios, however, are expected to occur routinely for UEs belonging to, for instance, eMBB or V2X use cases. Likewise, the core URLLC and V2X slices are expected to be deployed closer to the UEs through edge technologies to achieve lower network delays. This may not always be the case for eMBB or MIoT UEs. Table I lists some example factors that can possibly trigger inter-slice mobility in different service types. In this article, however, we focus on the fundamental operational aspects of the inter-slice handovers without addressing the inter-slice mobility dynamics of any specific service type.

It has been recognized that mobility management in a sliced network requires new protocols [2], [3]. However, in the contemporary research, only limited efforts have been made on the problem of inter-slice mobility management [4], [5]. These solutions only give basic guidelines, and do not provide any specific framework or protocol for inter-slice mobility management.

The practical significance of inter-slice mobility management solutions requires them to comply with standard practices. In this regard, these solutions are required to be in compliance with the standard principles of the network slicing framework as specified by the 3GPP. The standard 3GPP network slicing framework, from architectural and operational perspective, is mainly concentrated on 5G core network, as will be discussed later. A novel Service-Based Architecture (SBA) at 5G core network provides the basis for network slicing. At the Radio Access Network (RAN) level, traffic/QoS differentiation among different service flows is applied to support slicing.

The 3GPP network slicing framework does not inherently support inter-slice handovers. That is, the session continuation support among slices is not specified. As a result, when a user/UE wishes to change its slice, its ongoing session at its current slice is released before it can be re-established over an alternate slice. Apart from that, mechanisms for interslice handover decision are also necessary, among other key

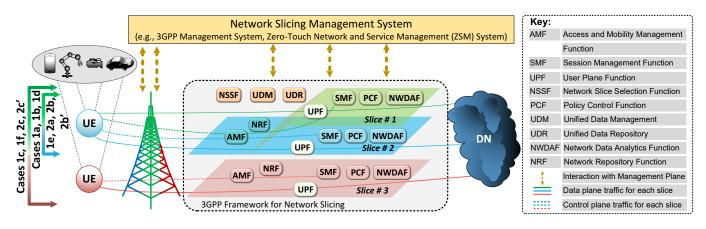


Fig. 3: A representation of network slicing in 3GPP SBA (based on [6]). Possible forms (or cases) of inter-slice switching are also shown, which are described later.

features. In this vein, this article aims to identify key technical gaps and challenges for inter-slice mobility as per the current 3GPP specifications (Release 16). Hereinafter, we use the term *inter-slice switching* to refer to the process of UE switching (or changing) slices without session continuation. The terms *inter-slice handover* and *inter-slice mobility management* are used interchangeably to refer to the process when a UE moves among slices with seamless continuation of its ongoing session.

In the following, we first discuss the 3GPP standard principles and relevant mechanisms that constitute inter-slice switching in SBA. Several possible forms (referred to as *cases*) of inter-slice mobility are discussed. A detailed explanation of one example case is provided to describe the underlying procedures. Finally, some challenges, and the corresponding research directions are identified, which can be pursued for developing comprehensive and efficient inter-slice handover solutions within the standard network slicing framework of the 3GPP.

# INTER-SLICE SWITCHING IN 3GPP SBA - STANDARD PRINCIPLES

A network slice, according to 3GPP, is a logical network with specific network characteristics and capabilities. It is essentially a set of virtual/logical network functions (NFs) that run on top of network resources such as compute, storage, and networking. These NFs can be overarching (e.g., NSSF), slice-specific (e.g., SMF/UPF), or shared among slices. Some NFs, however, can be deployed flexibly either as slice-specific or shared, depending on deployment needs. The AMF is a prominent such example as shown in Fig. 3. In addition, instances of some other NFs, such as UDM/UDR, can possibly exist simultaneously as overarching, slice-specific, as well as shared.

In order to communicate over a slice, it is required that a UE first registers itself with the slice. For this purpose, the UE carries out a Registration procedure with the AMF. The AMF, in addition to Registration Management, is also responsible for access control and mobility management for UE. After successfully registering with the slice, the UE can establish a session with a Data Network (DN) through this slice. The traffic exchange between the UE and DN is in the form of PDUs (Protocol Data Units), and the communication session among them is termed as a PDU session. A PDU session can be of type IP, Ethernet, or Unstructured, to support requirements of different service types (or use cases) [1]. The UE sends a request to Session Management Function (SMF) for PDU session establishment (as well as PDU session release when required). Apart from UE's session management, SMF also configures and controls the User Plane Functions (UPFs). A UPF is the data plane entity at the core network where the actual traffic routing and forwarding takes place. The role of other NFs in inter-slice switching, as shown in Fig. 3, is described later in the following sections.

## Principles for Inter-Slice Switching

A network slice in SBA is commonly identified through an identifier namely S-NSSAI (Single Network Slice Selection Assistance Information). The 3GPP standard procedures in a sliced network usually deal with a set of S-NSSAIs, which form an *NSSAI*. Every PLMN (Public Land Mobile Network) domain supports a specific set of S-NSSAIs for UEs known as *Configured NSSAI*. A UE can have subscriptions to multiple S-NSSAIs in a network. An S-NSSAI with which a UE has an active subscription is referred to as a *Subscribed S-NSSAI*. A UE, however, can only avail services of a slice (e.g., establishing a PDU session to a DN over it), if the network allows connectivity over the slice. A set of slices to which the UE is allowed to connect to at any given time is termed as *Allowed NSSAI*. A UE can access up to eight slices at a time.

In principle, a UE can only switch to a slice if it is present in its *Allowed NSSAI*. If a UE wishes to access a slice to which it is subscribed to, but is currently not present in the *Allowed NSSAI*, it can request the network to include the slice in the *Allowed NSSAI* by sending a *Requested NSSAI* through a Registration procedure (discussed later). A *Requested NSSAI* through a refers to the set of slices (S-NSSAIs) requested by the UE to be included in the *Allowed NSSAI*. If a UE does not explicitly request the network for a particular slice (S-NSSAI), the network serves the UE via at least one *default S-NSSAI*  (slice), which is chosen from the *Subscribed S-NSSAIs* of the UE.

The inter-slice switching may or may not require a modification in the current *Allowed NSSAI*. The modification of the *Allowed NSSAI* can be done either by the UE or the network slice itself, by carrying out certain procedures. The modification of the *Allowed NSSAI* is followed by the PDU Session Management process, which includes the release of PDU session from the current slice and its (re-)establishment with the desired target slice. Specifically, the procedures for the modification of *Allowed NSSAI* involve mechanisms such as the UE Configuration Update and Registration, while session management involves PDU Session Release and PDU Session (Re-)Establishment procedures.

**UE Configuration Update:** This procedure is normally used by the network to update certain configurations at the UE side, for instance, Access and Mobility Management related parameters. It can also be used to modify the *Allowed NSSAI* of the UE. In the context of inter-slice switching, the network/AMF can enforce the removal of a slice from *Allowed NSSAI* with which the UE has an active session. This will force the UE to connect to an alternate slice.

**Registration (with or without AMF Relocation):** Registration is normally required when a UE wishes to access network services or moves out of a registration area. It can also be used by a UE to request modification of the *Allowed NSSAI*. In the context of inter-slice switching, the UE can carry out Registration in order to acquire the desired slice(s) (S-NSSAI(s)) in the *Allowed NSSAI*. During the Registration process, the AMF Relocation may also take place (i.e., a new AMF may be chosen) if the current AMF is unable to serve all slices in the new *Allowed NSSAI*.

**UE-/Network-Initiated PDU Session Release:** Through this procedure, the network or the UE can initiate the release of an ongoing PDU session. In the context of inter-slice switching, the network may initiate the PDU Session Release to indicate the unavailability of a slice. This procedure at the network slice can be initiated by the AMF, SMF, or PCF. With the PDU Session Release procedure, all configurations (e.g., QoS configurations) as well as resources associated with the PDU Session are released. Such resources include, the allocated IP address, any UPF resources, and RAN resources.

**PDU Session Establishment:** In the context of inter-slice switching, the UE carries out the PDU Session Establishment to (re-)establish its (ongoing) session over an alternate slice. The UE can decide to initiate this procedure itself if it wishes to switch to another slice. The UE may also carry out this procedure if it is forced by the network to switch slices (i.e., through the aforementioned UE Configuration Update or the PDU Session Release procedures).

## FORMS OF INTER-SLICE SWITCHING IN 3GPP SBA

Depending on the availability of the candidate S-NSSAI and the PDU session status, both the UE-initiated inter-slice switching and the network-triggered inter-slice switching can occur in several forms. These forms accordingly define the order of sequence of their respective protocol operations. We refer to these forms as different *cases* of inter-slice switching. These are briefly described below. The sequence of the involved procedures in each case is shown in Fig. 4.

## Network-Triggered Inter-Slice Switching

Cases 1a to 1f represent network-triggered inter-slice switching. Cases 1a, 1b, and 1c are triggered through UE

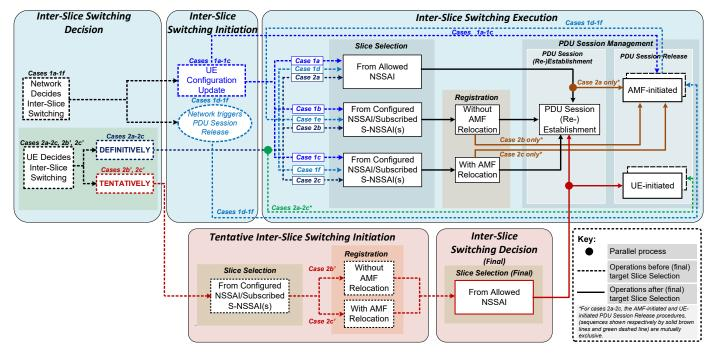


Fig. 4: Inter-slice switching cases - sequence of operations

Configuration Update, while Cases 1d, 1e, and 1f are triggered by enforcing the PDU Session Release. An AMF-initiated PDU Session Release procedure is also carried out in Cases 1a, 1b, and 1c, as a result of UE Configuration Update (Fig. 4). This is because the AMF determines that the slice with an active PDU session with UE is now unavailable in its *Allowed NSSAI*.

In Cases 1a and 1d, the UE is able to choose a suitable alternate slice from the already available *Allowed NSSAI*. The UE can then (re-)establish its session over this slice. In other cases, however, the UE does not have a suitable alternate slice in the *Allowed NSSAI* to connect to. Therefore, it chooses the alternate slice (S-NSSAI) from the *Configured NSSAI/Subscribed S-NSSAI(s)* and performs Registration to obtain its desired slice (S-NSSAI) in *Allowed NSSAI*. The Registration process in Cases 1b and 1e does not require the AMF Relocation/(Re-)selection. However, for Cases 1c and 1f, the Registration process also involves the AMF Relocation.

## **UE-Initiated Inter-Slice Switching**

In contrast to the network-triggered inter-slice switching, the UE can possibly choose to initiate the inter-slice switching tentatively or definitively. Cases 2a to 2c shown in Fig. 4 are definitive cases, while Cases 2b' and 2c' are tentative cases. In definitive cases, the UE decides to switch slices definitely (i.e., it decides to leave the current slice regardless of whether a suitable alternate slice is available in Allowed NSSAI, e.g., due to very high costs or zero throughput etc.). Accordingly, the PDU Session Release procedure is also triggered either right away by the UE (sequence represented through dashed green line in Fig. 4), or by the network during the PDU Session (Re-)Establishment in Case 2a, or Registration in Cases 2b and 2c (sequences represented through solid brown lines in Fig. 4). In tentative cases, on the other hand, the user does not experience any unacceptable issues with the current slice. It simply attempts to obtain a (set of) possible alternate slice(s) (S-NSSAI(s)) in Allowed NSSAI through Registration (e.g., for same service guarantees at lower costs). It makes the final slice selection and decides to switch slices only after the successful completion of the Registration process.

It is worth mentioning that in the *tentative* cases, the modification to *Allowed NSSAI* during Registration does not remove the currently active slice (S-NSSAI) from the *Allowed NSSAI*. So, whether the Registration process completes successfully or not, the PDU session of UE over the current slice remains intact until the UE makes the final decision to switch slices.

In the *definitive* Case 2a, the UE decides to switch to an alternate slice that is already present in *Allowed NSSAI*. In Cases 2b and 2c, the UE first performs Registration to obtain its target slice (S-NSSAI) in *Allowed NSSAI*. For Case 2b, the Registration does not require the AMF Relocation. For Case 2c, the Registration does require AMF Relocation. During Registration, as soon as the AMF learns that the modification to *Allowed NSSAI* has led to the unavailability of a currently active slice, it initiates the PDU Session Release procedure over this slice as well. Notably, such initiation of PDU Session Release during Registration does not occur in network-triggered inter-slice switching cases. This is because in each

of those cases the PDU Session Release is already executed before Registration either explicitly (i.e., for Cases 1d, 1e, and 1f) or on successful completion of the UE Configuration Update procedure (i.e., for Cases 1a, 1b, and 1c).

The *tentative* cases 2b' and 2c' also follow the same sequence of procedures as 2b and 2c, however, unlike Cases 2b and 2c, the Registration in Cases 2b' and 2c' does not remove the currently active slice (S-NSSAI) from the *Allowed NSSAI*. This allows the UE to make the final decision to switch slices after the Registration process completes successfully.

# An Example Inter-Slice Switching Case

We now summarize the workflow of an example inter-slice switching case to show the role and interaction among different SBA NFs during the inter-slice switching process. Case 1b is chosen for this purpose as its operation encompasses most major procedures common in some other cases as well. The signaling sequence of Case 1b is shown in Fig. 5. The constituent procedures of Case 1b including the UE Configuration Update, PDU Session Release, Registration and PDU Session Establishment are described as specified in the 3GPP standard TS 23.502 [7].

In Case 1b, the AMF triggers inter-slice switching by removing the currently active slice (S-NSSAI) of UE from its *Allowed NSSAI*. The UE's session is released, and it stops receiving traffic from the current slice. The AMF communicates the modified *Allowed NSSAI* to the UE via UE Configuration Update Command message. The UE, however, chooses its alternate slice from *Configured NSSAI/Subscribed S-NSSAI(s)*. The UE then sends a Registration Request message containing its *Requested NSSAI* to AMF. The AMF verifies the *Requested NSSAI* through UE's subscription information, which it retrieves from UDM/UDR. The NSSF can also assist the AMF for *Requested NSSAI* verification, and provisioning of new *Allowed NSSAI* with UE's desired slices (S-NSSAI(s)) in the Registration Accept message.

The UE is now ready to start the PDU Session (Re-)Establishment with its desired slice (S-NSSAI). It sends the PDU Session Establishment Request to SMF via AMF. The AMF may first select a suitable SMF, especially if the operator deploys multiple SMFs (e.g., for load balancing). To process the UE's request, the SMF first retrieves the Session Management (SM) subscription data from UDM. After verifying the UE's SM subscription, the SMF performs a number of functions before accepting the UE's PDU Session Establishment request. These include:

- Initiation of UE authentication/authorization with external DN.
- PCF selection and retrieval of the policy information (e.g., charging and QoS information) from PCF. This information is enforced by the SMF during the PDU Session Management.
- UPF(s) selection, which will handle UE's traffic at data plane. N4 sessions establishment with UPF(s) also takes place which allow SMF-UPF interaction. During the N4 sessions establishment, the SMF provides UPF(s) with

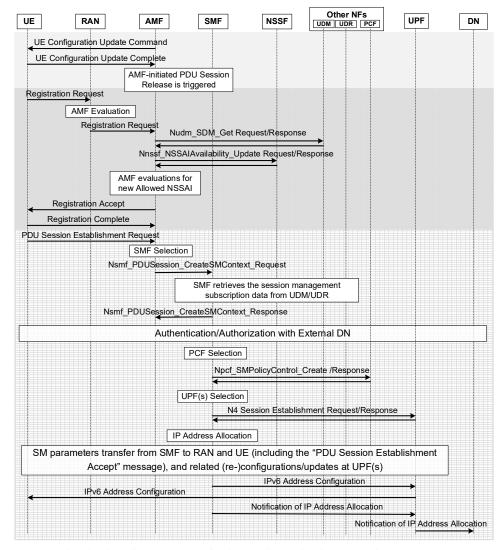


Fig. 5: Signaling sequence for inter-slice switching operation (Case 1b)

packet detection, enforcement, and reporting rules for handling the UE's traffic at the data plane.

- IP address allocation, which (assuming IPv6 addressing) is advertised to UE later on when the PDU Session Establishment completes successfully.
- Communicating the SM parameters to UE and RAN.

The successful configuration of the SM parameters at UE and RAN also marks the completion of the PDU session establishment process. The SMF eventually provides the IPv6 Address Configuration information (i.e., an IPv6 Prefix) and sends it to the UE via the UPF(s). The uplink/downlink packet delivery from/to the UE subsequently starts over the new slice.

# TOWARDS SEAMLESS INTER-SLICE MOBILITY – KEY CHALLENGES AND RESEARCH DIRECTIONS

The capability to ensure seamless inter-slice mobility is an essential requirement in a sliced mobile network. It is thus imperative that the inter-slice switching mechanisms are enhanced with seamless inter-slice handover support mechanisms. In this vein, some key technical gaps and challenges, as well as the corresponding research directions are discussed as follows.

Session Continuity: Smooth continuation of an ongoing session is a primary requirement to achieve an inter-slice handover. The session continuation for IPv6 sessions is considered in [8], where session continuation among slices is achieved through the standard Mobile IPv6, and the GPRS Tunnelling Protocol (GTP) of 3GPP. These solutions are shown to impose a trade-off between low latency, and higher (signaling and resource utilization) costs. The potential alternate approach is network-based session continuation mechanisms (e.g., based on Proxy Mobile IPv6 principles specified in the Internet Engineering Task Force RFC 5213), which can balance such trade-offs [9].

*Timely Slice Selection and Inter-Slice Handover Triggering:* For an efficient inter-slice handover operation, it is critical that a suitable target slice is decided in a timely manner, and handover is triggered to the target slice at a precise instant (i.e., neither too early, nor too late). Both these are complex challenges considering the dynamics of a network-sliced environment. This complexity becomes more evident when the candidate slices are orchestrated based on dynamically shared resources. A powerful approach to address these challenges is to use data analytics, which paves the way to apply machine learning techniques. Several machine learning techniques have already been proposed which can effectively predict parameters such as network delay, loss rate, jitter, throughput etc. [10]. Based on these predicted values, a suitable target slice among several candidate slices can be selected and time-to-handover towards it can also be determined.

New Protocol Entities for Inter-Slice Handover Management: The inter-slice handover being an enhanced capability requires new protocol entities in the 3GPP network slicing framework (e.g., for target slice selection, and others discussed next). For network-triggered inter-slice handovers, these functionalities can be executed at an inter-slice handover manager which can be defined as a dedicated overarching NF at SBA. This NF can utilize functionalities of other core NFs, for instance, it can leverage a cross-slice, overarching NWDAF the standard NF for data analytics - for any decision making capabilities, or NSSF for target slice selection. A potential alternate is to deploy the inter-slice handover manager as a dedicated management function at the management plane. The emerging Artificial Intelligence-based management systems such as Zero-Touch Network and Service Management (ZSM) offer several features for effective management of inter-slice handover related operations, even in highly dynamic and complex network slicing environments [11]. The inter-slice handover manager at ZSM can utilize the standard ZSM services, for instance, its end-to-end analytics and intelligence services for inter-slice handover decision making etc.

For UE-initiated inter-slice handovers, however, enhancing user devices or UEs with new protocol entities is not straightforward. This is mainly due to challenges involved in the required modifications in the UE's protocol stack. Moreover, these functionalities may be resource-intensive causing significant overheads on the limited UE resources (e.g., battery power). Fortunately, middleware solutions exist which can act as handover managers on behalf of UE [12]. These managers (e.g., hosted at a nearby trusted fog server) can run computationally intensive tasks (e.g., machine learning algorithms) on UE's behalf during the inter-slice handover process.

Inter-Slice Handover Information Gathering and Exchange: The effectiveness of data analytics and machine learning at the inter-slice handover manager entities requires timely and up-to-date information on the prevailing conditions of the target/candidate slices. At SBA, the slice-specific NWDAF can be seen as a central entity for inter-slice handover related information gathering and exchange. It can receive various events information from other core network NFs such as AMF, SMF, and PCF. Information/Data retrieval from other NFs such as UDM/UDR, NSSF, and NRF, is also possible. Although the inter-slice handover manager NF at SBA can leverage information from NWDAF of each slice, the standard NWDAF interactions are confined only to core network NFs of a slice. For operations such as inter-slice handover decision, RAN information from target slices as well as from UE is also desired. For this purpose, enhancements to existing slice information gathering and exchange mechanisms are necessary. In fact, some works (e.g., [13]) have already proposed solutions in this direction which extend the existing network data analytics framework and its interactions beyond the core network NFs, encompassing, for instance, the RAN and management plane as well.

For ZSM-based inter-slice handover manager, the standard ZSM data collection services offer additional advantages. In addition to supporting data collection from RAN and core network domains, these services can collect infrastructure-level information as well (e.g., about resource-consumptions of individual NFs from the underlying Network Functions Virtualization (NFV) Orchestrator).

The UE based inter-slice handover manager would mostly rely on user-perceived parameters such as Quality-of-Experience, throughput, delay, loss rate etc. However, information from candidate slices is also necessary. Slice advertisement mechanisms (e.g., as proposed in [14]) can be implemented to provide such information to the UE-based inter-slice handover manager.

*Inter-Slice Handover Preparation:* The ability to predict the inter-slice handover beforehand can foster mechanisms for inter-slice handover preparation. Slice advertisements containing up-to-date slice information is an example of inter-slice handover preparation mechanism. These mechanisms, in turn, can support the proactive initiation of inter-slice handovers (e.g., proactive establishment of an inter-slice tunnel [8]) as opposed to triggering the handover reactively as the conditions have already deteriorated.

*Inter-Slice Handover Scheduling:* The inter-slice handover process may not be a desirable operation for UEs belonging to URLLC and V2X service types. In this regard, the UEs or slice owners may *schedule* the inter-slice handover process at specific intervals only. For instance, when a vehicle (a V2X UE) is stationary or moving in a non-congested area, or when a robotic device at a remote factory (a URLLC UE) is performing a non-critical task. Again, the prediction mechanisms can provide necessary intelligence to schedule the execution of inter-slice handover at a suitable interval.

Managing Inter-Slice Handovers with Horizontal and Vertical Handovers: A critical mobility management scenario in a network-sliced environment occurs when an inter-slice handover is triggered as a result of a horizontal or a vertical handover (as depicted in Fig. 2). Both these scenarios are prone to high latencies as they require simultaneous management of a UE's mobility to a new subnet or access technology and to a new slice. Hence, in addition to the standalone interslice handover solutions, integrated solutions would be needed which can collectively handle horizontal/vertical handovers alongside inter-slice handovers within a unified mobility management framework.

Security of the Inter-Slice Handovers: The security threat landscape of network slicing is extremely broad and constantly evolving. This is due to the embodiment of various technologies such as Software-Defined Networking, NFV, Internet-of-Things, Machine Learning etc. [15] – each bringing its own set of vulnerabilities into network slicing. Securing inter-

slice handover is thus a critical requirement. A number of security attacks can be launched by exploiting the handover signaling messages between the UE and slices. The clear text transmission of Allowed/Requested NSSAI in these messages makes the inter-slice handover process particularly vulnerable to several threats. The possible threats include Denial-of-Service, Session Hijacking, Malicious Mobile Node Flooding, Man-in-the-middle, and redirection attacks. For example, an authorized but malicious node masquerading as an AMF, can transmit fake Allowed NSSAI in a false UE Configuration Update message to a set of UEs (e.g., IoT devices). This can prompt these devices to simultaneously send PDU Session (Re-)Establishment or Registration Request messages to a target slice. Overloading a slice with such requests can cause Denial-of-Service for legitimate users. Potential approaches to mitigate such threats include privacy protection mechanisms for S-NSSAIs, for example, the use of encrypted S-NSSAI, or replacing the actual S-NSSAIs in signaling messages with Temporary S-NSSAIs as studied in the 3GPP technical report 33.813.

#### CONCLUSIONS

Representing a paradigm shift in network engineering, network slicing requires new protocols. In particular, mobility management in a network-sliced environment requires new and efficient solutions. This article investigates the problem of inter-slice mobility from the 3GPP standards' perspective. It provides a thorough overview of the 3GPP standard principles pertinent to the UE's movement between different slices. Based on these principles, the article highlights some prospective research directions, and in particular, the potential of "data analytics" and "machine learning" techniques for supporting seamless inter-slice mobility, consistent with the current 3GPP network slicing framework.

#### REFERENCES

- System Architecture for the 5G System; Stage 2 Release 16, 3GPP Std. TS 23.501, Rev. V16.9.0, June 2021.
- [2] X. Foukas et al., "Network Slicing in 5G: Survey and Challenges," in IEEE Communications Magazine, vol. 55, no. 5, pp. 94-100, May 2017.
- [3] X. Li et al., "Network Slicing for 5G: Challenges and Opportunities," in *IEEE Internet Computing*, vol. 21, no. 5, pp. 20-27, 2017.
- [4] H. Zhang et al., "Network Slicing Based 5G and Future Mobile Networks: Mobility, Resource Management, and Challenges," in *IEEE Communications Magazine*, vol. 55, no. 8, pp. 138-145, Aug. 2017.
- [5] F. Z. Yousaf et al., "Network slicing with flexible mobility and QoS/QoE support for 5G Networks," 2017 IEEE International Conference on Communications Workshops (ICC Workshops), Paris, 2017, pp. 1195-1201.
- [6] F. Mademann. "System architecture milestone of 5G Phase 1 is achieved", 3GPP.org. https://www.3gpp.org/news-events/3gppnews/1930-sys\_architecture (accessed Feb. 16, 2022)
- [7] Procedures for the 5G System; Stage 2 Release 16, 3GPP Std. TS 23.502, Rev. V16.9.0, June 2021.
- [8] M. M. Sajjad et al., "On Session Continuation among Slices for Inter-Slice Mobility Support in 3GPP Service-based Architecture," in 31st IEEE Annual International Symposium on Personal, Indoor and Mobile Radio Communications (PIMRC), London, United Kingdom, 2020 pp. 1-7.
- [9] J. Lee et al., "Comparative Handover Performance Analysis of IPv6 Mobility Management Protocols," in *IEEE Transactions on Industrial Electronics*, vol. 60, no. 3, pp. 1077-1088, Mar. 2013.
- [10] J. Xie et al., "A Survey of Machine Learning Techniques Applied to Software Defined Networking (SDN): Research Issues and Challenges," in *IEEE Communications Surveys & Tutorials*, vol. 21, no. 1, pp. 393-430, First quarter 2019.

- [11] C. Benzaid and T. Taleb, "AI-Driven Zero Touch Network and Service Management in 5G and Beyond: Challenges and Research Directions," *IEEE Network*, vol. 34, no. 2, pp. 186-194, 2020.
- [12] N. Nasser, S. Guizani and E. Al-Masri, "Middleware Vertical Handoff Manager: A Neural Network-Based Solution," 2007 IEEE International Conference on Communications, 2007, pp. 5671-5676
- [13] E. Pateromichelakis et al., "End-to-End Data Analytics Framework for 5G Architecture," in *IEEE Access*, vol. 7, pp. 40295-40312, 2019.
- [14] X. An et al., "On end to end network slicing for 5G communication systems," *Transactions on Emerging Telecommunications Technologies*, vol. 28, no. 4, p. e3058, 2017.
- [15] R. F. Olimid and G. Nencioni, "5G Network Slicing: A Security Overview," *IEEE Access*, vol. 8, pp. 99999-100009, 2020.

**Muhammad Mohtasim Sajjad** [M'17] (m.sajjad@ieee.org) is a PhD candidate with the School of Electrical Engineering and Robotics, Queensland University of Technology, Brisbane, Australia. His research interests include network slicing, network virtualization and mobile communications.

**Carlos J. Bernardos** (cjbc@it.uc3m.es) is an Associate Professor at the University Carlos III of Madrid, Spain. His current research interests include network virtualization and 5G.

**Dhammika Jayalath** [M'99, SM'11] (dhammika.jayalath@qut.edu.au) is a Senior Lecturer with the School of Electrical Engineering and Robotics, Queensland University of Technology, Brisbane, Australia. His current research interests include 5G systems, cooperative communications, communications theory.

**Yu-Chu Tian** [M'00, SM'19] (y.tian@qut.edu.au) is a Full Professor with the School of Computer Science, Queensland University of Technology, Brisbane, Australia. His current research interests include big data computing, cloud computing, computer networks, optimization and machine learning, networked control systems, and cyber-physical system security.