# Autonomous Vehicles That Interact With Pedestrians: A Survey of Theory and Practice

Amir Rasouli<sup>10</sup> and John K. Tsotsos

Abstract—One of the major challenges that autonomous cars are facing today is driving in urban environments. To make it a reality, autonomous vehicles require the ability to communicate with other road users and understand their intentions. Such interactions are essential between vehicles and pedestrians, the most vulnerable road users. Understanding pedestrian behavior, however, is not intuitive and depends on various factors, such as demographics of the pedestrians, traffic dynamics, environmental conditions, and so on. In this paper, we identify these factors by surveying pedestrian behavior studies, both the classical works on pedestrian-driver interaction and the modern ones that involve autonomous vehicles. To this end, we will discuss various methods of studying pedestrian behavior and analyze how the factors identified in the literature are interrelated. We will also review the practical applications aimed at solving the interaction problem, including design approaches for autonomous vehicles that communicate with pedestrians and visual perception and reasoning algorithms tailored to understanding pedestrian intention. Based on our findings, we will discuss the open problems and propose future research directions.

*Index Terms*—Autonomous vehicles, pedestrian behavior, traffic interaction, survey.

#### I. INTRODUCTION

**WER** since the introduction of early commercial automobiles, engineers and scientists have been striving to achieve autonomy, that is removing the need for human involvement in controlling the vehicles. Apart from the increased level of comfort for drivers, autonomous vehicles can positively impact society both at micro and macro levels [1], [2].

Replacing human drivers with autonomous control systems, however, comes at the price of creating a social interaction void. Besides being a dynamic control task, driving is a social phenomenon and requires interactions between all road users involved to ensure the flow of traffic and to guarantee the safety of others [3].

In the context of driving, interaction has a broad meaning and may involve tasks such as identifying other road

The authors are with the Department of Electrical Engineering and Computer Science, York University, Toronto, ON M3J 1P3, Canada (e-mail: aras@eecs.yorku.ca; tsotsos@eecs.yorku.ca).

Digital Object Identifier 10.1109/TITS.2019.2901817

smort ge alicad

Fig. 1. The autonomous car is communicating with pedestrians at a crosswalk indicating that it is safe to cross. Source: [8].

users, analyzing their behavior, communicating with them, if necessary, predicting their future actions, and choosing an appropriate response accordingly.

Social interaction can play an important role in resolving various potential ambiguities in traffic. For example, if a car wants to turn at a non-signalized intersection on a heavily travelled street, it might wait for another driver's signal indicating the right of way. In the case of pedestrians, interaction can help them to understand when it is safe for them to cross the road, e.g. by receiving a signal from the driver [4] (see Fig. 1). Recent field studies of autonomous vehicles show how the lack of social understanding can result in traffic accidents [5] or erratic behaviors towards pedestrians [6].

Given that autonomous vehicles may commute without any passengers on board, they are subject to malicious behavior, similar to those observed against a number of autonomous robots used in malls [7]. For example, some people might step in front of the autonomous vehicles to force them to change their route or interrupt their operation. Understanding the true intention of these people can help the vehicles act accordingly.

A large body of studies in the field of behavioral psychology have addressed the social aspects of driving and identified numerous factors that can potentially influence the way road users behave [9]–[11]. Factors such as pedestrians' demographics [12], road conditions [11], social factors [10], and traffic characteristics [13] are shown to significantly influence pedestrian crossing decisions. However, there is a missing component in the literature, namely a holistic view of pedestrian crossing behavior to identify the extent of these factors and to explain in what ways they are interrelated.

In the context of intelligent driving, intention estimation algorithms have been developed to predict forthcoming actions

1524-9050 © 2019 IEEE. Translations and content mining are permitted for academic research only. Personal use is also permitted, but republication/redistribution requires IEEE permission. See https://www.ieee.org/publications/rights/index.html for more information.

Manuscript received May 3, 2018; revised December 31, 2018; accepted February 21, 2019. Date of publication March 15, 2019; date of current version February 28, 2020. This work was supported in part by the Natural Sciences and Engineering Research Council of Canada (NSERC), in part by the NSERC Canadian Field Robotics Network (NCFRN), in part by the Air Force Office for Scientific Research (USA), and in part by the Canada Research Chairs Program through grants to JKT. The Associate Editor for this paper was L. M. Bergasa. (*Corresponding author: Amir Rasouli.*)

of pedestrians [14] and drivers [15]. Technologies have also been introduced that enable autonomous vehicles to communicate with road users, such as V2V [16] and V2P [17] wireless communication mechanisms, and various visual intent displays such as LED lights [18] or projectors [19]. The majority of these approaches, nonetheless, disregard the theoretical findings of traffic interaction and treat the problem as dealing with a rigid dynamic object rather than a social being [20].

This paper addresses the above shortcomings and establishes a connection between studies on traffic interaction from different disciplines. More specifically, we first discuss various methods of studying pedestrian behavior, their efficiency and popularity in the literature. We then conduct a comprehensive review of pedestrian behavior studies including the classical studies on driver-pedestrian interaction and the studies that involve autonomous vehicles. Based on our findings we present a visualization highlighting past studies of pedestrian behavior and how they are connected to one another. In the second part of the paper, we focus our attention on the practical systems designed for communicating with pedestrians, and understanding and predicting their behavior. We conclude our paper with discussion of open research problems in the field of traffic social interaction and proposal for future directions.

#### II. METHODS OF STUDY

The methods of studying human behavior (in traffic scenes) have transformed during past decades as new technological advancements have emerged. Traditionally, written questionnaires [21], [22] or direct interviews [23] were widely used to collect information from traffic participants or authorities monitoring the traffic. Some modern studies still rely on questionnaires especially in cases where there is a need to measure the general attitudes of people towards various aspects of driving, e.g. crossing in front of autonomous vehicles [24]. These forms of studies, however, have been criticized for the bias people have in answering questions, the honesty of participants in responding or even how well the interviewees are able to recall a particular traffic situation.

Traffic reports are mainly generated by professionals such as police forces after accidents [25]. The advantage of traffic reports is that they provide good detail regarding the elements involved in a traffic accident, albeit not being able to substantiate the underlying reasons.

In addition, behavior can be analyzed via on-site observation by the researcher either present in the vehicle [26] or standing outside [27] while recording the behavior of the road users. Observations can be both naturalistic and scripted. In a naturalistic format, normal activities of road users are monitored without notifying them of such recording [28]. In a scripted setting, the participants, e.g. drivers or pedestrians, are instructed to perform certain actions, and then the reactions of other parties are observed [29], [30]. A major drawback of observation is the strong observer bias, which can be caused by both the observers' misperception of the traffic scenes or their subjective judgments.

New technological developments in the design of sensors and cameras have given rise to different modalities of




Fig. 2. Examples of Wizard of Oz technique. (a) The driver is disguised as a car seat [30] and (b) the driver is driving the car from a right-hand steering wheel while a dummy driver is sitting in the actual driver's seat [18].

recording traffic events. Eye tracking devices are one such system that can record participants' eye movements during driving [31] or even pedestrians who are crossing a street [32]. Computer simulations [33] and video recordings of traffic scenes [22] are also widely used to study the behavior of drivers in laboratory environments. These methods, however, are criticized for not providing realistic driving conditions, therefore the observed behaviors may not necessarily reflect the ones exhibited by road users in a real traffic scenario.

Naturalistic recording of traffic scenes (both videos [34] and photos [35]), is, perhaps, one of the most effective methods for studying traffic behavior. Although the first instances of such studies date back to almost half a century ago [36], they have gained tremendous popularity in recent years. In this method of study, a camera (or a network of cameras) are placed either inside the vehicles [37]-[39] or outside on roadsides [40], [41]. Since the objective is to record the natural behavior of the road users, the cameras are located in inconspicuous places not visible to the observees. In the context of recording driving habits, although the presence of the camera might be known to the driver, it does not alter the driver's behavior in the long run. In fact, studies show that the presence of cameras may only influence the first 10-15 minutes of the driving, hence the beginning of each recording is usually discarded at the time of analysis [26]. An added advantage of recording compared to on-site observation is the possibility of revising the observation and using multiple observers to minimize bias [36].

Naturalistic recording, similar to on-site observation, may also be affected by observer bias. Moreover, in some cases, it is hard to recognize certain behaviors or underlying motives, e.g. whether a pedestrian notices the presence of the car or looks at the traffic signal in the scene and why. To remedy this issue, it is common to employ a hybrid approach where recordings or observations are combined with on-site interviews [42]. Using this method, after recording a behavior, the researcher approaches the corresponding road user and asks questions regarding their experience, for example, whether they looked at the signal prior to crossing. Overall, the hybrid approach can help resolve the ambiguities observed in certain behaviors.

In the context of autonomous driving research, the Wizard of Oz technique [18] is common in which the experimenters simulate the behavior of an intelligent system to observe

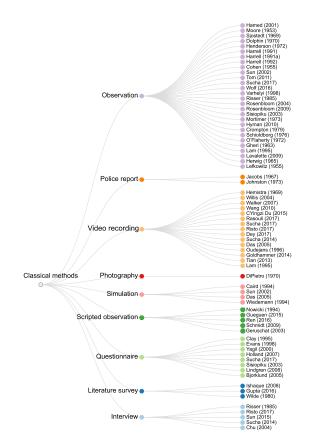


Fig. 3. Data collection methods used in the classical pedestrian behavior studies.

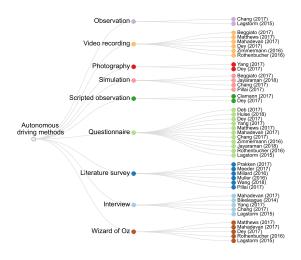


Fig. 4. Data collection methods used in the pedestrian behavior studies involving autonomous vehicles.

the reaction of subjects. Using this technique, experimenters may disguise themselves as a car seat [30] or control the vehicle from a hidden place inside the vehicle [18] that is not observable by the participants (see Fig. 2).

Figures 3 and 4 summarize the works presented in this paper and their methods of study. Note that in this figure literature survey refers to expert studies that generate new findings based on past works.

#### **III. PEDESTRIAN BEHAVIOR STUDIES**

We divide pedestrian behavior studies into two categories, classical studies and ones involving autonomous vehicles. Compared to studies with autonomous vehicles, the classical studies focus on pedestrian behavior while interacting with human drivers instead of vehicles. All the factors identified in the literature are italicized in the text.

## A. Classical Studies

The early works in pedestrian behavior studies come from early 1950s, and since then there has been a tremendous amount of research done on various factors that impact pedestrian behavior. Given the magnitude of the work in this area, an exhaustive survey of all the literature would be prohibitive. As a result, only a subset of major works will be presented.

We divide the factors that influence pedestrian behavior into two groups, the ones that directly relate to pedestrians and environmental ones. For a summary of these factors and how they are interrelated refer to Fig. 5.

1) Pedestrian Factors:

*a) Social factors:* Among the social factors, perhaps, *group size* is one of the most influential ones. Heimstra *et al.* [36] conducted a naturalistic study to examine the crossing behavior of children and found that they commonly (in more than 80% of the cases) tend to cross as a group rather than individually. *Group size* changes both the behavior of the drivers with respect to the pedestrians and the way the pedestrians act at crosswalks. For instance, it is shown that drivers more likely yield to groups of pedestrians (3 or more) than individuals [40], [43].

When crossing as a group, pedestrians tend to be more careless, and pay less *attention* at crosswalks and often accept shorter gaps between the vehicles to cross [11], [41], [44] or do not look for approaching traffic [42]. *Group size* is also found to impact the way pedestrians comply with the traffic laws, i.e. *group size* exerts some form of social control over individual pedestrians [45]. It is observed that individuals in a group are less likely to follow a person who is breaking the law, e.g. crossing on the red light [28].

In addition, group size, for obvious reasons, influences *pedestrian flow* which determines how fast pedestrians cross the street. Wiedemann [46] indicates that if there is no interaction between the pedestrians, there is a linear relationship between *pedestrian flow* and *pedestrian speed*. This means, in general, pedestrians walk slower in denser groups.

*Social norms*, or as some experts refer to as "informal rules" [47], play a significant role in how traffic participants behave and how they predict each other's intention [21]. *Social norms* also influence how acceptable a particular action is in a given traffic situation [48]. The difference between *social norms* and legal norms (or formal rules) can be illustrated using the following example: formal rules define the speed limit of a street, however, if the majority of drivers exceed this limit, the *social norm* is then quite different [21].

The influence of *social norms* is so significant that merely relying on formal rules does not guarantee safe interaction between traffic participants. To highlight this fact,

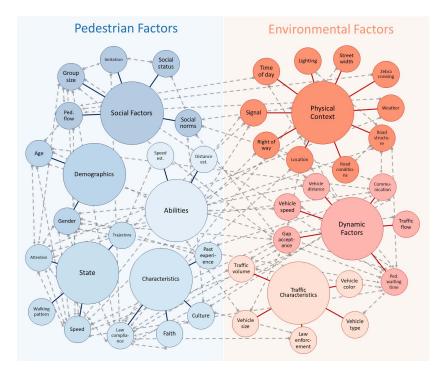


Fig. 5. Factors involved in pedestrian decision-making process at the time of crossing. The diagram is based on a meta-analysis of the past literature. The large circles refer to the major factors and small circles connected with solid lines are sub-factors. The dashed lines show the interconnection between different factors and arrows show the direction of influence.

Johnston [49] describes the case of a 34-year old married woman who was extremely cautious (and often hesitant) when facing yield and stop signs. In a period of four years, this driver was involved in 4 accidents, none of which she was legally at fault. In three out of four cases the driver was hit from behind, once by a police car. This example illustrates how disobeying *social norms*, even if it is legal, can disrupt traffic flow.

*Social norms* even influence the way people interpret the law. For example, the concept of "psychological right of way" or "natural right of way" has been studied [21]. This concept describes the situation in which drivers want to cross a non-signalized intersection. The law requires the drivers to yield to the traffic from the right. However, in practice drivers may do quite the opposite depending on the *social status* (or configuration) of the street. It is found that factors such as *street width, lighting* conditions or the presence of shops may determine how the drivers would behave [50].

*Imitation* is another social factor that defines the way pedestrians (as well as drivers [51]) would behave. A study by Yagil [52] shows that the presence of a law-adhering (or law-violating) pedestrian increases the likelihood of other pedestrians to obey (or disobey) the law. This study shows that the impact is more significant when law violation is involved.

The probability of *imitation* occurrence may depend on the *social status* of the person who is being imitated. In the study by Lefkowitz *et al.* [28] a confederate was asked by the experimenter to cross or stand on the sidewalk. The authors observed that when the research confederate was wearing a fancy outfit, there was a higher chance that other pedestrians imitate his actions (either breaking the law or complying). This idea, however, is challenged by Dolphin *et al.* [53] whose

findings indicate that *social status* and *gender* have no effect on *imitation*. The authors claim that *group size* is a better predictor of *imitation*, which means the larger the size of the group, the lower the chance of pedestrians imitating others.

*b)* Demographics: Arguably, gender is one of factors that influences pedestrian behavior the most [36], [54], [55]. Studies show that women in general are more cautious than men [36], [52], [54] and demonstrate a higher degree of *law* compliance [13], [27].

Furthermore, *gender* differences affect the motives of pedestrians when complying with the law. Yagil [52] argues that crossing behavior in men is mainly predicted by normative motives (the sense of obligation to the law) whereas in women it is better predicted by instrumental motives (the perceived danger or risk). He adds that women are influenced by social values, e.g. what people think about them, while men are mainly care about physical conditions, e.g. *road structure*.

Men and women differ in the way they pay *attention* to the environment before or during crossing. For instance, Tom and Granié [27] show that prior to and during a crossing event, men more frequently look at vehicles whereas women look at traffic lights and other pedestrians, i.e. they have different *attention* patterns. Women also change their gaze pattern according to *road structure*, show a higher behavior variability [54], and cross with a lower *speed* compared to men [9].

Age impacts pedestrian behavior in obvious ways. Generally, elderly pedestrians are physically less capable compared to adults, and as a result, they walk slower [9], have a more varied *walking pattern* (e.g. do not have steady velocity) [56] and are more cautious in terms of gap acceptance [40], [57]. Being more cautious means older pedestrians, compared to adults and children, spend a longer time paying *attention* to the traffic prior to crossing [39]. Furthermore, the elderly and children are found less able to correctly assess the speed of vehicles, hence are more vulnerable [31]. It is also interesting to note that there is a higher variability observed in younger pedestrians' behavior, making them less predictable [54].

c) State: The speed of pedestrians is thought to influence their visual perception of dynamic objects. Oudejans *et al.* [58] argue that while walking, pedestrians have better optical flow information, and consequently, a better sense of *speed and distance estimation*. Thus walking pedestrians are less conservative to cross compared to standing ones.

Pedestrian *speed* may vary depending on the conditions such as *road structure*. For instance, pedestrians tend to walk faster during crossing compared to when they walk on sidewalks [59] or walk faster on wider sidewalks as the density of pedestrians can be lower [55]. When vehicles have *the right of way* or pedestrians' *trajectory* is towards the vehicles, they tend to cross faster [59]. In addition, *road structure* impacts crossing *speed*. For example, Crompton [60] reports pedestrian mean speed at different crosswalks as follows: 1.49 m/s at *zebra crossings*, 1.71 m/s as crossing with pedestrian refuge island and 1.74 m/s at pelican crossings.

Other factors that have been shown to affect pedestrian *speed* include *group size*, generally slower in larger groups, [10], [35], [61], *age*, pedestrians tend to get slower as they age, [10], [62], *time of day*, generally walk faster in early morning rush, and *road structure*, if there is more space for pedestrians, they tend to walk faster [10].

The effect of *attention* on traffic safety has been extensively studied in the context of driving [63]–[66]. As for pedestrians, the majority of them tend to pay *attention* prior to crossing, the frequency of which may vary depending on the crosswalk delineation such as the presence of traffic *signals* or *zebra crossing* lines [39]. A study by Geruschat *et al.* [32] shows that the type of objects pedestrians pay *attention* to may vary depending on their *speed*, *law compliance*, *age* and *road structure*. For example, while moving, pedestrian subjects primarily fixated on crossing elements, and when standing at the curb, on cars. In addition, pedestrians who were crossing early against the light were looking at the cars whereas others were focusing on the traffic light. Some findings suggest that when pedestrians make eye contact with drivers, the drivers are more likely to slow down and yield [67].

Hyman *et al.* [68] investigate the effect of *attention* on pedestrian walking *trajectory*. They show that pedestrians who are distracted by the use of electronics, such as mobile phones, are 75% more likely to display inattentional blindness (not noticing the elements in the scene). Distracted pedestrians often change their walking direction and, on average, walk slower than undistracted pedestrians.

*Trajectory* or pedestrian walking direction is another factor that plays a role in the way pedestrians make a crossing decision. Schmidt and Färber [29] argue that when pedestrians are walking in the same direction as the vehicles, they tend to make riskier decisions regarding whether to cross. According to the authors, walking direction can alter the ability of pedestrians to estimate speed. In fact, pedestrians have a more accurate *speed estimation* when the approaching cars are coming from the opposite direction.

d) Characteristics: Among different pedestrian characteristics, *culture* plays an important role. It defines the way people think and behave, and forms a common set of *social norms* they obey [69]. Variations in traffic *culture* exist not only between different countries but also within the same country, e.g. between towns and countrysides or cities [70].

A number of studies connect *culture* to the types of behavior that road users exhibit. Lindgren *et al.* [69] compare the behaviors of Swedish and Chinese drivers and show that they assign different levels of importance to various traffic problems such as speeding or jaywalking. Schmidt and Färber [29] point out the differences in *gap acceptance* of Indians (2-8s) versus Germans (2-7s). Clay [31] indicates the way people from different culture perceive and analyze a situation. She notes that Americans judge traffic behavior based on characteristics of the pedestrians whereas Indians rely more on contextual factors such as traffic condition, road structure, etc.

Some researchers go beyond *culture* and study the effect of *faith* or religious beliefs on pedestrian behavior. Rosenbloom *et al.* [71] gather that ultra-orthodox (in a religious sense) pedestrians in an ultra-orthodox setting are three times more likely to violate traffic laws than secular pedestrians.

Generally speaking, pedestrian level of *law compliance* defines how likely they would break the law (e.g. crossing at red light). In addition to demographics, *law compliance* can be influenced by physical factors, for instance, the *location* of a designated crosswalk influences the decision of pedestrians whether to jaywalk [72].

Another factor that characterizes a pedestrian is his/her *past experience*. For example, non-driver female pedestrians generally tend to be more cautious when making crossing decision [54].

*e) Abilities:* The ability to *estimate speed and distance*, can influence the way pedestrians perceive the environment and consequently the way they react to it. In general, pedestrians are better at judging *vehicle distance* than *vehicle speed* [73]. For instance, they can correctly estimate *vehicle speed* when the vehicle is moving below the speed of 45 km/h, whereas *vehicle distance* can be correctly estimated when the vehicle is moving up to a speed of 65 km/h.

2) Environmental Factors:

a) Physical context: The presence of street delineations, including traffic signals or zebra crossings, has a major effect on the way traffic participants behave [55], or on their degree of law compliance [74]. Some scholars distinguish between the way traffic signals and zebra crossings influence yielding behavior. For example, traffic signals (e.g. traffic light) prohibit vehicles to go further and force them to yield to crossing pedestrians. At non-signalized zebra crossings, however, drivers usually yield if there are pedestrians present at the curb who either clearly communicate their intention of crossing (often by eye contact) or start crossing (by stepping on the road) [42].

*Signals* can alter pedestrians level of cautiousness [39]. Tom and Granié [27] show that pedestrians look at vehicles 69.5% of the time at signalized and 86% of the time at unsignalized intersections. In addition, the authors point out that pedestrians' *trajectory* differs at unsignalized crossings, i.e. they tend to cross diagonally when no signal is present.

Some studies discuss the likelihood of pedestrians to use dedicated *zebra crossing*. In general, women and children use dedicated zebra crossings more often [13], [55]. *Traffic volume* and the presence of *law enforcement* personnel near crossing lines are also shown to induce pedestrians to use designated crossing lines. The effect of *law enforcement*, however, is much stronger on men than women [55].

In terms of crossing *speed*, pedestrians tend to walk faster at signalized crosswalks [74], [75]. The presence of signals also induces pedestrians to comply with the law, although this effect seems to be opposite for one-way streets [76].

*Road structure* (e.g. crossing type and road geometry) and *street width* impact the level of crossing risk (or affordance) [58]. For example, pedestrians pay more *attention* prior to crossing in wide streets [39] and accept a smaller gap in narrow streets [29], [39]. *Road structure* is also believed to alter the way drivers behave, which subsequently can influence pedestrians' expectations [70].

With respect to *law compliance*, contradictory findings have been reported. While some researchers claim larger *street width* can increase the chance of compliance [77], others report the opposite and show it can increase crossing violation [76].

*Weather* or *lighting* conditions affect pedestrian behavior in many ways [11]. For instance, in bad *weather* conditions pedestrians' *speed estimation* is poor, therefore they become conservative while crossing [73]. Pedestrians (especially the elderly and women) are found to be more cautious in warm weather than cold [11]. Moreover, lower illumination level (e.g. nighttime) reduces pedestrians' major visual functions (e.g. resolution acuity, contrast sensitivity and depth perception), causing them to make riskier decisions. Another direct effect of *weather* would be on *road conditions*, such as slippery roads due to rain, that can impact movements of both drivers and pedestrians [55], [78].

b) Dynamic factors: One of the key dynamic factors is gap acceptance or how much gap in traffic (typically in time) pedestrians consider safe to cross. Gap acceptance depends on two dynamic factors, vehicle speed and vehicle distance from the pedestrian. The combination of these two factors defines Time To Collision (or Contact) (TTC), or how far the approaching vehicle is from the point of impact [39], [79], [80]. The average pedestrian gap acceptance is between 3-7s, i.e. usually pedestrians do not cross when TTC is below 3s [35] and very likely cross when it is higher than 7s [29]. As mentioned earlier, gap acceptance may highly vary depending on social factors (e.g. demographics [41], [81], group size [35], culture [29]), level of law compliance [9], and the street width. For instance, women and the elderly generally accept longer gaps [12] and people in groups accept a shorter time gap [81].

The effects of *vehicle speed* and *vehicle distance* are also studied in isolation. It is shown that increase in *vehicle speed* deteriorates pedestrians' ability to estimate speed [31] and distance [73]. In addition, pedestrians are found to rely more on distance when crossing, i.e. within the same TTC, and they cross more often when the speed of the approaching vehicle is higher [29].

Some scholars look at the relationship between pedestrian *waiting time* prior to crossing and *gap acceptance*. Sun *et al.* [40] argue that the longer pedestrians wait, the more frustrated they become and, as a result, their *gap acceptance* lowers. The impact of *waiting time* on crossing behavior, however, is controversial. Wang *et al.* [41] dispute the role of *waiting time* and claim that in isolation *waiting time* does not explain the changes in *gap acceptance*. They add that to be considered effective, *waiting time* should be studied in conjunction with other factors such as pedestrians' personal characteristics.

Pedestrian *waiting time* can be influenced by a number of factors such as *age*, *gender*, *road structure*, *location* (e.g. how close to one's destination) and pedestrian *walking speed*. Females are generally have longer *waiting time* compared to men [35], [82]. Pedestrians who can walk faster (which is affected also by *age*) tend to spend less time waiting prior to crossing [82]. As for *road structure*, studies show that, when crossing a road with a refuge island, pedestrians cross faster from one side to the island than the island to the other side.

Although *traffic flow* is a byproduct of *vehicle speed and distance*, on its own it can also be a predictor of pedestrian crossing behavior [29]. By observing the overall pattern of traffic, pedestrians might form an expectation about what approaching vehicles might do next.

(often Communication nonverbal) is considered one of the main factors in resolving traffic as ambiguities [21], [31], [42]. In this context, any kind of signal between road users constitutes communication. In traffic scenes, communication is particularly precarious because, firstly, there exists no official set of signals and most of them are ambiguous, and secondly, the type of communication may change depending on the atmosphere of the traffic situation, e.g. city or country [26].

The lack of *communication* or miscommunication can greatly contribute to traffic conflicts. It is shown that more than a quarter of traffic conflicts is due to the absence of effective communication between road users. In particular, pedestrians heavily rely on communication when making crossing decisions and report feeling uncomfortable when the communication is non-existent and certain vehicle behaviors are not observed [83].

Traffic participants use different methods to *communicate* with each other. For example, pedestrians use eye contact (gazing/staring), a subtle movement in the direction of the road, handwave, smile or head wag. Drivers, on the other hand, flash lights, wave hands or make eye contact [42]. Some researchers also point out that the speed changes of the vehicle can be an indicator of the driver's intention [39]. For example, in a case study by Varhelyi [84] it is shown that drivers maintain their speed or accelerate to communicate their intention of not yielding to pedestrians. This means pedestrian reaction (or intention of crossing) may vary depending on the behavior of drivers. The stopping behavior of vehicles may also contain a communicational cue. Studies show when

drivers stop their cars far shorter than where they legally must stop, they are signaling their intention of giving the *right of way* to others [85].

Among different forms of nonverbal *communication*, eye contact is particularly important. Pedestrians often establish eye contact with drivers to make sure they are seen [3]. Drivers also often make eye contact and gaze at the face of other road users to assess their intentions [86]. It is found that the presence of eye contact between road users increases compliance with instructions and rules [87]. For instance, drivers who make eye contact with pedestrians will more likely yield right of way at crosswalks [87].

According to a study by Dey and Terken [85], the majority of communication in traffic is implicit (e.g. walking behavior) rather than explicit (e.g. hand gestures). They report that nearly 97% of pedestrians do not engage in any form of explicit communication with drivers. About 63% of pedestrians claim their *right of way* simply by stepping on the road.

Dey and Terken [85] argue that pedestrians treat vehicles as entities and do not care about the state of the driver when making crossing decision. Even though at the time of crossing pedestrians look towards the approaching vehicles, they do not engage in eye contact and rather observe the state of the vehicle. These findings, however, are questionable. Overall, there is much stronger support for the role of eye contact in crossing actions (refer to *attention*), with the authors themselves admitting that during their study they had no way of accurately tracking pedestrians' (or drivers') gaze.

When speaking of *communication*, two additional factors should be considered, namely *culture* and *social norms* which determine the type and the meaning of communication signals used by road users [4]. For example, Gupta *et al.* [88] show how in Germany raising one hand by a police officer means the attention command, whereas in India the same command is communicated by raising both hands.

c) Traffic characteristics: Traffic volume or density affects pedestrian [51] and driver behavior [29] significantly. Essentially, the higher the density of traffic, the lower the chance of pedestrians to cross [9]. This is particularly true when it comes to *law compliance*, i.e. pedestrians are less likely to cross against the *signal* (e.g. red light) if the traffic volume is high. The effect of *traffic volume*, however, is stronger on male pedestrians than women [52].

The effects of vehicle characteristics such as *vehicle size* and *vehicle color* on pedestrian behavior have been investigated. Although *vehicle color* has not shown to have a measurable effect, *vehicle size* can influence crossing behavior in two ways. First, pedestrians tend to be more cautious when facing a larger vehicle [80]. Second, the size of the vehicle impacts pedestrian *speed and distance estimation* abilities. In an experiment involving 48 men and women, Caird and Hancock [89] reveal that as the size of the vehicle increases, there is a higher chance that people will underestimate its arrival time.

When making a crossing decision, the *vehicle type* matters and can influence different *genders* differently. For example, compared to women, men are generally better in judging the type of vehicles and are more accurate at estimating the arrival time of vans and motorcycles [89]. In addition, pedestrians exhibit different *waiting time* when facing different types of vehicles, e.g. they tend to cross faster in front of passenger vehicles [82].

A summary of the factors from the classical literature is illustrated in Fig. 6. Here we can see that more studies have been conducted on factors such as *gender*, *group size*, *age* and *gap acceptance*, compared to *culture*, *vehicle size*, *right of way*, and *faith*. Due to the emergence of intelligent transportation systems and the availability of technology for collecting data, studies on factors such as *communication*, *attention*, *pedestrian trajectory* and *culture* have gained popularity in the past few years. However, a number of factors such as *lighting*, *road conditions*, *vehicle type*, *past experience*, *social status*, and *pedestrian flow* are left unaddressed in recent works.

It should be noted that understanding the factors that influence pedestrian behavior has two important applications: First, factors such as *lighting* conditions, *road structure*, *signals*, etc. can potentially lead to the design of better roads and intersections, leading to safer crossing conditions for both drivers and pedestrians. Second, understanding these factors can shape drivers' expectations and their abilities to predict pedestrian behavior under various conditions. Consequently, the same understanding of pedestrian behavior can directly be used in the design of autonomous driving systems.

## B. Studies in the Context of Autonomous Driving

Similar to classical studies, we divide behavioral studies involving autonomous vehicles into two groups of pedestrian and environmental factors. A summary of these factors and their connections can be found in Fig. 7.

Studies concerning the social aspects of autonomous driving generally focus on two major factors, namely communication and attention. Regarding the necessity of communication, the autonomous driving community is divided. Millard-Ball [90] argues that the interaction between pedestrians and autonomous vehicles resembles, what he refers to as the game of "crosswalk chicken". In a normal situation involving a human driver, if a pedestrian chooses to cross, they accept a large risk because, the norms permits not yielding to pedestrians, the driver might be distracted or assume the pedestrian would not intend to cross. According to Millard, in the case of autonomous driving the perceived risk of crossing is almost nonexistent because the pedestrian knows that the autonomous vehicle will stop, and as a result there is no need for any form of *communication* to reach an agreement with the vehicle. Using field studies, Rothenbücher et al. [91] support the same argument and show that without communication and attention (the need for establishing eye contact), when facing an autonomous vehicle, pedestrians eventually adjust their behavior and cross the street. The result of this study, however, is questionable because the trials took place on a university campus where the speed limit was very low and the vehicle posed minimal threat to pedestrians. The subjects who were observed or participated in the interviews may also have heard about the experiment, or in general, had higher acceptance compared to general population for autonomous driving technologies.

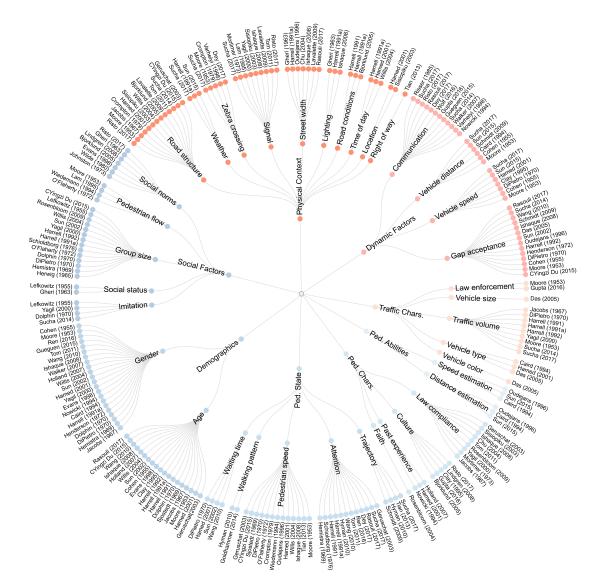


Fig. 6. A circular dendrogram of the factors influencing pedestrian behavior and the classical studies that identified them. Leaf nodes represent the individual studies (identified by the first author and year of publication) and internal nodes represent minor and major factors.

Overall, arguments in favor of *communication* necessity in autonomous driving are stronger. A number of studies relate to existing literature and *past experience* to support the role of *communication* [92]–[96]. Müller *et al.* [92] argues that identifying autonomous vehicles in traffic is not always intuitive. Road users might recognize an autonomous vehicle as a traditional vehicle and expect certain behaviors from it. As for the need for *communication*, the author describes a busy pedestrian crossing where a driver might communicate his intention by moving forward slowly into the crowd. The author then raises concern regarding how an autonomous vehicle would behave in such a situation.

The *communication* necessity can also be seen from a different perspective. Prakken [94] argues that understanding communication cues in obeying traffic laws is important, but the current technology does not distinguish between the type of pedestrians which can be problematic when a *law enforcement* officer is present in the scene for directing the traffic. According to Prakken autonomous vehicles should be able to

interpret and distinguish communication messages produced by *law enforcement* personnel and regular pedestrians.

A number of empirical studies support the role of *communication* and *attention* in autonomous driving. A survey conducted by the League of American Bicyclists [97] shows that besides issues related to technological advancements, inability to communicate and establishing eye contact are among major reasons that increase pedestrians and bicyclists *perceived risk* when interacting with autonomous vehicles.

Lagstrom and Lundgren [18], and, in a later study, Yang [98] evaluate the role of driver behavior when the vehicle is running autonomously. The authors used several scenarios of driver behavior when crossing an intersection including the driver making eye contact, staring straight at the front road, talking on the phone, reading a newspaper and sleeping (see Fig. 8). In these experiments, the vehicles were operated by drivers (who were hidden from the view of pedestrians) using a right-hand steering wheel. Observing pedestrians' reactions, Lagstrom and Lundgren show that when the vehicle was

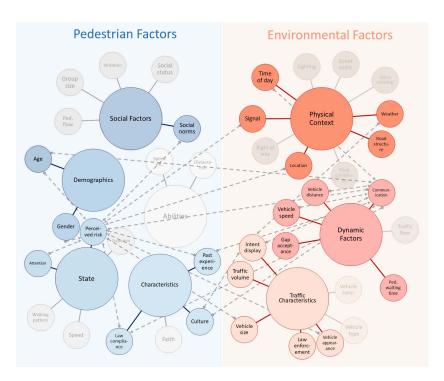


Fig. 7. Factors involved in pedestrian decision-making process when facing autonomous vehicles. The diagram is based on the meta-analysis of the past literature. The large circles refer to the major factors and small circles connected with solid lines are sub-factors. The dashed lines show the interconnection between different factors and arrows show the direction of influence. The grey faded diagram at the background shows the factors from classical studies.



Fig. 8. Driver's conditions used in the experiments conducted in [18].

stopping and the driver paid *attention* (made eye contact) to pedestrians, all pedestrians crossed the street. However, when the driver was busy on the phone, 20% of pedestrians did not cross and when the driver was reading a newspaper or not present in the vehicle, 60% of the pedestrians did not cross. In both studies surveys were conducted to measure the pedestrians' level of *perceived risk* in each situation. The results show that when a form of *attention* (eye contact) was present, the pedestrians felt most comfortable. Yang [98] also adds that *vehicle appearance* impacts the level of pedestrians' comfort. Her findings indicate that when the pedestrians could not see the driver (due to dark windows), they felt most uncomfortable.

Matthews *et al.* [99] measure the importance of using an *intent display* in *communication* with pedestrians. The authors used a remotely controlled golf cart with and without an intent display mechanism. They observed that when the vehicle equipped with a display was encountering pedestrians, there was 38% improvement in resolving deadlocks. The authors show that the improvement can increase based on the pedestrians' *past experience*. The group of participants who were familiarized with the communication technology prior to the experiment exhibited more trust in the vehicle.

Although *intent* displays have been shown to improve the overall experience of pedestrians during interaction [99], [100], they don't always seem to be very effective. In her studies, Yang [98] used a display to show "Safe to Cross" message to pedestrians. When interviewed by the experimenter, the participants responded that the display did not have a significant effect on their crossing decision. In another study, Clamann et al. [101] found that pedestrians still focus on legacy factors such as vehicle speed and distance when making crossing decision. The use of the display only influenced 12% of the participants' decisions and overall increased the time of decision-making. In this context, however, the authors show that informative displays (e.g. with information about vehicle's speed) compared to advisory displays (e.g. cross or not to cross signal) are more effective. The authors add that the traditional social and environmental factors such as age, gender road structure, waiting time and traffic volume are still very important in the context of autonomous driving. In a study by Pillai [102], the author similarly concludes that pedestrians mainly rely on implicit behavior of the vehicle to make crossing decision, however, under certain circumstances, e.g. under weather conditions with poor visibility, additional intent display mechanisms such as audio signals can be very effective. The author adds that *culture* plays an important role in the design of communication interfaces.

Other forms of *intent display* methods have also been examined. Chang *et al.* [103] propose the use of moving eyes installed at the front of the vehicles. Using experimental data

collected from 15 participants, the authors show that more than 66% of participants made street crossing decision faster in the presence of eyes, and if the eyes were looking at the participants, this number rose to more than 86%. The empirical evaluation of this study, however, is limited to virtual reality environment without any direct risk of accident.

Mahadevan et al. [104] investigate various modalities of communication such as audio, visual, motion, etc. The authors note that in the absence of an explicit intent display mechanism, pedestrians rely on vehicle speed and distance to make crossing decision. As for different means of *communication*, pedestrians generally prefer LED sequence signals to LCD displays and other modalities of communication such as auditory and physical cues. The authors show that the use of human-like features for communication such as animated faces on displays was not well-received by the participants. Overall, the authors recommend that a combination of modalities including visual, physical and auditory should be considered. They point out that there is no limit on where the informative cues are located and can be either on the vehicle or in the environment. It should be noted that although this study is very thorough in terms of evaluating different design approaches, its scope is very limited. Only 10 subjects participated in the final phase of the study (Wizard of Oz phase) and the participants were all North American. Furthermore, the authors admit that *culture* can play a very important role in the modality and type of communication preference.

Implicit forms of communication such as vehicle's motion pattern (speed and distance) have also been investigated. Zimmermann and Wettach [100] show that abrupt acceleration behavior and short stopping distance by autonomous vehicles can be perceived as erratic behavior by pedestrians and negatively influence their crossing decision. The authors suggest that to be effective, a well-balanced acceleration and deceleration with sufficient distance to other road users should be used by autonomous vehicles. In another study Beggiato et al. [105] examine the effect of vehicle's braking action whereby the vehicle can communicate its intention. The authors argue that the interpretation of the signal may vary with respect to other factors such as *time of day*, *vehicle* speed, and age. For instance, older pedestrians generally make more conservative crossing decisions when the *vehicle speed* is lower.

Moving away from *communication*, Deb *et al.* [24] and Hulse *et al.* [106] argue that the *perceived risk* of autonomous vehicles may vary depending on pedestrians' *age*, *gender*, *past experience*, level of *law compliance*, *location*, and *social norms*. For example, younger male pedestrians, people with higher acceptance for innovation and people living in urban environments are more receptive of autonomous driving technology. People with traffic violation history also tend to be more comfortable when crossing in front of autonomous vehicles.

Dey *et al.* [30] evaluate the impact of *vehicle type* on the *perceived risk* of autonomous vehicles. The authors use two different types of vehicles, a BMW with an aggressive look and a Renault with a friendlier look (see Fig. 9). They report that the *vehicle speed and distance* compared to *vehicle* 



Fig. 9. The vehicles used in [30], an aggressive looking BMW (*left*) and a friendly looking Renault (*right*).

*size* and *appearance* play a more dominant role in crossing decision. Apart from dynamic factors, roughly 30% of the participants claimed that they merely relied on the behavior of the car when making crossing decision, whereas the rest mentioned that *vehicle size* was important to them rationalizing that the smaller the vehicle, the higher their chance of moving out of its way. The majority of the participants agreed that the friendliness of the vehicle design did not factor in their decision-making process.

Evaluating the impact of autonomous vehicle behavior on pedestrian crossing, Jayaraman *et al.* [107], argue that the presence of traffic *signals* at crosswalks has little impact on pedestrian crossing decision and is highly determined by autonomous vehicle's driving behavior. The implication of these findings, however, is limited because the evaluation was performed only in a virtual reality environment.

Fig. 10 summarizes all of our findings on pedestrian behavior studies involving autonomous vehicles. At first glance, we can see that, compared to classical studies, pedestrian behavior in the context of autonomous driving is fairly understudied. The majority of research currently focuses on the role of communication, intent display, perceived risk and attention, while factors such as signal, location, road structure, gap acceptance, and social norms are rarely addressed. More importantly, some of the factors widely studied in classical works, namely group size, pedestrian speed, and street width, have not been evaluated in the context of autonomous driving. As was mentioned earlier, these factors significantly impact the way pedestrians make crossing decision. This means, lack of considerations for such factors in the design of autonomous systems can lead to misjudgment of pedestrian behavior, and consequently result in accidents or overly cautious beahvior that may interrupt the flow of traffic.

# IV. INTERACTION BETWEEN PEDESTRIANS AND AUTONOMOUS VEHICLES: PRACTICAL APPROACHES

# A. Communicating With Pedestrians

Communication with pedestrians can be implicit which is realized by the state of the vehicle, such as deceleration, acceleration or distance to crosswalk which can often show the intention of the autonomous vehicle [83], [100]. Explicit form of communication can be achieved via different modalities (e.g. as visual, audio, or radio signals) which may convey information regarding the status of the vehicle, its belief regarding its surrounding, its intention, or advisory information for other road users.

Some vehicles communicate their mode of operation, manual or autonomous, so that other road users can adjust their

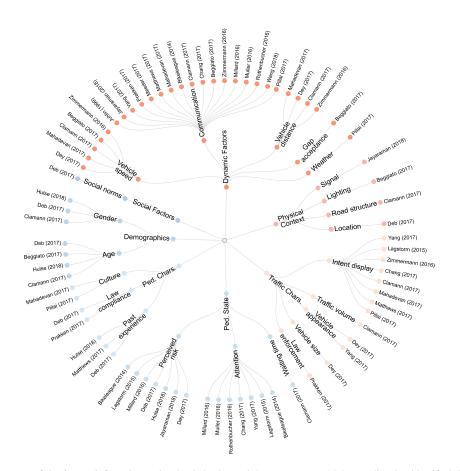


Fig. 10. A circular dendrogram of the factors influencing pedestrian behavior and the autonomous driving studies that identified them. Leaf nodes represent the individual studies (identified by the first author and year of publication) and internal nodes represent minor and major factors.

behavior accordingly. For instance, in [18] the lighting pattern of an array of LEDs indicates whether the car is in autonomous mode. Mercedes-Benz concept vehicle achieves the same task using LED fields which turn blue when the vehicle is in autonomous mode and white otherwise [19].

As discussed in Section III-A.2 pedestrians often make eye contact with drivers to ensure they are seen and in response the drivers make eye contact or transmit a signal, e.g. by slowing down, to acknowledge their presence. To promote such a sense of acknowledgement, some researches use human-like features such as moving eyes on autonomous vehicles [103], [108] that detect and follow the gaze of pedestrians, hence simulate the feeling of making eye contact (see Fig. 11a). Some researchers also go as far as to suggest using a humanoid robot in the driver seat to perform human-like gestures or body movements to communicate with pedestrians [109]. Other approaches are also proposed. For instance, in AutonoMI [110], when the vehicle encounters a pedestrian, the part of the LED array closest to the pedestrian lights up, acknowledging that the pedestrian is recognized. When the pedestrian begins crossing, the bright part moves across the array, following the pedestrian to assure them that they are still being seen (see Fig. 11b).

Autonomous vehicles can share the information they acquire, e.g. what they see in the environment, with other road users, which in turn helps them act accordingly. In [19], for example, the vehicle uses an LED array at its rear-end to

display whether a pedestrian is crossing in front of the car (Fig. 11c).

Explicit signals can also serve two important purposes: inform the other road users regarding what the vehicle is about to do or advise a certain course of actions to them by providing guiding signals. For example, the vehicle might use various pictograms that convey the intention of the vehicle [111] or explicitly display its velocity at a given time [101]. Lagstrom and Lundgren [18] use different patterns of lighting an array of LEDs to indicate whether the car is yielding or is about to move (Fig. 11d). Some vehicles show their intention by projecting patterns on the road surface [112], [113]. Mitsubishi, for instance, uses a road-illuminating directional indicator which projects large, easy-to-understand animated illuminations on road surfaces indicating the intention of the vehicle such as forward or reverse driving [113] (see Fig. 11e). In addition to using displays, some scholars propose that pedestrians use wearable sensors which can be used to transmit various warning signals regarding the intention of the vehicle to pedestrians [114].

Advisory communication tools use similar means to guide other road users such as a sign indicating whether it is safe to cross [101] (Fig. 11f), explicitly display written messages suggesting next course of actions (Fig. 1), or project zebra crossing lines on the ground indicating where and when to cross the street [19].




Fig. 11. Different concepts of communication for autonomous vehicles. (a) AEVITA moving eye concept [108] (source [47]), (b) AutonoMI pedestrian detection and tracking indicator [110], (c) Mercedes-Benz rear-end LEDs showing that a pedestrian is crossing in front of the car, [19], (d) an array of LEDs indicating yield [18], (e) Mitsubishi forward indicator [113], and (f) an advisory display for crossing [101].

Not all approaches rely on one modality of communication. For example, a combination of color LEDs and audio signals are used in [99] and [115] to cast warning signals. Siripanich [116] combines LED lights with advisory signs to simultaneously inform and advise pedestrians. Additionally, Mahadevan *et al.* [104] recommend the use of a physical signal such as a moving robotic hand attached to the vehicle.

It often can be beneficial for other road users to know how the autonomous vehicle understands its surroundings. Although, all the methods mentioned earlier can be potentially used for such a purpose, information sharing techniques such as Vehicle to Vehicle (V2V) [117], [118] or Vehicles to Pedestrians (V2P) [17], [119] are deemed most effective for exchanging data between different entities allowing them to share information regarding their state or belief. These technologies, however, raise a number of concerns one of which is the privacy issues associated with sharing road users' personal information [120]. Moreover, studies show that a large number of pedestrians are reluctant to use V2P technologies claiming that they shift the responsibility of potential accidents to pedestrians and away from autonomous vehicles [97].

Communication between autonomous vehicles and pedestrians (or other road users) can also be handled using roadways. Similar to V2V approaches, communication can be established between vehicles and infrastructure (V2I) [16]. In the recent developments of smart roads, various forms of sensors are used to sense events such as vehicle or pedestrian crossing, changes in weather conditions or different forms of hazards that can potentially result in accidents. Through the use of visual effects, the roads then inform the road users about the potential threats [121].

Today, a few instances of smart roads have been implemented. Last year Umbrellium unveiled a new interactive



Fig. 12. Examples of smart road concept. *left*, Umbrellium smart crossing [122], and *right*, highway glowing lines by Studio Rosegaarde [123].

crossing in London equipped with LEDs which flash various warning signals to distracted road users or display zebra crossing lines for pedestrians [122]. Studio Rosegaarde [123] implemented various types of smart roads in Netherlands such as the Van Gogh path which highlights traversable paths for pedestrians or glowing lines which highlights the boundaries of highways at night (see Fig. 12).

# B. Understanding Pedestrians' Intentions

In intelligent driving systems, intention estimation techniques have been widely used for predicting the behavior of the drivers [15], [124], other drivers [125], [126], pedestrians [127], [128] or combinations of any of these three [129], [130] (for a more detailed list of these techniques see [131]). In this section, however, we only discuss the pedestrian intention estimation methods in the context of intelligent transportation systems mentioning a few techniques used in mobile robotics.

One's intention can be estimated by looking at their past and current behavior including their dynamics, current activity and context. There are a number of works that purely rely on data meaning that they attempt to model pedestrian walking direction with the assumption that all relevant information is known to the system. These models either base their estimation on dynamic information such as the position and velocity of pedestrians [20], or in addition, take into account the contextual information of the scene such as pedestrian signal state, whether the pedestrian is walking alone or in a group, and their distance to the curb [132]. In a work by Brouwer et al. [133], the authors investigate the role of different types of information including dynamics of pedestrians, their 3D pose in the scene, their awareness in terms of head orientation towards the vehicle, and obstacles in collision estimation. The authors show that, in isolation, physical elements and awareness are the best predictors of collisions, and combining all four factors together, the best prediction results can be achieved.

Vision-based intention estimation algorithms often treat the problem as tracking a dynamic object by taking into account the changes in the position, velocity and orientation of pedestrians [56], [134] or by considering the changes in their 3D pose [135]. For instance, in [136], the authors make a binary 'stop/go' decision given the current position of pedestrians. Kooij *et al.* [127] use the current position of the pedestrian and, based on their motion history, infers in




Fig. 13. Examples of pedestrian intention estimation using contextual cues and motion [140] (*left*) and pose [128] (*right*).

which direction the pedestrian might move next. In addition to pedestrian position, Völz *et al.* [137] use information regarding the pedestrian's distance to the curb and the car as well as the pedestrian's velocity at the time to decide whether the pedestrian is going to cross the street.

In robotics, intention prediction algorithms are used as a means of improving trajectory selection and navigation. Besides dynamic information, these techniques assume a potential goal for pedestrians based on which their trajectories are predicted [138], [139].

Merely relying on pedestrian trajectory and dynamic factors in estimating one's intention is subject to error. For example, pedestrians may start walking suddenly, change their direction abruptly or stop. Moreover, observed pedestrians may be stationary or even walk alongside the street while checking on traffic to cross. In such scenarios, a trajectory-based algorithm may flag the pedestrians as no collision threat even though they might be crossing shortly [29].

In some recent works, social context is exploited to estimate intention and deal with shortcomings of trajectory-based approaches. For instance, pedestrian awareness is measured by pedestrians' head orientation relative to the vehicle [140]–[142]. Kooij *et al.* [140] take into account factors such as pedestrian trajectory, distance to the curb and awareness (see Fig. 13). Here, the authors argue that a pedestrian looking towards the car is a sign that they noticed the car and are less likely to cross the street.

For intention estimation, social forces, which refer to people's tendency to maintain a certain distance from one another, are also considered. In their simplest form, social forces can be treated as a dynamic navigation problem in which pedestrians choose the path that minimizes the likelihood of colliding with others [143]. In addition, social forces reflect the relationship between pedestrians, which in turn can be used to predict their future behavior. For instance, Madrigal *et al.* [144] define two types of social forces: repulsion and attraction. In this interpretation, for example, if two pedestrians are walking close to one another for a period of time, it is more likely that they are interacting, therefore the tracker estimates their future states close together.

Apart from the explicit tracking of pedestrian behavior, a number of works try to solve the intention estimation problem using various classification approaches. Köhler *et al.* [128] classify pedestrian posture as 'about to cross' or 'not crossing' (Fig. 13). The postures are extracted in the form of silhouette body models from motion images generated by background subtraction. In the extensions of this work [145], [146], the authors use an object detection algorithm to first localize the pedestrian, and then, using stereo information, to extract the body silhouette from the scene. To account for the previous action, they perform the same process for N consecutive frames and superimpose all silhouettes into a single image. The final image is used to classify whether the pedestrian is going to cross.

Rangesh and Trivedi [147] estimate the pose of pedestrians in the scene, and identify whether they are holding cell phones. The combination of the pedestrians' pose and the presence of a cellphone is used to estimate the level of pedestrians engagement in their devices. Fang and Löpez [148] use similar pose information to identfy at what point a pedestrian starts to cross. Rasouli *et al.* [14] use various contextual information such as characteristics of the road, the presence of traffic signals and zebra crossing lines in conjunction with pedestrians' state to estimate whether they are going to cross. They show that using contextual information, can improve the prediction of pedestrian crossing decision significantly.

Schneemann and Heinemann [149] consider the structure of the street as a factor influencing crossing behavior. They identify different street-zones in the scene including ego-zone (the vehicle's lane), non-ego lanes (other street lanes), sidewalks, and mixed-zones (places where cars may park), and detect which parts of the crosswalk and waiting areas, e.g. bus stops, are occupied. This information is fed to a classification algorithm to decide how likely the pedestrian is to cross. Despite its sophistication for exploiting various contextual elements, this algorithm does not perform any perceptual tasks to identify the aforementioned elements and simply assumes they are all known in advance.

In the context of robotic navigation, Park *et al.* [150] classify observed pedestrian trajectories to measure the imminence of collisions. The authors use a pre-recorded video of the pedestrians who were instructed to engage in various activities with the robot (e.g. approaching the robot for interaction or simply blocking its way), to learn what trajectories will or will not block the path of the robot.

Overall, there is no particular trend in the type of information (e.g. pedestrian dynamics or contextual information) utilized for estimating pedestrian crossing decision. One possible reason could be the availability and type of data used for training intention estimation algorithms.

1) Algorithms' Performance: Comparing the performance of intention estimation algorithms is difficult because they either approach the problem differently, e.g. classification of behavior vs tracking, or even within the same category, they often use different datasets or metrics to measure performance. For example, tracking algorithms report on bounding box misses (e.g. 24% [143]), accident rate (6% [138]) or trajectory error often according to the time to event (TTE) (e.g. 0.39m 1s ahead [140], 0.18m for TTE between -10 to 20 frames [20]). Classification approaches on the other hand report the probability of an event occurring. For instance, accuracy of 80% for TTE between 3 to 6 frames [128], 60% at 16 frames before TTE [146], 90% for 4s to TTE or average precision of 80% [142], 62% [14] for the probability of crossing, and 95% for detecting pedestrian distraction [147]. Some robotic applications report performance in terms of risk and arrival time, e.g. 0.43% near misses within 38 minutes and 57 seconds travel time to the destination [139]. Very few works report on the actual processing time of the algorithm on a given hardware, e.g. 2.5 fps in [143], some claim real-time performance [145]–[147], [151] whereas some indicate that the current implementation is not real-time [132], [142].

2) Datasets: To date, there are very few publicly available datasets that are tailored to pedestrian intention estimation applications. Pedestrian detection datasets such as Caltech [152] or KITTI [153] are often used for predicting crossing behavior. These datasets contain a large number of pedestrian samples with bounding box annotations and temporal correspondences allowing one to detect and track pedestrians in multiple frames. Some datasets also have added contextual information particularly for pedestrian crossing behavior understanding. For instance, Daimler-Path [154] and Daimler-Intent [140] contain pedestrian head orientation information. A more recent dataset, JAAD [39], in addition to a large number of pedestrian samples (over 2700) with bounding boxes, is annotated with detailed contextual information, e.g. weather condition, street structure, and delineation, as well as pedestrian characteristics and behavioral information, e.g. demographics, group size, pedestrian state and communication cues.

# V. WHAT'S NEXT

Given the strong evidence from classical studies and early findings of studies involving autonomous vehicles, there is little doubt regarding the necessity of interaction between pedestrians (or other road users) and autonomous vehicles. Now the question is what an intelligent system capable of interaction with pedestrians should look like? What are the main components in such a system? To what extent the current technology satisfies the requirements for developing an interactive system?

What makes defining a unified framework for an interactive autonomous vehicle difficult is the subjective nature of the problem [155]. This means, factors such as culture, social norms or even the context of driving (e.g. urban vs countryside roads) impact the way an autonomous vehicle should interpret other's behavior or transmit its intentions. Here, we aim to define some core elements that, regardless of the context of operation, an interactive autonomous vehicle has to posses. We will discuss how our current understanding of the problem and the state-of-the-art technology satisfy these requirements and identify some of the open problems that need to be studied.

# A. How and What to Communicate With Pedestrians

As we saw in Section IV-A, designing communication interfaces for autonomous vehicles is still an open research problem and the majority of proposed solutions are either in the concept stage or are evaluated in a very limited context. However, some recent studies, such as [155] define some key components that should be present in interaction. 1) What Type of Information to Communicate: We discussed that an autonomous vehicle can transmit different types of messages, ranging from its current state to instructive messages and its belief about its surroundings. According to Habibovic [155]:

*1-Pedestrians should be able to easily tell what mode (manual or automated) the vehicle is driving in.* This is particularly important because pedestrians' expectations would be different depending on who is controlling the vehicle. A number of concepts already consider such a feature by using, for instance, colorful [19] or flashing LED arrays [18]. This should be noted that some findings [102] report the opposite and argue that not only such information is not necessary, it is also better not to be made available to the pedestrians. However, overall there is more support for providing vehicle state information.

2-A vehicle's message should show its intent. Due to the lack of driver-centric communicative cues, the message should explicitly show what the vehicle is going to do next. Various methods are proposed including the use of LED lighting patterns [18], projecting illuminating patterns [113], etc.

3-Communication should provide a replacement mechanism for eye contact. In the previous sections we discussed the importance of eye contact and how pedestrians seek eye contact as a form of acknowledgement and communicating their intent. Some practical approaches, for instance, propose the use of moving eyes installed on vehicles [103] or indicators (e.g. in the form of an LED light) to ensure pedestrians that their presence is acknowledged [110]. However, the feasibility of these approaches is questionable given that they have not been evaluated in practical scenarios. For instance, how would they operate in the presence of multiple pedestrians?

2) How to Communicate the Message: According to [155]:

*1-Information should be informative rather than advisory.* Telling pedestrians what to do next can often pose a risk because the autonomous vehicle cannot guarantee that other road users, e.g. vehicles moving in the other lanes, would comply. Some proposed technologies such as the one by Mercedes [19] try to remedy this problem by combining advisory messages (crossing lines on the road) and informative messages for other road users (a rear-end screen showing the events occurring in front of the vehicle). However, this still does not guarantee that all road users would comply, e.g. the message can be occluded by one car and missed by others.

2-Communication should provide a stress free experience for pedestrians. This is a fairly unexplored area and might relate to the design of the interfaces, the type of message, timing of the message, e.g. when to communicate, etc.

We also want to add that 3-the message should be easy to understand. Given the critical nature of the traffic interaction task and the fact that pedestrians have a limited amount of time to make decision, the message transmitted by an autonomous vehicle should be intuitive and concise. The approaches that use short written messages or standard traffic signs seem most effective, however, they have their own downside. For example, written messages might not be understandable by foreigners, or in the case of a multi-lingual community, what should be the communicating language? Traffic signs, that seem intuitive to average adults, might not be comprehensible for those that do not have driver's training or children. Others forms of communication, such as LED lighting patterns are even harder to comprehend and depend on the knowledge of pedestrians regarding the technology.

3) What Modality to Use to Communicate: Unfortunately, the majority of research in this field fails to address the type of modality to use for communication. For example, some studies focus on whether any form of communication is important [92] or compare different strategies within the same modality (e.g. informative vs advisory LCDs [101] or how to light up LEDs [18]). There are very few studies addressing communication mechanisms across different modalities, and those that do limit empirical evaluation to a sample size of no more than 10 [104] or 15 participants [102]. This points to the need for studies in a larger scale using human participants with diverse backgrounds.

Based on our observations and recommendations from previous studies, we believe the following factors should be taken into consideration:

*1-Implicit communication is most effective.* Some of the previous studies show that pedestrians predominantly rely on legacy factors such as changes in the motion of the vehicle [101], [102] when making crossing decision. Other forms of communication such as displays or audio should be used as a complementary means to clarify the intention of the vehicle.

2-There is no single best modality. The acceptability of a communication modality is not universal and depends on factors such as culture. Unfortunately, studies in this field are almost non-existent.

3-Modality of communication should be standardized. The car manufacturing companies need to move towards defining a unified standard for autonomous vehicles to communicate messages. The proposed methods seem more of a novelty similar to other design features that companies use to attract customers. Given the critical nature of the interaction problem, however, such an approach is not feasible. A pedestrian might face many different brands of vehicles at a time and deciphering messages transmitted in a variety of forms can be quite challenging. We believe that modality of communication should also become a standard just like the way traffic regulations are defined.

#### B. How to Interpret Pedestrians' Intentions

As we saw in Section III-A pedestrian behavior in the context of traffic interactions is a very well-studied field. In recent years, studies of similar nature in the context of autonomous vehicles have gained momentum, however, the number of these studies is still relatively small, compared to classical studies (see Fig. 10). Perhaps, one contributing factor is the lack of means, such as pedestrian questionnaires or validated simulators [156], that can aid the study of pedestrian behavior in the context of autonomous driving systems. Although classical studies have a number of implications for autonomous driving systems, it is reasonable to expect that pedestrians might behave differently when facing autonomous vehicles. This means that more studies of similar nature to classical studies have to be conducted involving autonomous vehicles. To achieve this, the following elements should be considered in the study of pedestrian behavior and the development of pedestrian intention estimation algorithms.

1) Holistic vs Focused Studies: Pedestrian behavior studies often are conducted on a small subset of factors in traffic. As our meta-analysis of the literature shows in Fig. 5, there are strong interrelationships between factors that influence pedestrian behavior. This means that studying only a small subset of these factors may not capture the true underlying reasons behind pedestrian crossing decision. Therefore to avoid fallacies when reasoning about pedestrian behavior, studies have to be multi-modal and account for chain effects that factors might have on each other.

2) Social Norms Should Be the Focal Point: We found a general consensus in the literature regarding the impacts of some of the factors that influence pedestrian behavior, e.g. how group size influences gap acceptance or how individuals behave based on their demographics. However, we noticed that the results presented by some of the studies are contradictory especially the ones on topics such as communication, the influence of imitation, the role of attention, waiting time influence on gap acceptance, etc. Although some of these contradictions can be explained by the differences in the methods of studies, we believe that the main reason is the variations in social norms and culture. These studies often are conducted in different geographical locations where culture and social norms can be quite different. This means these studies should be reproduced in different regions to account for cultural differences.

3) Large Scale Studies Are Needed: Unfortunately, the scope of the majority of behavioral studies involving autonomous vehicles is relatively limited, both in terms of sample size (often less than 100) and demographics of participants (e.g. university students). As a result, some of these studies have reported very contradictory findings, for instance, regarding the need for communication or pedestrians' need to engage in eye contact. To be useful for the design of interactive autonomous vehicles, these works have to be conducted on a much larger scale and demographically diverse population, and of course, they should follow the same considerations as classical behavior studies.

4) *Time Changes Everything:* Changes in socioeconomic and technological factors also influence traffic behavior. For example, compared to the 1950s or 1960s when early behavioral studies had been conducted, today vehicles are much safer, roads are built and maintained better, the number of vehicles and pedestrians have increased significantly, and traffic laws have been changed, all of which affect traffic dynamics. To account for modern time pedestrian behavior, some of these studies have to be repeated. The same is also true for studies involving autonomous vehicles. Today, the deployment of autonomous vehicles is very limited and the majority of pedestrians have not been exposed to them. As time goes by and more autonomous vehicles become available on roads, pedestrians' attitude towards them certainly would change.

5) Just Motion Is Not Enough: As we showed in Section IV-B, the majority of intention estimation algorithms

rely on scene dynamics for prediction and are very limited in terms of using various contextual information and often do not involve necessary visual perception algorithms to analyze the scenes. To be effective, these algorithms should be able to, first, identify the relevant elements in the scene, second, reason about the interconnections between these elements, and third, infer the upcoming actions of the road users.

6) The Algorithms Should Be Universal: Intention estimation algorithms are often evaluated in very limited traffic scenarios, e.g. one-lane non-signalized streets [140], university campus environments [138], etc. Ideally, these algorithms should be universal in a sense that they can be used in various traffic scenarios with different street structures, traffic signals, crosswalk configurations, etc.

7) Need for Large-Scale Datasets: There is a high variability in the methods, metrics and datasets used for intention estimation algorithms, making the comparison of the algorithms difficult. One major reason for this problem is the lack of publicly available large-scale pedestrian intention estimation datasets. Only in recent years we witnessed the introduction of such datasets, e.g. [39], and we believe that there is a need for more in the future.

#### REFERENCES

- T. Winkle, "Safety benefits of automated vehicles: Extended findings from accident research for development, validation and testing," in *Autonomous Driving*. Berlin, Germany: Springer, 2016, pp. 335–364.
- [2] T. Litman, "Autonomous vehicle implementation predictions," Victoria Transp. Policy Inst., Victoria, BC, Canada, Tech. Rep. 15-3326, 2015, vol. 28.
- [3] A. Rasouli, I. Kotseruba, and J. K. Tsotsos, "Understanding pedestrian behavior in complex traffic scenes," *IEEE Trans. Intell. Vehicles*, vol. 3, no. 1, pp. 61–70, Mar. 2018.
- [4] I. Wolf, "The interaction between humans and autonomous agents," in Autonomous Driving. Berlin, Germany: Springer, 2016, pp. 103–124.
- [5] S. E. Anthony. (May 30, 2017). The Trollable Self-Driving Car. [Online]. Available: http://www.slate.com/articles/technology/future\_ tense/2016/03/google\_self\_driving\_cars\_lack\_a\_human\_s\_intuition\_ for\_what\_other\_drivers.html
- [6] M. Richtel. (May 30, 2017). Google's Driverless Cars Run into Problem: Cars With Drivers. [Online]. Available: https://www.nytimes.com/ 2015/09/02/technology/personaltech/google-says-its-not-the-driverlesscars-fault-its-other-drivers.html?\_r=2
- [7] M. McFarland. (May 30, 2017). Robots Hit the Streets—And the Streets Hit Back. [Online]. Available: http://money.cnn.com/2017/ 04/28/technology/robot-bullying/
- [8] Daimler. (2014). Autonomous Concept Car Smart Vision EQ Fortwo: Welcome to the Future of Car Sharing. Accessed: Jun. 3, 2017. [Online]. Available: http://media.daimler.com/marsMediaSite/en/ instance/ko/Autonomous-concept-car-smart-vision-EQ-fortwo-Welcome-to-the-future-of-car-sharing.xhtml?oid=29042725
- [9] M. M. Ishaque and R. B. Noland, "Behavioural issues in pedestrian speed choice and street crossing behaviour: A review," *Transp. Rev.*, vol. 28, no. 1, pp. 61–85, 2008.
- [10] A. Willis, N. Gjersoe, C. Havard, J. Kerridge, and R. Kukla, "Human movement behaviour in urban spaces: Implications for the design and modelling of effective pedestrian environments," *Environ. Planning B, Planning Des.*, vol. 31, no. 6, pp. 805–828, 2004.
- [11] W. A. Harrell, "Factors influencing pedestrian cautiousness in crossing streets," J. Social Psychol., vol. 131, no. 3, pp. 367–372, 1991.
- [12] J. Cohen, E. J. Dearnaley, and C. E. M. Hansel, "The risk taken in crossing a road," J. Oper. Res. Soc., vol. 6, no. 3, pp. 120–128, 1955.
- [13] G. Jacobs and D. G. Wilson, "A study of pedestrian risk in crossing busy roads in four towns," Road Res. Lab., London, U.K.: Tech. Rep. LR106, 1967.
- [14] A. Rasouli, I. Kotseruba, and J. K. Tsotsos, "Are they going to cross? A benchmark dataset and baseline for pedestrian crosswalk behavior," in *Proc. ICCV*, 2017, pp. 206–213.

- [15] P. Molchanov, S. Gupta, K. Kim, and K. Pulli, "Multi-sensor system for driver's hand-gesture recognition," in *Proc. FG*, vol. 1, May 2015, pp. 1–8.
- [16] L. Hobert, A. Festag, I. Llatser, L. Altomare, F. Visintainer, and A. Kovacs, "Enhancements of V2X communication in support of cooperative autonomous driving," *IEEE Commun. Mag.*, vol. 53, no. 12, pp. 64–70, Dec. 2015.
- [17] A. Hussein, F. García, J. M. Armingol, and C. Olaverri-Monreal, "P2V and V2P communication for pedestrian warning on the basis of autonomous vehicles," in *Proc. ITSC*, Nov. 2016, pp. 2034–2039.
- [18] T. Lagstrom and V. M. Lundgren, "AVIP-autonomous vehicles interaction with pedestrians," M.S. thesis, Dept. Product-Prod. Develop., Chalmers Univ. Technol., Gothenborg, Sweden, 2015.
- [19] (Jun. 30, 2017). Overview: Mercedes-Benz F 015 Luxury in Motion. [Online]. Available: http://media.daimler.com/marsMediaSite/en/ instance/ko/Overview-Mercedes-Benz-F-015-Luxury-in-Motion.xhtml?oid=9904624
- [20] A. T. Schulz and R. Stiefelhagen, "A controlled interactive multiple model filter for combined pedestrian intention recognition and path prediction," in *Proc. ITSC*, Sep. 2015, pp. 173–178.
- [21] G. J. S. Wilde, "Immediate and delayed social interaction in road user behaviour," *Appl. Psychol.*, vol. 29, no. 4, pp. 439–460, 1980.
- [22] J. M. Price and S. J. Glynn, "The relationship between crash rates and drivers' hazard assessments using the connecticut photolog," in *Proc. HFES Annu. Meeting*, 2000, vol. 44, no. 20, pp. 3–263.
- [23] D. Crundall, "Driving experience and the acquisition of visual information," Ph.D. dissertation, Fac. Sci., Univ. Nottingham, Nottingham, U.K., 1999.
- [24] S. Deb, L. Strawderman, D. W. Carruth, J. DuBien, B. Smith, and T. M. Garrison, "Development and validation of a questionnaire to assess pedestrian receptivity toward fully autonomous vehicles," *Transp. Res. C, Emerg. Technol.*, vol. 84, pp. 178–195, Nov. 2017.
- [25] J. M. Sullivan and M. J. Flannagan, "Differences in geometry of pedestrian crashes in daylight and darkness," J. Saf. Res., vol. 42, no. 1, pp. 33–37, 2011.
- [26] R. Risser, "Behavior in traffic conflict situations," Accident Anal. Prevention, vol. 17, no. 2, pp. 179–197, 1985.
- [27] A. Tom and M.-A. Granié, "Gender differences in pedestrian rule compliance and visual search at signalized and unsignalized crossroads," *Accident Anal. Prevention*, vol. 43, no. 5, pp. 1794–1801, 2011.
- [28] M. Lefkowitz, R. R. Blake, and J. S. Mouton, "Status factors in pedestrian violation of traffic signals," *J. Abnormal Social Psychol.*, vol. 51, no. 3, p. 704, 1955.
- [29] S. Schmidt and B. Färber, "Pedestrians at the kerb—Recognising the action intentions of humans," *Transp. Res. F, Traffic Psychol. Behav.*, vol. 12, no. 4, pp. 300–310, 2009.
- [30] D. Dey, M. Martens, B. Eggen, and J. Terken, "The impact of vehicle appearance and vehicle behavior on pedestrian interaction with autonomous vehicles," in *Proc. Automot. UI*, 2017, pp. 158–162.
- [31] D. Clay, "Driver attitude and attribution: Implications for accident prevention," Ph.D. dissertation, School Eng., Cranfield Univ., Cranfield, U.K., 1995.
- [32] D. R. Geruschat, S. E. Hassan, and K. A. Turano, "Gaze behavior while crossing complex intersections," *Optometry Vis. Sci.*, vol. 80, no. 7, pp. 515–528, 2003.
- [33] M. Reed, "Intersection kinematics: A pilot study of driver turning behavior with application to pedestrian obscuration by A-pillars," Univ. Michigan, Ann Arbor, MI, USA, Tech. Rep. UMTRI-2008-54, 2008.
- [34] I. Kotseruba, A. Rasouli, and J. K. Tsotsos. (2016). "Joint attention in autonomous driving (JAAD)." [Online]. Available: https://arxiv. org/abs/1609.04741
- [35] C. M. DiPietro and L. E. King, "Pedestrian gap-acceptance," *Highway Res. Rec.*, no. 308, pp. 80–91, 1970.
- [36] N. W. Heimstra, J. Nichols, and G. Martin, "An experimental methodology for analysis of child pedestrian behavior," *Pediatrics*, vol. 44, no. 5, pp. 832–838, 1969.
- [37] V. L. Neale, T. A. Dingus, S. G. Klauer, J. Sudweeks, and M. Goodman, "An overview of the 100-car naturalistic study and findings," Nat. Highway Traffic Saf. Admin., Washington, DC, USA, Tech. Rep. 05-0400, 2005.
- [38] R. Eenink, Y. Barnard, M. Baumann, X. Augros, and F. Utesch, "UDRIVE: The European naturalistic driving study," in *Proc. TRA*, 2014, pp. 1–10.
- [39] A. Rasouli, I. Kotseruba, and J. K. Tsotsos, "Agreeing to cross: How drivers and pedestrians communicate," in *Proc. IV*, Jun. 2017, pp. 264–269.

- [40] D. Sun, S. Ukkusuri, R. F. Benekohal, and S. T. Waller, "Modeling of motorist-pedestrian interaction at uncontrolled mid-block crosswalks," in *Proc. Urbana*, vol. 51, 2002, p. 61801.
- [41] T. Wang, J. Wu, P. Zheng, and M. McDonald, "Study of pedestrians' gap acceptance behavior when they jaywalk outside crossing facilities," in *Proc. ITSC*, Sep. 2010, pp. 1295–1300.
- [42] M. Sucha, D. Dostal, and R. Risser, "Pedestrian-driver communication and decision strategies at marked crossings," *Accident Anal. Prevention*, vol. 102, pp. 41–50, May 2017.
- [43] B. Herwig, "Verhalten von kraftfahrern und fussgangern an zebrastreifen," Zeitschrift Verkehrssicherheit, vol. 11, pp. 189–202, 1965.
- [44] P. Schioldborg, "Children, traffic and traffic training: Analysis of the children's traffic club," *Voice Pedestrian*, vol. 6, pp. 12–19, 1976.
- [45] T. Rosenbloom, "Crossing at a red light: Behaviour of individuals and groups," *Transp. Res. F, Traffic Psychol. Behav.*, vol. 12, no. 5, pp. 389–394, 2009.
- [46] R. Wiedemann, "Simulation des straßenverkehrsflusses. Schriftenreihe heft 8," Inst. Transp. Sci., Univ. Karlsruhe, Karlsruhe, Germany, 1994.
- [47] B. Färber, "Communication and communication problems between autonomous vehicles and human drivers," in *Autonomous Driving*. Berlin, Germany: Springer, 2016, pp. 125–144.
- [48] D. Evans and P. Norman, "Understanding pedestrians' road crossing decisions: An application of the theory of planned behaviour," *Health Educ. Res.*, vol. 13, no. 4, pp. 481–489, 1998.
- [49] D. Johnston, "Road accident casuality: A critique of the literature and an illustrative case," Grand Rounds, Dept. Psychiatry, Hotel Dieu Hospital, Kingston, ON, Canada, Tech. Rep., 1973.
- [50] M. E. Gheri, "Über das blickverhalten von kraftfahrern an kreuzungen," Kuratorium Verkehrssicherheit, Kleine Fachbuchreihe Bd, vol. 5, pp. 42–45, 1963.
- [51] M. Šucha, "Road users' strategies and communication: Driverpedestrian interaction," *Proc. TRA*, 2014, pp. 1–12.
- [52] D. Yagil, "Beliefs, motives and situational factors related to pedestrians' self-reported behavior at signal-controlled crossings," *Transp. Res. F, Traffic Psychol. Behav.*, vol. 3, no. 1, pp. 1–13, 2000.
- [53] J. Dolphin, L. Kennedy, S. O'Donnell, and G. Wilde, "Factors influencing pedestrian violations," Queens Univ., Kingston, ON, Canada, Tech. Rep. PPR241, 1970.
- [54] C. Holland and R. Hill, "The effect of age, gender and driver status on pedestrians' intentions to cross the road in risky situations," *Accident Anal. Prevention*, vol. 39, no. 2, pp. 224–237, 2007.
- [55] R. L. Moore, "Pedestrian choice and judgment," J. Oper. Res. Soc., vol. 4, no. 1, pp. 3–10, 1953.
- [56] M. Goldhammer *et al.*, "Analysis on termination of pedestrians' gait at urban intersections," in *Proc. ITSC*, Oct. 2014, pp. 1758–1763.
- [57] W. A. Harrell, "Precautionary street crossing by elderly pedestrians," *Int. J. Aging Hum. Develop.*, vol. 32, no. 1, pp. 65–80, 1991.
- [58] R. R. Oudejans, C. F. Michaels, B. van Dort, and E. J. Frissen, "To cross or not to cross: The effect of locomotion on street-crossing behavior," *Ecol. Psychol.*, vol. 8, no. 3, pp. 259–267, 1996.
- [59] R. Tian *et al.*, "Pilot study on pedestrian step frequency in naturalistic driving environment," in *Proc. IV*, Jun. 2013, pp. 1215–1220.
- [60] D. Crompton, "Pedestrian delay, annoyance and risk: Preliminary results from a 2 years study," in *Proc. PTRC Summer Annu. Meeting*, 1979, pp. 275–299.
- [61] C. A. O'Flaherty and M. Parkinson, "Movement on a city centre footway," *Traffic Eng. Control*, vol. 13, no. 10, pp. 434–438, 1972.
- [62] L. Sjöstedt, "Behaviour pedestrians at pedestrian crossings," Nat. Swedish Road Res. Inst., Stockholm, Sweden, Tech. Rep., 1969.
- [63] G. Underwood, P. Chapman, N. Brocklehurst, J. Underwood, and D. Crundall, "Visual attention while driving: Sequences of eye fixations made by experienced and novice drivers," *Ergonomics*, vol. 46, no. 6, pp. 629–646, Jun. 2003.
- [64] S. G. Klauer, V. L. Neale, T. A. Dingus, D. Ramsey, and J. Sudweeks, "Driver inattention: A contributing factor to crashes and near-crashes," in *Proc. HFES Annu. Meeting*, 2005, vol. 49, no. 22, pp. 1922–1926.
- [65] G. Underwood, "Visual attention and the transition from novice to advanced driver," *Ergonomics*, vol. 50, no. 8, pp. 1235–1249, 2007.
- [66] Y. Barnard, F. Utesch, N. Nes, R. Eenink, and M. Baumann, "The study design of UDRIVE: The naturalistic driving study across Europe for cars, trucks and scooters," *Eur. Transp. Res. Rev.*, vol. 8, no. 2, pp. 1–10, 2016.
- [67] Z. Ren, X. Jiang, and W. Wang, "Analysis of the influence of pedestrians' eye contact on drivers' comfort boundary during the crossing conflict," *Proceedia Eng.*, vol. 137, pp. 399–406, Jan. 2016.

- [68] I. E. Hyman, Jr., S. M. Boss, B. M. Wise, K. E. McKenzie, and J. M. Caggiano, "Did you see the unicycling clown? Inattentional blindness while walking and talking on a cell phone," *Appl. Cogn. Psychol.*, vol. 24, no. 5, pp. 597–607, 2010.
- [69] A. Lindgren, F. Chen, P. W. Jordan, and H. Zhang, "Requirements for the design of advanced driver assistance systems—The differences between Swedish and Chinese drivers," *Int. J. Des.*, vol. 2, no. 2, pp. 1–14, 2008.
- [70] G. M. Björklund and L. Åberg, "Driver behaviour in intersections: Formal and informal traffic rules," *Transp. Res. F, Traffic Psychol. Behav.*, vol. 8, no. 3, pp. 239–253, 2005.
- [71] T. Rosenbloom, H. Barkan, and D. Nemrodov, "For heaven's sake keep the rules: Pedestrians' behavior at intersections in ultra-orthodox and secular cities," *Transp. Res. F, Traffic Psychol. Behav.*, vol. 7, no. 6, pp. 395–404, 2004.
- [72] V. P. Sisiopiku and D. Akin, "Pedestrian behaviors at and perceptions towards various pedestrian facilities: An examination based on observation and survey data," *Transp. Res. F, Traffic Psychol. Behav.*, vol. 6, no. 4, pp. 249–274, 2003.
- [73] R. Sun, X. Zhuang, C. Wu, G. Zhao, and K. Zhang, "The estimation of vehicle speed and stopping distance by pedestrians crossing streets in a naturalistic traffic environment," *Transp. Res. F, Traffic Psychol. Behav.*, vol. 30, pp. 97–106, Apr. 2015.
- [74] R. G. Mortimer, "Behavioral evaluation of pedestrian signals," *Traffic Eng.*, vol. 44, no. 2, pp. 22–26, 1973.
- [75] W. H. Lam, J. F. Morrall, and H. Ho, "Pedestrian flow characteristics in Hong Kong," *Transp. Res. Rec.*, vol. 1487, no. 1, pp. 56–62, 1995.
- [76] B. C. de Lavalette, C. Tijus, S. Poitrenaud, C. Leproux, J. Bergeron, and J.-P. Thouez, "Pedestrian crossing decision-making: A situational and behavioral approach," *Saf. Sci.*, vol. 47, no. 9, pp. 1248–1253, 2009.
- [77] X. Chu, M. Guttenplan, and M. Baltes, "Why people cross where they do: The role of street environment," *Transp. Res. Rec., J. Transp. Res. Board*, vol. 1878, no. 1, pp. 3–10, 2004.
- [78] P.-S. Lin, Z. Wang, and R. Guo, "Impact of connected vehicles and autonomous vehicles on future transportation," *Bridging East West*, vol. 27, pp. 46–53, May 2016.
- [79] Y. E. Du *et al.*, "Pedestrian behavior analysis using 110-car naturalistic driving data in USA," in *Proc. 23rd Int. Tech. Conf. Enhanced Saf. Vehicles*, 2017, pp. 27–30. [Online]. Available: https://wwwnrd.nhtsa.dot.gov/pdf/Esv/esv23/23ESV-000291.pdf
- [80] S. Das, C. F. Manski, and M. D. Manuszak, "Walk or wait? An empirical analysis of street crossing decisions," *J. Appl. Econometrics*, vol. 20, no. 4, pp. 529–548, 2005.
- [81] W. A. Harrell and T. Bereska, "Gap acceptance by pedestrians," *Perceptual Motor Skills*, vol. 75, no. 2, pp. 432–434, 1992.
- [82] M. M. Hamed, "Analysis of pedestrians' behavior at pedestrian crossings," Saf. Sci., vol. 38, no. 1, pp. 63–82, 2001.
- [83] M. Risto, C. Emmenegger, E. Vinkhuyzen, M. Cefkin, and J. Hollan, "Human-vehicle interfaces: The power of vehicle movement gestures in human road user coordination," in *Proc. Hum. Factors Driver Assessment, Training, Vehicle Design*, 2017, pp. 186–192.
- [84] A. Varhelyi, "Drivers' speed behaviour at a zebra crossing: A case study," Accident Anal. Prevention, vol. 30, no. 6, pp. 731–743, 1998.
- [85] D. Dey and J. Terken, "Pedestrian interaction with vehicles: Roles of explicit and implicit communication," in *Proc. Automot. UI*, 2017, pp. 109–113.
- [86] I. Walker, "Drivers overtaking bicyclists: Objective data on the effects of riding position, helmet use, vehicle type and apparent gender," *Accident Anal. Prevention*, vol. 39, no. 2, pp. 417–425, 2007.
- [87] N. Guéguen, S. Meineri, and C. Eyssartier, "A pedestrian's stare and drivers' stopping behavior: A field experiment at the pedestrian crossing," *Saf. Sci.*, vol. 75, pp. 87–89, Jun. 2015.
- [88] S. Gupta, M. Vasardani, and S. Winter, "Conventionalized gestures for the interaction of people in traffic with autonomous vehicles," in *Proc. Int. Workshop Comput. Transp. Sci.*, 2016, pp. 55–60.
- [89] J. K. Caird and P. A. Hancock, "The perception of arrival time for different oncoming vehicles at an intersection," *Ecol. Psychol.*, vol. 6, no. 2, pp. 83–109, 1994.
- [90] A. Millard-Ball, "Pedestrians, autonomous vehicles, and cities," J. Planning Educ. Res., vol. 38, no. 1, pp. 6–12, 2016.
- [91] D. Rothenbücher, J. Li, D. Sirkin, B. Mok, and W. Ju, "Ghost driver: A field study investigating the interaction between pedestrians and driverless vehicles," in *Proc. RO-MAN*, Aug. 2016, pp. 795–802.
- [92] L. Müller, M. Risto, and C. Emmenegger, "The social behavior of autonomous vehicles," in *Proc. Ubicomp*, 2016, pp. 686–689.

- [93] M. Meeder, E. Bosina, and U. Weidmann, "Autonomous vehicles: Pedestrian heaven or pedestrian hell?" in *Proc. STRC*, 2017, pp. 1–11.
- [94] H. Prakken, "On the problem of making autonomous vehicles conform to traffic law," *Artif. Intell. Law*, vol. 25, no. 3, pp. 341–363, 2017.
- [95] J. Wang, J. Lu, F. You, and Y. Wang, "Act like a human: Teach an autonomous vehicle to deal with traffic encounters," in *Intelligent Human Systems Integration*. Cham, Switzerland: Springer, 2018, pp. 537–542.
- [96] O. Juhlin, "Traffic behaviour as social interaction-implications for the design of artificial drivers," in *Proc. ITS*, 1999.
- [97] Bikeleauge. (2014). Autonomous and Connected Vehicles: Implications for Bicyclists and Pedestrians. Accessed: Jun. 3, 2017. [Online]. Available: http://bikeleague.org/sites/default/files/Bike\_Ped\_ Connected\_Vehicles.pdf
- [98] S. Yang, "Driver behavior impact on pedestrians' crossing experience in the conditionally autonomous driving context," M.S. thesis, KTH Roy. Inst. Technol., Stockholm, Sweden, 2017.
- [99] M. Matthews, G. Chowdhary, and E. Kieson. (2017). "Intent communication between autonomous vehicles and pedestrians." [Online]. Available: https://arxiv.org/abs/1708.07123
- [100] R. Zimmermann and R. Wettach, "First step into visceral interaction with autonomous vehicles," in *Proc. Automot. UI*, 2017, pp. 58–64.
- [101] M. Clamann, M. Aubert, and M. L. Cummings, "Evaluation of vehicle-to-pedestrian communication displays for autonomous vehicles," Transp. Res. Board, Washington, DC, USA, Tech. Rep. 17-02119, 2017.
- [102] A. Pillai, "Virtual reality based study to analyse pedestrian attitude towards autonomous vehicles," M.S. thesis, KTH Roy. Inst. Technol., Stockholm, Sweden, 2017.
- [103] C.-M. Chang, K. Toda, D. Sakamoto, and T. Igarashi, "Eyes on a car: An interface design for communication between an autonomous car and a pedestrian," in *Proc. Automot. UI*, 2017, pp. 65–73.
- [104] K. Mahadevan, S. Somanath, and E. Sharlin, "Communicating awareness and intent in autonomous vehicle-pedestrian interaction," Univ. Calgary, Calgary, AB, Canada, Tech. Rep., 2017.
- [105] M. Beggiato, C. Witzlack, S. Springer, and J. Krems, "The right moment for braking as informal communication signal between automated vehicles and pedestrians in crossing situations," in *Proc. AHFE*, 2017, pp. 1072–1081.
- [106] L. M. Hulse, H. Xie, and E. R. Galea, "Perceptions of autonomous vehicles: Relationships with road users, risk, gender and age," *Saf. Sci.*, vol. 102, pp. 1–13, Feb. 2018.
- [107] S. K. Jayaraman *et al.*, "Trust in AV: An uncertainty reduction model of AV-pedestrian interactions," in *Proc. HRI*, 2018, pp. 133–134.
- [108] N. Pennycooke, "AEVITA: Designing biomimetic vehicle-to-pedestrian communication protocols for autonomously operating & parking onroad electric vehicles," M.S. thesis, Massachusetts Inst. Technol., Cambridge, MA, USA, 2012.
- [109] N. Mirnig, N. Perterer, G. Stollnberger, and M. Tscheligi, "Three strategies for autonomous car-to-pedestrian communication: A survival guide," in *Proc. HRI*, 2017, pp. 209–210.
- [110] L. Graziano. (2014). AutonoMI Autonomous Mobility Interface. Accessed: Feb. 3, 2018. [Online]. Available: https://vimeo.com/ 99160686
- [111] C. P. Urmson, I. J. Mahon, D. A. Dolgov, and J. Zhu, "Pedestrian notifications," U.S. Patent 9196164 B1, Nov. 24, 2015.
- [112] W. D. Hillis *et al.*, "Communication between autonomous vehicle and external observers," U.S. Patent 9475422, Oct. 25, 2016.
- [113] Mitsubishi Electric Introduces Road-Illuminating Directional Indicators. Accessed: Jun. 30, 2017. [Online]. Available: http://www. mitsubishielectric.com/news/2015/1023.html?cid=rss
- [114] M. S. Gordon, J. R. Kozloski, A. Kundu, P. K. Malkin, and C. A. Pickover, "Automated control of interactions between self-driving vehicles and pedestrians," U.S. Patent 9 483 948, Nov. 1, 2016.
- [115] E. Florentine, M. A. Ang, S. D. Pendleton, H. Andersen, and M. H. Ang, Jr., "Pedestrian notification methods in autonomous vehicles for multi-class mobility-on-demand service," in *Proc. HAI*, 2016, pp. 387–392.
- [116] S. Siripanich. (2017). Crossing the Road in the World of Autonomous Cars. Accessed: Feb. 3, 2018. [Online]. Available: https://medium.com/ teague-labs/crossing-the-road-in-the-world-of-autonomous-carse14827bfa301
- [117] S. R. Narla, "The evolution of connected vehicle technology: From smart drivers to smart cars to... self-driving cars," *Inst. Transp. Eng. J.*, vol. 83, no. 7, p. 22, 2013.

- [118] X. Cheng, M. Wen, L. Yang, and Y. Li, "Index modulated OFDM with interleaved grouping for V2X communications," in *Proc. ITSC*, Oct. 2014, pp. 1097–1104.
- [119] W. Cunningham. Honda Tech Warns Drivers of Pedestrian Presence. Accessed: May 30, 2017. [Online]. Available: https://www.cnet.com/ roadshow/news/honda-tech-warns-drivers-of-pedestrian-presence/
- [120] T. Schmidt, R. Philipsen, and M. Ziefle, "From V2X to control2trust," in *Human Aspects of Information Security, Privacy, and Trust.* Cham, Switzerland: Springer, 2015, pp. 570–581.
- [121] A. Sieß *et al.*, "Hybrid city lighting-improving pedestrians' safety through proactive street lighting," in *Proc. Cyberworlds*, Oct. 2015, pp. 46–49.
- [122] J. Mairs. (2017). Umbrellium Develops Interactive Road Crossing That Only Appears When Needed. Accessed: Feb. 3, 2018. [Online]. Available: https://www.dezeen.com/2017/10/12/umbrellium-developsinteractive-road-crossing-that-only-appears-when-needed-technology/
- [123] Smart Highway. Accessed: Jun. 30, 2017. [Online]. Available: https://www.studioroosegaarde.net/projects/#smog-free-project
- [124] E. Ohn-Bar, S. Martin, A. Tawari, and M. M. Trivedi, "Head, eye, and hand patterns for driver activity recognition," in *Proc. ICPR*, Aug. 2014, pp. 660–665.
- [125] C. Laugier *et al.*, "Probabilistic analysis of dynamic scenes and collision risks assessment to improve driving safety," *IEEE Intell. Transp. Syst. Mag.*, vol. 3, no. 4, pp. 4–19, Oct. 2011.
- [126] B. Li, T. Wu, C. Xiong, and S.-C. Zhu, "Recognizing car fluents from video," in *Proc. CVPR*, Jun. 2016, pp. 3803–3812.
- [127] J. F. P. Kooij, N. Schneider, and D. M. Gavrila, "Analysis of pedestrian dynamics from a vehicle perspective," in *Proc. IV*, Jun. 2014, pp. 1445–1450.
- [128] S. Köhler, M. Goldhammer, S. Bauer, K. Doll, U. Brunsmann, and K. Dietmayer, "Early detection of the pedestrian's intention to cross the street," in *Proc. ITSC*, Sep. 2012, pp. 1759–1764.
- [129] M. T. Phan, I. Thouvenin, V. Fremont, and V. Cherfaoui, "Estimating driver unawareness of pedestrian based on visual behaviors and driving behaviors," HAL, Bengaluru, India, 2013. [Online]. Available: https://hal.archives-ouvertes.fr/hal-00958250/
- [130] M. Bahram, C. Hubmann, A. Lawitzky, M. Aeberhard, and D. Wollherr, "A combined model- and learning-based framework for interactionaware maneuver prediction," *IEEE Trans. Intell. Transp. Syst.*, vol. 17, no. 6, pp. 1538–1550, Jun. 2016.
- [131] E. Ohn-Bar and M. M. Trivedi, "Looking at humans in the age of selfdriving and highly automated vehicles," *IEEE Trans. Intell. Vehicles*, vol. 1, no. 1, pp. 90–104, Mar. 2016.
- [132] Y. Hashimoto, Y. Gu, L.-T. Hsu, and S. Kamijo, "Probability estimation for pedestrian crossing intention at signalized crosswalks," in *Proc. ICVES*, Nov. 2015, pp. 114–119.
- [133] N. Brouwer, H. Kloeden, and C. Stiller, "Comparison and evaluation of pedestrian motion models for vehicle safety systems," in *Proc. ITSC*, Nov. 2016, pp. 2207–2212.
- [134] A. Møgelmose, M. M. Trivedi, and T. B. Moeslund, "Trajectory analysis and prediction for improved pedestrian safety: Integrated framework and evaluations," in *Proc. IV*, Jun. 2015, pp. 330–335.
- [135] R. Quintero, I. Parra, D. F. Llorca, and M. Sotelo, "Pedestrian path prediction based on body language and action classification," in *Proc. ITSC*, Oct. 2014, pp. 679–684.
- [136] J. Čermák and A. Angelova, "Learning with proxy supervision for endto-end visual learning," in *Proc. IV*, Jun. 2017, pp. 1–6.
- [137] B. Vólz, K. Behrendt, H. Mielenz, I. Gilitschenski, R. Siegwart, and J. Nieto, "A data-driven approach for pedestrian intention estimation," in *Proc. ITSC*, Nov. 2016, pp. 2607–2612.
- [138] T. Bandyopadhyay, C. Z. Jie, D. Hsu, M. H. Ang, Jr., D. Rus, and E. Frazzoli, "Intention-aware pedestrian avoidance," in *Experimental Robotics*. Heidelberg, Germany: Springer, 2013, pp. 963–977.
- [139] H. Bai, S. Cai, N. Ye, D. Hsu, and W. S. Lee, "Intention-aware online POMDP planning for autonomous driving in a crowd," in *Proc. ICRA*, May 2015, pp. 454–460.
- [140] J. F. P. Kooij, N. Schneider, F. Flohr, and D. M. Gavrila, "Context-based pedestrian path prediction," in *Proc. ECCV*, 2014, pp. 618–633.
- [141] J. Hariyono, A. Shahbaz, L. Kurnianggoro, and K.-H. Jo, "Estimation of collision risk for improving driver's safety," in *Proc. IECON*, Oct. 2016, pp. 901–906.
- [142] J.-Y. Kwak, B. C. Ko, and J.-Y. Nam, "Pedestrian intention prediction based on dynamic fuzzy automata for vehicle driving at nighttime," *Infr. Phys. Technol.*, vol. 81, pp. 41–51, Mar. 2017.

- [143] S. Pellegrini, A. Ess, K. Schindler, and L. van Gool, "You'll never walk alone: Modeling social behavior for multi-target tracking," in *Proc. ICCV*, Sep./Oct. 2009, pp. 261–268.
- [144] F. Madrigal, J.-B. Hayet, and F. Lerasle, "Intention-aware multiple pedestrian tracking," in *Proc. ICPR*, Aug. 2014, pp. 4122–4127.
- [145] S. Köhler, B. Schreiner, S. Ronalter, K. Doll, U. Brunsmann, and K. Zindler, "Autonomous evasive maneuvers triggered by infrastructure-based detection of pedestrian intentions," in *Proc. IV*, Jun. 2013, pp. 519–526.
- [146] S. Köhler, M. Goldhammer, K. Zindler, K. Doll, and K. Dietmeyer, "Stereo-vision-based pedestrian's intention detection in a moving vehicle," in *Proc. ITSC*, Sep. 2015, pp. 2317–2322.
- [147] A. Rangesh and M. M. Trivedi. (2018). "When vehicles see pedestrians with phones: A multi-cue framework for recognizing phone-based activities of pedestrians." [Online]. Available: https://arxiv.org/abs/1801.08234
- [148] Z. Fang and A. M. López, "Is the pedestrian going to cross? Answering by 2D pose estimation," in *Proc. IV*, Jun. 2018, pp. 1271–1276.
- [149] F. Schneemann and P. Heinemann, "Context-based detection of pedestrian crossing intention for autonomous driving in urban environments," in *Proc. IROS*, Oct. 2016, pp. 2243–2248.
- [150] C. Park, J. Ondřej, M. Gilbert, K. Freeman, and C. O'Sullivan, "HI Robot: Human intention-aware robot planning for safe and efficient navigation in crowds," in *Proc. IROS*, Oct. 2016, pp. 3320–3326.
- [151] M. Goldhammer, M. Gerhard, S. Zernetsch, K. Doll, and U. Brunsmann, "Early prediction of a pedestrian's trajectory at intersections," in *Proc. ITSC*, Oct. 2013, pp. 237–242.
- [152] P. Dollár, C. Wojek, B. Schiele, and P. Perona, "Pedestrian detection: A benchmark," in *Proc. CVPR*, Jun. 2009, pp. 304–311.
- [153] A. Geiger, P. Lenz, C. Stiller, and R. Urtasun, "Vision meets robotics: The KITTI dataset," *Int. J. Robot. Res.*, vol. 32, no. 11, pp. 1231–1237, 2013.
- [154] N. Schneider and D. M. Gavrila, "Pedestrian path prediction with recursive Bayesian filters: A comparative study," in *Proc. German Conf. Pattern Recognit.*, 2013, pp. 174–183.
- [155] A. Habibovic, "Communicating intent of automated vehicles to pedestrians," *Frontiers Psychol.*, vol. 9, p. 1336, Aug. 2018.
- [156] S. Deb, M. M. Rahman, L. J. Strawderman, and T. M. Garrison, "Pedestrians' receptivity toward fully automated vehicles: Research review and roadmap for future research," *IEEE Trans. Human-Mach. Syst.*, vol. 48, no. 3, pp. 279–290, Jun. 2018.



Amir Rasouli received the B.Eng. degree in computer systems engineering from the Royal Melbourne Institute of Technology in 2010 and the M.A.Sc. degree in computer engineering from York University in 2015, where he is currently pursuing the Ph.D. degree in computer science with the Laboratory for Active and Attentive Vision. His research interests include autonomous robotics, computer vision, visual attention, autonomous driving, and related applications.



John K. Tsotsos received the Ph.D. degree in computer science from the University of Toronto. He is currently a Distinguished Research Professor of vision science with York University. After a Post-Doctoral Fellowship in cardiology at Toronto General Hospital, he joined the University of Toronto on the Faculty of Computer Science and Medicine. In 1980, he founded the Computer Vision Group, University of Toronto, which he led for 20 years. He was recruited to York University, in 2000, as the Director of the Centre for Vision

Research. His current research interest includes comprehensive theory of visual attention in humans. A practical outlet for this theory embodies elements of the theory into the vision systems of mobile robots.