Analytic Formulas for the Orientation Dependence of Step Stiffness and Line Tension: Key Ingredients for Numerical Modeling

T. J. Stasevich^{*} and T. L. Einstein[†]

Department of Physics, University of Maryland, College Park, MD 20742-4111

(Dated: November 27, 2006)

We present explicit analytic, twice-differentiable expressions for the temperature-dependent anisotropic step line tension and step stiffness for the two principal surfaces of face-centered-cubic crystals, the square {001} and the hexagonal {111}. These expressions improve on simple expressions that are valid only for low temperatures and away from singular orientations. They are well suited for implementation into numerical methods such as finite-element simulation of step evolution.

AMS codes: 82B24, 80M10, 35Q99, 82C05, 76M28

Keywords: step stiffness, step line tension, anisotropy, numerical modeling, finite-element simulation, step dynamics $\left(\frac{1}{2} \right) = 0$

INTRODUCTION

Study of stepped crystalline surfaces offers an exquisite combination of questions of fundamental physical interest and importance for technological development. These surfaces play a central role in the modern electronics industry, where they serve as templates in the computer chip manufacturing process. The ability to model and quantify the evolution of such surfaces and ultimately engineer surface structures over a wide range of length and time scales will be essential for designing the next generation of computer chip components [1]. Even on the flattest of surfaces, e.g. Si(111), steps are inevitable on the submicron scale due to minor misorientations from facet directions. For metallic surfaces, steps appear on the scale of 100nm. In some cases they provide a mechanism of stress relief [2].

In applications to electronics, template surfaces are often grown epitaxially: material, usually in the form of atoms or molecules, is sputtered onto a crystalline substrate; the goal is to grow layer by layer with as few defects as possible. Many excellent books discuss this general problem from a variety of perspectives (e.g., [3, 4, 5]). If one starts with a flat surface, growth begins at random nucleation sites. Islands expand around these sites. Eventually the boundaries of the islands meet. If the atoms in two abutting islands are in different domains, then a domain wall forms between them. Such walls persist during growth and cannot readily be annealed away. Instead, it is advisable to begin with a substrate that is intentionally slightly misoriented (typically by a few degrees) from flat, high-symmetry orientation. Such surfaces are called "vicinal" since they are in the vicinity of the facet orientation. They consist of a series of atomically flat terraces, separated from one another by surface steps—boundaries where the surface height changes by an atomic unit. Ordinarily the adsorption energy of a deposited atom is greatest at the crease at the lower edge of a step, since there it can bind to the largest number of other atoms. Thus, if the temperature is high enough so that the atoms diffuse relatively rapidly and the flux low enough, the atoms will be more likely to attach to the step edge than to meet another deposited atom to form a nucleation center on a terrace. Then, in this regime of "step-flow growth," the steps will gradually move across the terrace until, after deposition of a monolayer, the surface looks very similar to the initial vicinal surface, only with one more layer.

Since steps play such a fundamental role, it is crucial to understand their properties and especially to clarify the few basic parameters that determine their behavior. The lowest-energy excitation of a stepped surface is the kink, a unit deviation perpendicular to the mean direction of the step. Since the energy to create an isolated atom or vacancy defect on a terrace is several times that to create a kink, kinks are the predominant defect on equilibrated surfaces at low temperatures. While these kinks cost energy, they contribute to the entropy in the usual way, so that in equilibrium this competition leads to the step free energy per length β , or line tension [10]. In an expansion of the projected free energy per area of a vicinal surface (i.e., the surface free energy per area of the vicinal surface projected onto the terrace plane), β is the coefficient of the density of steps. (At the roughening transition of the terrace plane, β vanishes and the projected free energy per area becomes quadratic in the density of steps; the vicinal surface is in this technical sense rough already at the lower temperatures under consideration.) In other words, the line tension indicates the extra energy associated with a unit length of a step.

Steps need not run along high-symmetry directions, i.e. the surface normal (or azimuthal misorientation) can be at an arbitrary polar angle θ . Furthermore, the border of a single-layer island (or vacancy island) is just a step that is a closed curve—somewhere between circular and polygonal—rather than a nearly straight line. The celebrated Wulff construction [11] uses $\beta(\theta)$ to determine the equilibrium crystal shape that minimizes the free energy at constant area.

The thermal excitation of kinks along the step leads to meandering. Such fluctuations are constrained by the stiffness $\tilde{\beta}(\theta) \equiv \beta(\theta) + \beta''(\theta)$, which weights the squared slope of the step relative to its mean direction [7, 8, 9]. (There is an analogy between the ensemble of spatial configurations of the steps in 2D (two dimensions) and the world lines of particles evolving in 1D; in this picture, the deviation of the slope is analogous to velocity, so the wandering corresponds to kinetic energy, with stiffness playing the role of mass.) Furthermore, it is the stiffness that weights the curvature in the Gibbs-Thomson term, the curvature contribution to the step or interface energy. Thus, in many ways $\tilde{\beta}(\theta)$ is more fundamental than $\beta(\theta)$ and in some situations is better defined [12].

Accordingly, stiffness is one of the three parameters of the step continuum model, which retains distinct steps but coarse-grains them into continuous "strings." The other two parameters are the strength of the inverseseparation-squared repulsion between steps and the characteristic rate of the mechanism dominating step kinetics. Then, at the mesoscopic scale, such surfaces can be envisioned as a collection of steps separating atomically flat terraces and effectively tracing out surface contour plots. By tracking the net movement, fluctuations, and interactions of steps, the evolution of the entire surface can be monitored. The actual motion of atoms-at much smaller length and time scales—which underlies this behavior appears only in the parameters, which can be estimated from either calculation (or measurement) of atomic processes or by fitting to data at the mesoscale. This idea, at the heart of the step-continuum model [6], turns out to be an extremely efficient way of tracking surface evolution over a wide range of experimentally relevant length and time scales. This picture has been used to successfully account for a broad range of step properties, such as mound decay, step and island fluctuations, cluster diffusion, electromigration, and ripening [6]. Since one can never be certain of including all significant atomistic-scale processes, the most meaningful test of the step continuum model is the check that the same set of parameters describes quantitatively all these varied phenomena. One can then return to the microscopic picture, invoke a simple model, and fit the key model parameters as *effective* values to reproduce the mesoscopic behavior. If reliable energetic calculations give agreement with these predictions, all the better.

In this paper we concentrate on the two densest, highest-symmetry faces of an fcc crystal, namely {100} and {111}, which have square and hexagonal symmetry, respectively. (For {111} surfaces, if one imagines adsorption into both kinds of 3-fold sites [fcc and hcp], one has a honeycomb. This feature is unimportant for what we consider here.) Late transition and noble metals have fcc crystal structure and make good substrates for the sorts of experiments envisioned here, since they are relatively soft, with atomic motion occurring adequately for equilibration at room temperature or at somewhat higher. As the close-packed Bravais structure, there is less angular dependence on bonding, making near-neighbor models better approximations than for bcc metals. Note that $\{100\}$ and $\{111\}$ faces of all cubic Bravais crystals have square and hexagonal symmetry, respectively. So does Si and other systems with the diamond structure.

If one assumes that step adatoms interact with only nearest-neighbors (NN) or next-nearest-neighbors (NNN), then it is possible to derive exact solutions for the line tension based on the Ising or solid-on-solid (SOS) models. These solutions are implicit, however, making their implementation into numerical simulations timeconsuming and computationally demanding, particularly when dealing with the stiffness, which requires two additional derivatives of the implicit line tension. For simplicity, then, numerical studies often [13, 14] (though by no means always [15]) assume an isotropic line tension and stiffness. Except at high temperatures where an island structure is nearly circular, this approximation turns out to be poor, especially near facet orientations, where the line tension is notably smaller, and would be much smaller if there is a quasi-straight-edge (2D "facet"—at macroscopic scales the island is rounded at finite temperature [16]). For the stiffness, the problem is more severe, since $\beta''(\theta)$ is large near these special directions (though not infinite as it would be in 3D), leading to a stiffness much greater than the value at general orientations. Since it is easier to compute $\hat{\beta}(\theta)$ in such high-symmetry directions, such values have been used to characterize $\beta(\theta)$ at general θ , thereby considerably overestimating the typical stiffness.

The next simplest approximation assumes a sinusoidal variation reflecting the substrate symmetry [17]. Again, there are shortcomings to this procedure, especially near facet orientations, about which polar plots of the line tension as a function of angle reveal sharp, cusp-like minima, implying the stiffness blows up (since the curvature of a cusp is infinite). Such temperature-independent simplifications preclude quantitative comparisons with experiment [18].

In this paper we construct expressions for $\beta(\theta)$ and $\tilde{\beta}(\theta)$ that are well behaved analytically, being continuous and twice differentiable and that give an accurate accounting at all orientations and relevant temperatures. For convenience, all derived formulas are summarized in Table 5.1. While not especially simple, they are straightforward to construct and easy to implement in numerical codes such as used in finite-element investigations [19, 20], making quantitative comparisons with dynamic experiments possible. We thus expect our results to be widely applicable.

Our approach begins with simple, low-temperature formulas for the orientation dependence, on face-centeredcubic (fcc) surfaces, of the {001} and {111} stiffness and line tension that we derived in two recent papers [22, 23]. (This approach is rooted in the lattice-gas perspective, so is complementary to Shenoy and Ciobanu's study of stiffness anisotropy based on elasticity theory [24].) Our formulas assume the step fluctuations are dominated by the rearrangement of geometrically forced kinks—kinks that are not thermally activated. At temperatures low compared to the surface roughening temperature (for noble metal surfaces, such as Ag and Cu, room temperature is considered "low"), the formulas only fail for steps having a negligible number of forced kinks; that is, steps oriented very close to the high-symmetry direction. When the step angle is exactly 0° (aligned with the highsymmetry direction), the formulas predict a cusp in the line-tension and an infinite step stiffness. Here we correct for the non-analytic behavior by splicing our simple, low-temperature formulas with small-angle expansions of the exact, implicit solutions based on the Ising and SOS models.

In the following section, we describe the details of a general expansion for the stiffness and line tension that is continuous and twice-differentiable. In sections III and IV, we apply this expansion to fcc $\{111\}$ and $\{001\}$ surfaces, respectively, to derive surface-specific formulas for the stiffness and line tension. In the final section, we offer concluding remarks as well as a synopsis of the derived expressions.

EXPLICIT ANALYTIC APPROXIMATION

At the microscopic level, the step stiffness and line tension arise from the energy and rearrangement of step edge kinks. It is therefore natural to decompose $\hat{\beta}(\theta)$ and $\beta(\theta)$ into two contributions: one part originating from geometrically forced kinks and one part from thermally activated kinks. Geometrically forced kinks, depicted in the inset of Fig. 1, are present at all temperatures, and give the step an overall orientation θ . The further θ is from the high-symmetry direction, the greater the number of geometrically forced kinks. Thus, at lower temperatures, as long as the orientation angle of a step is *greater* than some small, temperature-dependent cross-over angle θ_c , there are many geometrically forced kinks and relatively few thermally activated kinks, suggesting $\hat{\beta}(\theta)$ and $\beta(\theta)$ can be well described by formulas based on geometrically forced kinks alone.

As an example, we have recently derived [22] a remarkably simple, low-temperature formula for the {111} step stiffness assuming only NN adatom interactions and geometrically forced kinks:

$$\frac{k_B T}{\tilde{\beta}(\theta)} \approx \frac{\sin(3\theta)}{2\sqrt{3}}.$$
(1)

At sufficiently low (but experimentally relevant) temperatures, the formula works well for steps at nearly all angles, but predicts an infinite stiffness when $\theta = 0$. Fortunately, the exact, implicit solution based on the NN Ising model can be explicitly written for steps having this orientation. We can therefore expand the exact solution about $\theta = 0$ and splice it with our low-temperature solution at θ_c , thereby producing an explicit form for $\tilde{\beta}(\theta)$ valid at all angles. This idea is illustrated in Fig. (1). Here, an additional orientation-independent contribution to the stiffness from thermally activated kinks Δ is also included for completeness. Similar to high-symmetry steps, the stiffness of maximally kinked steps ($\theta = \pi/6$) can be exactly obtained from the NN Ising model, so that Δ can be determined explicitly.

To generalize this approach, we assume $\tilde{\beta}(\theta)$ and $\beta(\theta)$ are well described at angles *greater* than θ_c by simple, analytic functions representing contributions from geometrically forced kinks. Explicit forms for these functions [22, 23] will be discussed later. For now, to be general, we simply write them as $f(\theta)$.

At sufficiently low temperatures, θ_c is small, so we may accurately represent $\beta(\theta)$ and the inverse stiffness $\tilde{\beta}^{-1}(\theta)$ at angles *less* than θ_c using small-angle expansions. (We expand the inverse stiffness because, in the $\theta=0$ limit, it vanishes at low temperatures, making it mathematically better behaved than the stiffness itself, which diverges). Specifically, we construct an approximant $X(\theta)$ to represent the dimensionless form of the function we wish to expand—either $\beta(\theta)a_{||}/(k_BT)$ or $k_BT/(\tilde{\beta}(\theta)a_{||})$, where $a_{||}$ is the close-packed distance between atoms (i.e. the atomic diameter), and k_BT is the Boltzmann energy—we define

$$X(\theta) := \begin{cases} \sum_{n=0}^{2N-1} a_n \ \theta^n & \text{if } \theta < \theta_c \\ f(\theta) & \text{if } \theta \ge \theta_c \end{cases}.$$
(2)

To fully specify this function, we must find the appropriate expansion coefficients, a_n . We obtain their values by matching Eq. (2) and its higher order derivatives with the exact solutions at $\theta=0$ (which can be systematically obtained) and the approximate (yet accurate) solutions obtained from $f(\theta)$ at $\theta = \theta_c$, analogous to performing a spline fit [26]. Specifically, for the boundary conditions at $\theta = 0$, we have

$$a_n = \frac{\partial_{\theta}^n X(0)}{n!}, \qquad n < N \tag{3}$$

where $\partial_{\theta}^{n} X(0) \equiv \partial^{n} X(\theta) / \partial \theta^{n}|_{\theta=0}$. The remaining N coefficients are found from the boundary conditions at $\theta = \theta_{c}$, which form a set of N coupled linear equations:

$$\sum_{n=N}^{2N-1} \frac{n!}{(n-m)!} a_n \theta_c^{n-m} = \partial_\theta^m f(\theta_c), \qquad (4)$$

where m = 0, 1, 2, ..., N - 1.

For use in continuum models, $\tilde{\beta}(\theta)$ should be continuous and twice-differentiable. To ensure the second derivative remains continuous at $\theta = \theta_c$, this requires, at minimum, N = 3. In this case, Eqs. (4) are simultaneously

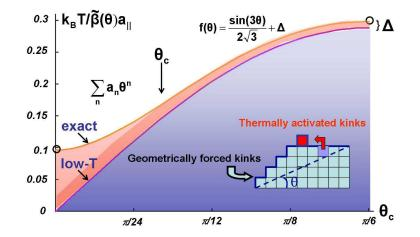


FIG. 1: (Color online) The contributions to the step stiffness can be decomposed into parts originating from geometrically forced kinks (lower blue region bounded from above by the line labeled "low-T") and thermally activated kinks (the remaining red region, bounded from above by the line labeled "exact"). At relatively low-temperatures, the {111} step stiffness is well approximated at angles greater than θ_c by a relatively simple, explicit function $f(\theta)$, since the thermal part is evidently insensitive to angle. To account for all angles, the formula can be spliced with a small-angle expansion of the exact NN Ising model solution (from which explicit forms for the stiffness can be obtained at $\theta = 0$ and at $\pi/6$, depicted here by hollow circles). The solution at $\pi/6$ is used to determine Δ . The expansion coefficients a_n are obtained by matching the solutions at $\theta = 0$ and θ_c . The inset depicts a step edge from above. Each square represents an adatom which is part of the step edge. The upper-most square represents a thermally excited adatom, which forms four thermally-activated kinks. The remaining kinks are geometrically forced—they must be present to give the step edge an overall angle θ .

solved to give:

$$a_3 = \frac{20(f-X) - 8f' \theta_c + (f'' - 3X'') \theta_c^2}{2 \theta^3}$$
(5)

$$a_4 = \frac{-30(f-X) + 14f' \theta_c - (2f'' - 3X'') \theta_c^2}{2 \theta_{\pm}^4}$$
(6)

$$a_5 = \frac{12(f-X) - 6f' \theta_c + (f'' - X'') \theta_c^2}{2 \theta_c^5}, \qquad (7)$$

where the prime represents differentiation with respect to θ ; for brevity we write $f \equiv f(\theta_c)$ and $X \equiv X(0)$. Note we have also used Eq. (3), which implies $a_0 = X$, $a_1 = X'$, and $a_2 = X''/2$. Because both the line tension and the stiffness are continuous and symmetric about $\theta=0$, we know that $a_1 = X' = 0$. In the remaining sections we apply this approximation to specific cases where explicit forms for X and f can be obtained.

{111} SURFACES WITH NN INTERACTIONS

For {111} surfaces with only NN adatom interactions, Zia found an implicit form for the full orientation dependence of the step line tension [25]:

$$\frac{\beta a_{||}}{k_B T} = \eta_0(\theta)\psi_1(\theta, T/T_c) + \eta_-(\theta)\psi_2(\theta, T/T_c), \qquad (8)$$

where $\eta_0(\theta) \equiv (2/\sqrt{3}) \sin(\theta), \ \eta_{\pm}(\theta) \equiv \cos(\theta) \pm (1/\sqrt{3}) \sin(\theta)$. Here T_c is the critical temperature of

the NN lattice-gas model. The ψ 's are solutions of the pair of simultaneous equations for the angular constraint,

$$\frac{\sinh(\psi_1 - \frac{1}{2}\psi_2)\cosh(\frac{1}{2}\psi_2)}{\sinh(\psi_2 - \frac{1}{2}\psi_1)\cosh(\frac{1}{2}\psi_1)} = \frac{\eta_0}{\eta_-},\tag{9}$$

and the thermal constraint,

$$\cosh \psi_1 + \cosh \psi_2 + \cosh(\psi_1 - \psi_2) = \frac{y^2 - 3}{2},$$
 (10)

where $y \equiv \sqrt{(3z+1)/z(1-z)}$ and $z \equiv 3^{-T_c/T}$. The latter can be rewritten $z \equiv \exp(-2\epsilon_k/k_BT)$, where ϵ_k is the energy of a kink on a close-packed step and

$$\frac{\epsilon_k}{k_B T_c} = \ln\sqrt{3} \tag{11}$$

From Eqs. (9,10) it follows that

$$\psi_1(0) = \frac{1}{2}\psi_2(0) = \cosh^{-1}\left(\frac{y-1}{2}\right).$$
 (12)

With $\psi_1(0)$ and $\psi_2(0)$ in hand, we can differentiate the constraints, Eqs. (9,10), set $\theta = 0$, and systematically solve for all the higher order derivatives of the ψ 's, which, according to Eq. (8), are sufficient to find the higher order derivatives of β . We will utilize these higher order derivatives to derive explicit, analytic approximations for the stiffness and line tension.

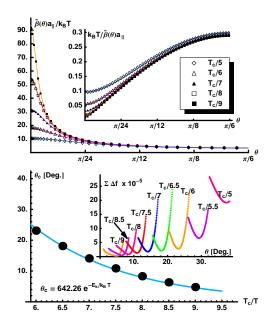


FIG. 2: (Color online) In the left plot, the orientation dependence of our explicit approximation for the {111} step stiffness (solid lines) and its inverse (inset, solid lines) are compared to the exact, implicit solutions (symbols). Because of the sixfold symmetry of the solution, only the positive half of the first sextant is shown (the negative half is mirror-symmetric). The right plot shows the values used for θ_c (solid dots) in the construction of the left figure and the corresponding exponential fit (solid line), good over the temperature range of interest. The fit is expressed in terms of the kink energy ϵ_k , which is related to T_c by Eq. (11). The inset shows the sum of squared vertical deviations ($\sum \hat{\chi}^2$) versus angle in a least square fit for θ_c . At each temperature, θ_c is the angle that minimizes this sum.

Step Stiffness

In this case, $X(\theta) \equiv k_B T/(\tilde{\beta}(\theta)a_{||})$, which is six-fold symmetric for {111} surfaces with only NN adatom interactions. To utilize our explicit analytic approximation, we require $f(\theta)$ —the contribution to the reduced stiffness from geometrically forced kinks—which, in the first sextant $(-\pi/6 \text{ to } \pi/6)$, takes a relatively simple form [23]:

$$f(\theta) = \frac{1}{2\sqrt{3}} \left(\sin(3\theta) + \frac{3+y^2}{\sqrt{y^4 - 10y^2 + 9}} - 1 \right).$$
(13)

The last two terms, called Δ in Fig. 1, are included to ensure $f(\theta)$ matches the exact solution for steps with orientation angle $\theta = \pi/6$. The physical origin of the Δ terms is the thermal fluctuations of a maximally kinked step. Such fluctuations are relatively inexpensive in terms of energy. They dominate the fluctuation contribution while a significant fraction of the step is not closepacked, so that the thermal contribution for such orientations is relatively independent of orientation. Since only the first term has any θ dependence, f' and f'' are simple to calculate.

Now only X and its first two derivatives need to be determined. As mentioned in the preceding section, these can be systematically determined. In particular, we find (see Eq. (23) for a derivation of X in our earlier paper [23]):

$$X \equiv \frac{k_B T}{a_{||} \tilde{\beta}(0)} = \frac{3(y-1)}{2y\sqrt{y^2 - 2y - 3}},$$
 (14)

$$X' = 0, (15)$$

$$X'' = \frac{y^3 - 2y^2 - 15y + 36}{2(y-1)\sqrt{y^2 - 2y - 3}}.$$
 (16)

Of course, based on symmetry, we already knew that X' = 0.

By combining the functional forms for f and X and their derivatives with Eqs. (2-7), we can plot the stiffness and compare it to the numerically evaluated exact solution. We show this comparison in Fig. 2, where θ_c was determined at a variety of temperatures by doing least square fits to the exact solution. The agreement shown in Fig. 2 is very good at low-temperatures and is quite reasonable at temperatures all the way up to $T_c/5$. (This behavior is remarkable since slightly above $T_c/5.5$, θ_c becomes greater than 30°, i.e., the power series is used for the entire range of orientations. Once $|\theta_c| > 30^\circ$, the slope of $k_B T/(\tilde{\beta}(\theta) a_{||})$ no longer vanishes at 30°.) At higher temperatures, the angular dependence becomes negligible, so $\tilde{\beta}(\theta)$ become isotropic.

The right plot in Fig. 2 shows the values used for θ_c , along with an exponential fit:

$$\theta_c(T) \approx 11.2 \exp(-\epsilon_k/k_B T) = 642[\circ](\sqrt{3})^{-T_c/T}.$$
 (17)

The second form uses the units in Fig. 2, reexpressing the prefactor in degrees and the exponent in T_c/T . The Arrhenius decay reflects the importance of thermallyactivated kinks for $|\theta| < \theta_c$.

Step Line Tension

We follow the same procedure for the line tension. In this case $X(\theta) \equiv \beta(\theta)a_{\parallel}/k_BT$. Corresponding to the T=0 divergence of the stiffness at $\theta=0$ is a cusp in the line tension, indicating a facet in the equilibrium shape. At finite T the cusp, like the divergence, vanishing since a facet on a 2D structure corresponds to 1D long-range order. Specifically, the contribution (in the first sextant) to the line tension from geometrically forced kinks is fairly simple [22]:

$$f(\theta) = -\eta_{+} \ln z - \eta_{+} \ln \eta_{+} + \eta_{-} \ln \eta_{-} + \eta_{0} \ln \eta_{0}.$$
 (18)

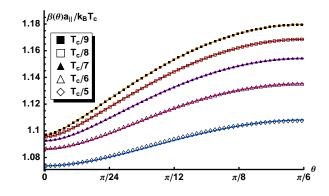


FIG. 3: (Color online) The orientation dependence of the explicit approximation for the {111} line tension (solid lines) is compared with the numerically evaluated exact result (symbols). Because of the six-fold symmetry, only the positive half of the first sextant is shown. (The negative half is mirror-symmetric.)

Just as for the stiffness, we systematically determine X and its first two derivatives by differentiating the exact solution, Eqs. (8-12),

$$X \equiv \frac{a_{||}\beta(0)}{k_B T} = 2\cosh^{-1}\left(\frac{y-1}{2}\right), \qquad (19)$$

$$X' = 0, \tag{20}$$

$$X'' = \frac{2y\sqrt{y^2 - 2y - 3}}{3(y - 1)} - X.$$
 (21)

The last equation can be rearranged to find the reduced stiffness at $\theta = 0$, as expressed earlier in Eq. (14). With these parameters in hand, we compare our approximation for the full orientation dependence of the reduced line tension with the exact, numerically evaluated solution in Fig. 3. For the critical angle, we use Eq. (17). As before, the fit works remarkably well at temperatures as high as $T_c/5$.

{001} SURFACES WITH NN AND NNN INTERACTIONS

For $\{001\}$ surfaces with just NN interactions, an exact, explicit form for the full orientation dependence of the line tension was first determined by Abraham and Reed [27]. For such surfaces, however, NNN interactions are often significant [22], so it is desirable to find a solution including their effects. We denote by R the ratio of NNN to NN adatom interaction strengths; the latter is assumed to be attractive (negative), so a positive R indicates that the NNN interaction also is.

Although no exact solution to the Ising model with both NN and NNN interactions exists, the solid-on-solid (SOS) model provides an excellent approximation at reasonable temperatures (~ $T_c/2$ based on our comparisons with the imaginary path weight random-walk method developed by the Akutsus [29]). This model can be solved exactly [22], yielding the following implicit form for the reduced line-tension:

$$\frac{\beta(\theta)a_{||}}{k_BT} = \left[\rho(\theta)\sin\theta + g(\rho(\theta))\right]\cos\theta, \qquad (22)$$

where $\rho(\theta)$ is found by inverting

$$\tan \theta = \frac{2 \sinh \rho \sinh S}{\left(\cosh S - \cosh \rho\right) \left[2 \sinh S - \left(\cosh S - \cosh \rho\right)(y+1)\right]}$$
(23)

while $g(\rho)$ is

$$g(\rho) = S - \ln\left(\frac{y+1}{y-1} + \frac{2}{1-y}\frac{\sinh S}{\cosh S - \cosh \rho}\right). \quad (24)$$

Here $y \equiv 1 - 2z^R$, $S \equiv -(R + 1/2) \ln z$, $z \equiv (1 + \sqrt{2})^{-2T_c/T} = \exp(-2\epsilon_k/k_BT)$, while T_c is the critical temperature for R = 0 (just NN interactions):

$$\frac{\epsilon_k}{k_B T_c} = \ln(1 + \sqrt{2}),\tag{25}$$

where the kink energy ϵ_k now refers to a close-packed step on an {001} surface. We will utilize the exact, implicit solution Eqs. (22-24) to determine the parameters required to find an explicit approximation for the stiffness and line tension below.

Step Stiffness

To begin, we let $X(\theta) \equiv k_B T/(\tilde{\beta}(\theta)a_{||})$. The symmetry of $\{001\}$ surfaces require $X(\theta)$ be four-fold symmetric. Accounting for just geometrically forced kinks, the reduced inverse stiffness is well approximated in the first quadrant $(-\pi/4 \text{ to } \pi/4)$ for $|\theta| > \theta_c$ by the following function [22]:

$$f(\theta) = \frac{\sin(2\theta)}{2}\sqrt{1 - y\sin(2\theta)}.$$
 (26)

By differentiating Eq. (26), f' and f'' are easily obtained.

To determine X, X', and X'' (and, potentially, any higher order derivatives), we utilize the exact solution of the NNN SOS model. Eq. (23), for example, implies that $\rho_0 = 0$ when $\theta = 0$. With some effort, it can be shown that

$$X = \frac{2\sinh S}{(\cosh S - 1) [2\sinh S - (\cosh S - 1)(y+1)]}$$
(27)
$$X' = 0$$
(28)

$$X'' = 0$$

$$X'' = \frac{1}{X} \frac{2\cosh S + 1}{\cosh S - 1} - 4 \left[\frac{\cosh S - 1}{\sinh S} \frac{y + 1}{2} + X \right]. (29)$$

As required by symmetry, X' = 0.

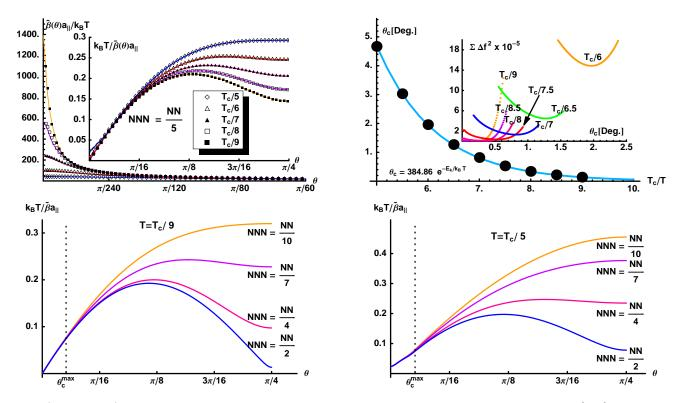


FIG. 4: (Color online) In the upper-left plot the orientation dependence of the explicit approximation for the {001} step stiffness (solid lines) and its inverse (inset, solid lines) are compared to the exact, implicit solutions (symbols). Because of the four-fold symmetry of the solution, only the positive half of the first quadrant is shown (the negative half is mirror-symmetric). The upper-right plot shows the values used for θ_c (solid dots) in the construction of the upper-left figure and the corresponding exponential decay fit (solid line) good over the temperature range of interest. The fit is expressed in terms of the kink energy ϵ_k which is related to T_c by Eq. (25). The inset shows the sum of squared vertical deviations ($\sum \hat{\chi}^2$) versus angle in a least square fit for θ_c . At each temperature, θ_c is the angle that minimizes this sum. The two lower plots show the {001} inverse stiffness for a variety of different R at two temperatures, $T_c/9$ and $T_c/5$ (the extremum of the temperature range of interest). Notice that for a given temperature, all curves align at an angle greater than the largest critical angle θ_c^{max} . This behavior means θ_c , practically speaking, does not depend on R at these temperatures.

Combining the functional forms for f, X, and their derivatives with Eqs. (2-7), we can plot the inverse step stiffness and compare it to the numerically evaluated exact solution, just as before. We show this comparison in Fig. 4, where θ_c was determined by doing least square fits to the numerically evaluated exact solution (with R = 1/5). The agreement shown in Fig. 4 is excellent at low-temperatures and is very reasonable at temperatures all the way up to $T_c/5$, as was the case for the {111} solution.

Although it was not initially obvious, the relative size of the NNN interaction R has little effect on θ_c . This fortuitously implies that a single θ_c works for all values of R, as depicted in the lower plots of Fig. 4.

With this in mind, the values used for θ_c were determined just as they were for the {111} case, but with R = 1/5. These are shown in the upper-right plot of Fig. 4, as well as a simple fit that is accurate over the temperature range of interest:

$$\theta_c(T) \approx 6.72 \, e^{-\epsilon_k/k_B T} = 385[^\circ](1+\sqrt{2})^{-T_c/T}.$$
 (30)

As for Eq. (17), the second form uses the units in Fig. 4, reexpressing the prefactor in degrees and the exponent in T_c/T . Again, the Arrhenius decay is anticipated since θ_c represents the angle below which thermally activated kinks on close-packed segments become important.

Finally, we point out that the {001} step stiffness is much more anisotropic than its {111} counterpart. In fact, at $T_c/6$ the anisotropy is as large as the {111} anisotropy at $T_c/9$. Furthermore, θ_c is less sensitive to temperature than its {111} counterpart. This follows from the relative ease of thermally activating kinks on {111} steps, requiring only the breaking of one NN bond, as compared to two for {001} steps. For {111} steps, then, the angle θ_c below which thermally activated kinks become important is larger than for {001} steps.

However, there is no need to include an "off-angle" correction Δ as was needed for the {111} case, at least in the case of just NN interactions (R=0, y=-1). In that case one can readily find the difference between the stiffness of the exact result [28, 29] and $f(\pi/4)$ from Eq. (26):

$$\Delta_{100} = \frac{1}{\sqrt{2}} \left[\frac{1}{\sqrt{1 - 4 \operatorname{sech}^2(\epsilon_k/k_B T) \tanh^2(\epsilon_k/k_B T)}} - 1 \right]$$
$$= \frac{2\sqrt{2} \operatorname{sinh}^2(\epsilon_k/k_B T)}{\cosh(2\epsilon_k/k_B T) - 3}.$$
(31)

Over the range of temperatures of interest here, numerical evaluation shows Δ_{100} is negligible.

Step Line Tension

We proceed as usual, letting $X(\theta) \equiv \beta(\theta)a_{||}/k_BT$. The contribution from geometrically forced kinks is found by solving the low-temperature form of Eq. (23), which becomes quadratic in $e^{\rho-S}$. Solving gives

$$e^{\rho-S} = \frac{\sqrt{1-y\sin(2\theta)} + y\sin\theta - \cos\theta}{(1+y)\sin\theta}.$$
 (32)

Plugging this into Eq. (22) yields an excellent approximation $f(\theta)$ for the reduced line tension $X(\theta)$ valid in the first quadrant $(-\pi/4 \text{ to } \pi/4)$ for $|\theta| > \theta_c$:

$$f(\theta) = \cos\theta \left[S + \ln\frac{(1-y)\left(\sin\theta + \cos\theta - \sqrt{1-y\sin(2\theta)}\right)}{(1+y)\left(\sin\theta - \cos\theta + \sqrt{1-y\sin(2\theta)}\right)} \right] + \sin\theta \left[S + \ln\frac{\sqrt{1-y\sin(2\theta)} + y\sin\theta - \cos\theta}{(1+y)\sin\theta} \right]$$
(33)

Differentiating twice straightforwardly gives f' and f''. Eq. (33) can be written more compactly by defining and inserting $w(\theta, y) \equiv \left[\cos \theta - \sqrt{1 - y \sin(2\theta)}\right] / \sin \theta$, as done in Table 5.1.

This leaves X and its derivatives. They too can be explicitly determined from the exact solution. Setting both $\theta = 0$ and $\rho = 0$ (as Eq. (23) demands) in Eq. (22), we find X:

$$X = g(0) = S - \ln\left(\frac{y+1}{y-1} + \frac{2}{1-y}\frac{\sinh S}{\cosh S - 1}\right). \quad (34)$$

Similarly, it can be shown that

$$X' = 0, \tag{35}$$

$$X'' = \frac{(\cosh S - 1)[2\sinh S - (\cosh S - 1)(y+1)]}{2\sinh S} - X.$$
(36)

This last equation can be rearranged to give the reduced step stiffness, as previously written in Eq. (27).

By combining the functional forms for f and X and their derivatives with Eqs. (2-7), we can plot the reduced

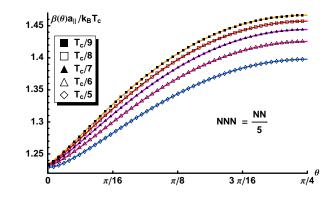


FIG. 5: (Color online) The orientation dependence of the explicit approximation for the {001} line tension (solid lines) is compared with the numerically evaluated exact result (symbols). Because of the four-fold symmetry, only the positive half of the first quadrant is shown (the negative half is mirror-symmetric).

line tension and compare it to the numerically evaluated exact solution. We show this comparison in Fig. 5, where θ_c was determined from Eq. (30) and R = 1/5 (other values yield equally good agreement). As before, the approximation works well at temperatures up to $T_c/5$ (and, in this case, perhaps even higher).

SUMMARY AND CONCLUDING REMARKS

We have constructed explicit, twice-differentiable approximants for the full anisotropy of step stiffness and line tension on both $\{001\}$ and $\{111\}$ surfaces of fcc crystals, the metallic systems that have been subjected to the greatest scrutiny with regard to island properties [30, 31]. Our expressions are accurate over a broad range of experimentally relevant temperatures; they fail only when the stiffness is nearly isotropic, i.e., when their use is no longer required. Implementation into continuum simulations is straightforward and efficient. They are much more usable than numerically extracting solutions from the underlying 6th-order equations, and more flexible and convenient than constructing immense look-up tables as functions of angle and temperature from such a procedure. Our expressions are greatly superior to conventional explicit formulas for step stiffness and line tension, which usually take the form of simple sinusoidal variation that neither carry temperature dependence nor accurately capture the anisotropy (extreme for the step stiffness) observed at lower temperatures. For clarity and convenience, we summarize our results in Table I.

We have implemented these formulas into state-of-theart finite-element simulations, where we have tested them by numerically determining the equilibrium shape of twodimensional islands at various temperatures [32]. Explic-




TABLE I: (Color online) Summary of results for approximants of dimensionless inverse stiffness and line tension. $X \equiv X(0)$, while $f \equiv f(\theta_c)$; $\beta_B \equiv (k_B T)^{-1}$, the subscript needed to distinguish it from the line tension. The upper part of the table (dark red) refers to the steps on the hexagonal-lattice face, with just NN interactions. The lower part (blue) refers to the square-lattice face; by setting R=0, one retrieves the simpler formulas for just NN interactions.

itly, this is done by finding the shape that minimizes the chemical potential (proportional to the product of the step curvature and stiffness) of a single, island-bounding step. We have also used these simulations to model island relaxation from an arbitrary shape to the equilibrium shape and are currently using them to model recent experiments monitoring the relaxation of depinned Ag(111) steps [32].

Acknowledgements

We thank D. Margetis and A. Voigt for helpful discussions.

* tim_stasevich@hotmail.com

[†] einstein@umd.edu; http://www2.physics.umd.edu/~einstein/

- J. V. BARTH, G. COSTANTINI, AND K. KERN, Engineering atomic and molecular nanostructures at surfaces, Nature, 437 (2005), pp. 671–679.
- [2] P. NOZIÈRES, Shape and growth of crystals, in Solids Far from Equilibrium, C. Godrèche, ed., Cambridge University Press, Cambridge, 1992, pp. 1–154, esp. Eq. 2.7.
- [3] ALBERTO PIMPINELLI AND JACQUES VILLAIN, *Physics of Crystal Growth*, Cambridge University Press, Cambridge, (1998).
- [4] T. MICHELY AND J. KRUG, Islands, Mounds and Atoms, Springer, Berlin (2003).
- [5] AXEL VOIGT, Ed. Multiscale Modeling in Epitaxial Growth, International Series of Numerical Mathematics Vol. 149, Birkhäuser, Basel (2005).
- [6] H.-C. JEONG AND E. D. WILLIAMS, Steps on surfaces: experiment and theory, Surf. Sci. Rept., 34 (1999), pp. 171–294.
- [7] M.P.A. FISHER, D.S. FISHER, AND J.D. WEEKS, Agreement of capillary-wave theory with exact results for the interface profile of the two-dimensional Ising model,

Phys. Rev. Lett. 48 (1982), p. 368.

- [8] N. C. BARTELT, T. L. EINSTEIN, AND E. D. WILLIAMS, *The influence of step step interactions on step wandering*, Surface Sci., 240 (1990), pp. L591-L598.
- [9] T. L. EINSTEIN, Using the Wigner-Ibach surmise to analyze terrace-width distributions: history, user's guide, and advances, Appl. Phys. A, in press.
- [10] Line tension and step free energy per length are equivalent here since the surface is maintained at constant (zero) charge, but not in an electrochemical system, where the electrode potential ϕ is fixed rather than the surface charge density conjugate to ϕ . H. IBACH AND W. SCHMICKLER, Step line tension on a metal electrode, Phys. Rev. Lett., 91 (2003), pp. 016106/1–4.
- [11] MICHAEL WORTIS, Equilibrium crystal shapes and interfacial phase transitions, in Chemistry and Physics of Solid Surfaces VII, R. Vanselow and R. Howe, eds., Springer, Berlin, 1988, pp. 367–405.
- [12] N. AKUTSU AND Y. AKUTSU, Ambiguity of anisotropic interface tension for complex crystals, J. Phys. Soc. Jpn., 64 (1995), pp. 736–756.
- [13] M. SCHIMSCHAK AND J. KRUG, Surface electromigration as a moving boundary value problem, Phys. Rev. Lett., 78 (1997) pp. 278–281; Electromigration-induced breakup of two-dimensional voids, Phys. Rev. Lett., 80 (1998), pp. 1674–1677.
- [14] O. PIERRE-LOUIS AND T. L. EINSTEIN, *Electromigra*tion of single-layer clusters, Phys. Rev. B, 62 (2000), pp. 13697–13708.
- [15] E.g., K THÜRMER, D.-J. LIU, E. D. WILLIAMS, AND J. D. WEEKS, Onset of step antibanding instability due to surface electromigration, Phys. Rev. Lett., 83 (1999), pp. 5531–5534.
- [16] C. ROTTMAN AND M. WORTIS, Equilibrium crystal shapes for lattice models with nearest-and next-nearestneighbor interactions, Phys. Rev. B, 29 (1984), pp. 328– 339.
- [17] M. ONDREJCEK, W. SWIECH, C. S. DURFEE, AND C. P. FLYNN, Step fluctuations and step interactions on Mo(011) Surface Sci., 541 (2003), pp. 31–45.
- [18] S. DIELUWEIT, H. IBACH, M. GIESEN, AND T. L. EIN-STEIN, Orientation dependence of the Cu(001) surface step stiffness: Failure of solid-on-solid and Ising models to describe experimental data, Phys. Rev. B, 67 (2003), pp. 121410(R)/1-4.
- [19] E. BÄNSCH, F. HAUSSER, O. LAKKIS, B. LI, AND A. VOIGT, Finite element method for epitaxial growth with attachement-detachment kinetics, J. Comput. Phys., 194 (2004), pp. 409–434.

- [20] E. BÄNSCH, F. HAUSSER, AND A. VOIGT, Finite element method for epitaxial growth with thermodynamic boundary conditions, SIAM J. Sci. Comput., 26 (2005), pp. 2029–2046.
- [21] L. BALYKOV AND A. VOIGT, A 2 + 1 dimensional terrace-step-kink model for epitaxial growth far from equilibrium, Multiscale Model. Simul., 5 (2006), pp. 45-61.
- [22] T. J. STASEVICH, T. L. EINSTEIN, R. K. P. ZIA, M. GIESEN, H. IBACH, AND F. SZALMA, Effects of next-nearest-neighbor interactions on the orientation dependence of step stiffness: Reconciling theory with experiment for Cu(001), Phys. Rev. B, 70 (2004), pp. 245404/1–7.
- [23] T. J. STASEVICH, H. GEBREMARIAM, T. L. EIN-STEIN, M. GIESEN, C. STEIMER, AND H. IBACH, Lowtemperature orientation dependence of step stiffness on 111 surfaces, Phys. Rev. B, 71 (2005), pp. 245414/1–10.
- [24] V. B. SHENOY AND C. V. CIOBANU, Orientation dependence of the stiffness of surface steps: an analysis based on anisotropic elasticity, Surface Sci., 554 (2004), pp. 222–232.
- [25] R. K. P. ZIA, Exact equilibrium shapes of Ising crystals on triangular/honeycomb lattices, J. Stat. Phys., 45 (1986), pp. 801–813
- [26] J. D. FAIRES AND R. BURDEN, Numerical Methods, 2nd ed., Brooks/Cole Publishing Co. Pacific Grove, CA, 1998.
- [27] D. B. ABRAHAM AND P. REED, Diagonal interface in the two-dimensional Ising ferromagnet, J. Phys. A, 10 (1977), pp. L121–123
- [28] C. ROTTMAN AND M. WORTIS, Exact equilibrium crystal shapes at nonzero temperature in two dimensions, Phys. Rev. B, 24 (1981), pp. 6274–6277.
- [29] N. AKUTSU AND Y. AKUTSU, Step stiffness and equilibrium island shape of Si(100) surface: statisticalmechanical calculation by the imaginary path weight random-walk method, Surf. Sci., 376 (1997), pp. 92-98
- [30] H. P. BONZEL AND M. NOWICKI, Absolute surface free energies of perfect low-index orientations of metals and semiconductors, Phys. Rev. B, 70 (2004), pp. 245430/1– 9.
- [31] T. MICHELY AND J. KRUG, Islands, Mounds, and Atoms, Springer, Berlin, (2004).
- [32] TIMOTHY J. STASEVICH, Modeling the anisotropy of step fluctuations on surfaces: Theoretical step stiffness confronts sxperiment, Ph.D. thesis, Department of Physics, University of Maryland, College Park, MD, 2006; T. J. STASEVICH, C. TAO, F. HAUSSER, A. VOIGT, E. D. WILLIAMS, AND T. L. EINSTEIN, unpublished.