# Application-Specific Scheduling for the Organic Grid

Arjav J. Chakravarti\* The MathWorks, Inc. 3 Apple Hill Drive Natick, MA 01760–2098, USA Arjav.Chakravarti@ mathworks.com Gerald Baumgartner Dept. of Computer Science Louisiana State University 298 Coates Hall Baton Rouge, LA 70803, USA gb@csc.lsu.edu Mario Lauria Dept. of Computer Sci. and Eng. The Ohio State University 395 Dreese Lab., 2015 Neil Ave. Columbus, OH 43210–1277, USA lauria@cse.ohio-state.edu

Abstract— We propose a biologically inspired and fullydecentralized approach to the organization of computation that is based on the autonomous scheduling of strongly mobile agents on a peer-to-peer network. Our approach achieves the following design objectives: near-zero knowledge of network topology, zero knowledge of system status, autonomous scheduling, distributed computation, lack of specialized nodes. Every node is equally responsible for scheduling and computation, both of which are performed with practically no information about the system.

We believe that this model is ideally suited for large-scale unstructured grids such as desktop grids. This model avoids the extensive system knowledge requirements of traditional Grid scheduling approaches. Contrary to the popular master/worker organization of current desktop grids, our approach does not rely on specialized super-servers or on application-specific clients. By encapsulating computation and scheduling behavior into mobile agents, we decouple both application code and scheduling functionality from the underlying infrastructure. The resulting system is one where every node can start a large grid job, and where the computation naturally organizes itself around available resources.

Through the careful design of agent behavior, the resulting global organization of the computation can be customized for different classes of applications. In a previous paper, we described a proof-of-concept prototype for an independent task application. In this paper, we generalize the scheduling framework and demonstrate that our approach is applicable to a computation with a highly synchronous communication pattern, namely Cannon's matrix multiplication.

#### I. INTRODUCTION

Many scientific fields, such as genomics, phylogenetics, astrophysics, geophysics, computational neuroscience, or bioinformatics, require massive computational power and resources, which might exceed those available on a single supercomputer. There are two drastically different approaches for harnessing the combined resources of distributed collection of machines: traditional grid computing schemes and centralized masterworker schemes.

Research on Grid scheduling has focused on algorithms to determine an optimal computation schedule based on the assumption that sufficiently detailed and up to date knowledge of the systems state is available to a single entity (the metascheduler) [1], [2], [3], [4]. While this approach results in a very efficient utilization of the resources, it does not scale to large numbers of machines. Maintaining a global view of the system becomes prohibitively expensive and unreliable networks might even make it impossible.

A number of large-scale systems are based on variants of the master/workers model [5], [6], [7], [8], [9], [10], [11], [12], [13], [14], [15], [16]. The fact that some of these systems have resulted in commercial enterprises shows the level of technical maturity reached by the technology. However, the obtainable computing power is constrained by the performance of the single master (especially for data-intensive applications) and by the difficulty of deploying the supporting software on a large number of workers.

At a very large scale much of the conventional wisdom we have relied upon in the past is no longer valid, and new design principles must be developed. First, very few assumptions (if any) can be made about the systems, in particular about the amount of knowledge available about the system. Second, since the system is constantly changing (in terms of operating parameters, resource availability), self-adaption is the normal mode of operation and must be built in from the start. Third, the deployment of the components of an infrastructure is a non-trivial issue, and should be one of the fundamental aspects of the design. Fourth, any dependence on specialized entities such as schedulers, masters nodes, etc., needs to be avoided unless such entities can be easily replicated in a way that scales with the size of the system.

Current approaches to organizing computation on large systems can be traced to techniques that were first developed in the context of parallel computing using traditional supercomputers. We propose a completely new approach to large scale computations. Our approach is conceptually different in that instead of starting with legacy models of computation and trying to adapt them to large scale systems (bottom-up approach), we propose a computational model designed to work with an arbitrarily large number of entities, and we work our way down (top-bottom approach).

Our approach is inspired by the organization of complex systems. Nature provides numerous examples of the emergence of complex patterns derived from the interactions of millions of organisms that organize themselves in an autonomous,

<sup>\*</sup>The work was done while pursuing a Ph.D. at The Ohio State University.

adaptive way by following relatively simple behavioral rules. In order to apply this approach to the task of organizing computation over large complex systems, a large computation must be broken into small self-contained chunks, each capable of expressing autonomous behavior in its interaction with other chunks.

Our approach is to encapsulate computation and behavior into mobile agents, which deliver the computation to available machines. These mobile agents then communicate with one another and organize themselves in order to use the resources effectively. The centrality of local behavior in our systems means that only a minimal infrastructure is needed, providing very little functionality beyond sandboxing and detection of idle cycles, contrarily to prevailing current approaches [5].

The notion that complex systems can be organized according to local rules is not new. Montresor et al. [17] showed how an ant algorithm could be used to solve the problem of dispersing tasks uniformly over a network. Similarly, the RIP routing table update protocol uses simple local rules that result in good overall routing behavior. Other examples include autonomous grid scheduling protocols [18] and peer-to-peer file sharing networks [19], [20].

#### A. The Big Picture

We envision a system where every node is capable of contributing resources for ongoing computations, and starting its own arbitrarily large computation. Once an application is started at a node, for example the user's laptop, other nodes are called in to contribute resources. Computation organizes itself on the available nodes according to a pattern that emerges from their point-to-point interactions.

In the simplest case, this pattern is an overlay tree rooted at the starting node; in the case of a data intensive application, the tree can be rooted at one or more separate, presumably wellconnected machines at a supercomputer center. More complex patterns can be developed as required by the applications requirements, either by using different topologies than the tree, and/or by having multiple overlay networks each specialized for a different task. The important point is that this flexibility is achieved because these patterns are not built into the system, but they emerge from the autonomous behavior of its parts.

Only minimal support software is required on each node, since most of the scheduling infrastructure is encapsulated along with the application code inside an agent. In our experiments we only deployed a JVM and a mobile agent environment on each node. The scheduling framework is provided as a library that a developer may adapt to an application by specifying properties that are application-specific.

In our system, the only knowledge each agent relies upon is what it can derive from its interaction with its neighbor and with the environment, plus an initial "friends" list needed to bootstrap the system. The nature of the information required for successful operation and the way to get it is application dependent and can be customized. For example for our first (data-intensive) application, both neighbor computing rate and communication bandwidth of the intervening link were important, and this information was obtained using feedback from the ongoing computation.

In summary, our approach relies on the flexibility of designing a behavior that implicitly defines many of the global aspects of a distributed computation, and explicitly defines local tasks. Almost all of the relevant design issues of the computations are solved in code that is part of the application, requiring a very thin, uniform infrastructure. The reliance of the computation on only local interactions defines a system which is inherently adaptive and scalable.

The main contribution of this paper is a generalization of the scheduling mechanisms of the Organic Grid [21]. Previously we studied the scheduling aspects for an independent task application, where the agents carried a BLAST executable. In this paper, we demonstrate that our framework is flexible enough to be applied to an application with a synchronous communication pattern. We use Cannon's matrix multiplication — an application usually considered challenging for running on a grid — as an example for demonstrating the flexibility of our approach.

#### II. BACKGROUND AND RELATED WORK

#### A. Peer-to-Peer and Internet Computing

The goal of utilizing the CPU cycles of idle machines was first realized by the Worm project [22] at Xerox PARC. Further progress was made by academic projects such as Condor [11]. The growth of the Internet made large-scale efforts like GIMPS [6], SETI@home [7] and folding@home [9] feasible. Recently, commercial solutions such as Entropia [10] and United Devices [23] have also been developed.

The idea of combining Internet and peer-to-peer computing is attractive because of the potential for almost unlimited computational power, low cost, ease and universality of access — the dream of a true Computational Grid. Among the technical challenges posed by such an architecture, scheduling is one of the most formidable — how to organize computation on a highly dynamic system at a planetary scale while relying on a negligible amount of knowledge about its state.

#### B. Scheduling

Decentralized scheduling is a field that has recently attracted considerable attention. Two-level scheduling schemes have been considered [24], [25], but these are not scalable enough for the Internet. In the scheduling heuristic described by Leangsuksun et al. [26], every machine attempts to map tasks on to itself as well as its K best neighbors. This appears to require that each machine have an estimate of the execution time of subtasks on each of its neighbors, as well as of the bandwidth of the links to these other machines. It is not clear that their scheme is practical in large-scale and dynamic environments.

G-Commerce was a study of dynamic resource allocation on the Grid in terms of computational market economies in which applications must buy resources at a market price influenced by demand [27]. While conceptually decentralized, if implemented this scheme would require the equivalent of centralized commodity markets (or banks, auction houses, etc.) where offer and demand meet, and commodity prices can be determined.

Recently, a new autonomous and decentralized approach to scheduling has been proposed to address specifically the needs of large grid and peer-to-peer platforms. In this bandwidth-centric protocol, the computation is organized around a tree-structured overlay network with the origin of the tasks at the root [18]. Each node in the system sends tasks to and receives results from its K best neighbors, according to bandwidth constraints. One shortcoming of this scheme is that the structure of the tree, and consequently the performance of the system, depends completely on the initial structure of the overlay network. This lack of dynamism is bound to affect the performance of the scheme and might also limit the number of machines that can participate in a computation.

#### C. Self-Organization of Complex Systems

The organization of many complex biological and social systems has been explained in terms of the aggregations of a large number of autonomous entities that behave according to simple rules. According to this theory, complicated patterns can emerge from the interplay of many agents - despite the simplicity of the rules [28], [29]. The existence of this mechanism, often referred to as emergence, has been proposed to explain patterns such as shell motifs, animal coats, neural structures, and social behavior. In particular, certain complex behaviors of social insects such as ants and bees have been studied in detail, and their applications to the solution of specific computer science problems has been proposed [17], [30]. In a departure from the methodological approach followed in previous projects, we did not try to accurately reproduce a naturally occurring behavior. Rather, we started with a problem and then designed a completely artificial behavior that would result in a satisfactory solution to it.

Our work was inspired by a particular version of the emergence principle called Local Activation, Long-range Inhibition (LALI) [31]. The LALI rule is based on two types of interactions: a positive, reinforcing one that works over a short range, and a negative, destructive one that works over longer distances. We retain the LALI principle but in a different form: we use a definition of distance which is based on a performance-based metric. Nodes are initially recruited using a "friends list" (a list of some other peers on the network) in a way that is completely oblivious of distance, therefore propagating computation on distant nodes with same probability as close ones. During the course of the computation agents behavior encourages the propagation of computation among well-connected nodes while discouraging the inclusion of distant (i.e. less responsive) agents.

#### **III.** APPLICATIONS

In previous research we have demonstrated how to apply our decentralized approach to organizing computation to a class of applications that is commonly used in grid scheduling research, namely an *independent task application* (or ITA) [21],

The specific application we used was BLAST, a popular sequence alignment tool.

For an ITA, the computation spreads out from its source in the form of a tree. The source distributes the data in the form of computational subtasks that flow down the tree; results flow towards the root. This same tree structure was used as the overlay network for making scheduling decisions. The tree is continuously restructured during the execution of the application, such that high-throughput nodes are always near the root.

In general, there could be separate overlay networks: for data distribution, for scheduling, and for communication between subtasks. In the case of an ITA, there is no communication between subtasks while the overlay trees for data distribution and scheduling overlap.

The data distribution and communication overlay networks are entirely application specific. On the other hand, the mechanisms for restructuring the scheduling overlay tree can be adapted to a wide variety of applications. There are two key aspects that determine the scheduling behavior: The cost metric used for measuring the performance of individual nodes determines which nodes are moved up or down the tree, whereas the width of the tree is constrained by resource availability. Both of these aspects are again specific to the application.

We have factored out the scheduling mechanism into an object-oriented framework, which an application can extend by providing application-specific metrics and resource constraints.

In order to demonstrate the generality of the autonomic approach and the flexibility of the Organic Grid scheduling framework, we selected an application at the opposite end of the spectrum, characterized by a highly regular and synchronous pattern of communication — Cannon's matrix multiplication algorithm [32]. This application employs three different overlay networks: a star topology for data distribution, a torus for the communication between subtasks, and the tree overlay of the scheduling framework. The metric used for restructuring the tree was the time to multiply two matrix tiles. While for the ITA the resource constraint was the communication bandwidth of the root, for the Cannon application it was the number of machines that belong to the torus.

#### IV. SCHEDULING

ITAs easily lend themselves to purely decentralized scheduling over the Organic Grid. However, running Cannon's matrix multiplication algorithm on a desktop grid reveals one point at which centralization is needed: the matrix multiplication stages should begin only after a grid of k ( $k = p \times p$ ) machines is available for computation; a central entity is necessary to count the number of nodes that have been recruited by the computation and to signal the start of the matrix multiplication.

#### A. Overlay Networks

Our systems are designed to operate on large-scale unstructured networks, assuming no knowledge of machine configurations, connection bandwidths, network topology etc. The only assumption we rely upon is that a "friends list" is available initially on each node to prime the system; research has been conducted on constructing such lists for peer-to-peer filesharing [19], [33] and the problem will not be addressed in this paper.

We selected a tree-structured overlay network as the desirable pattern of execution in our previous work [21], [34]. Mobile agents spread out over a desktop grid and formed a tree overlay. The tree restructured itself continuously while computation was in progress, so as to adjust to the performance of the individual nodes and bring high-performance nodes close to the root.

Nodes involved in a Cannon matrix multiplication are organized as a torus. The behavior of the Organic Grid's agents was augmented with matrix multiplication logic, including that for torus formation and maintenance. Of the n nodes recruited by the overlay tree, k were involved in the matrix multiplication. The system thus contained two overlay networks: a tree of all n nodes, and a torus composed of k of these nodes.

#### B. Basic Implementation

A user decides to use a desktop grid to multiply two matrices, A and B, to produce a result matrix, C. These matrices may be located at a central location (forming a star), or distributed or replicated across several remote data servers. He/she also decides on the size of tiles the matrices will be divided into. Based on the size of the matrices and tiles, the user can determine the number of machines, k, required to multiply the matrices.

The user starts up an agent environment on his/her machine, and creates two agents: a *distribution agent*, which is also the central entity that will signal the beginning of the multiplication, and a computation agent. The computation agent registers with the distribution agent and obtains a position on the agent grid, before reading one tile each of the A and B matrices from a data server.

Whenever other machines on the desktop grid become idle, they send requests to a list of URLs (friends), where a URL consists of an IP address and port number. If such a request arrives at a machine that is running the computation agent, the agent creates a clone of itself and dispatches the clone to the idle machine. On arrival, the clone also registers with the distribution agent, obtains a position on the agent grid, and reads its own A and B tiles. The topology of the resulting overlay network is a tree with the user's machine at the root node.

When the distribution agent has been contacted by k computation agents, it forms a torus with p machines along each dimension, where  $p = \sqrt{k}$ . Each computation agent is sent a *start* message to inform it of its left and upper neighbors. These connections to left and upper neighbors form the torus overlay network. Also included in the start messages are the addresses of the nodes to which tiles should be sent during the initialization phase of the algorithm. Phase one of the algorithm is the initialization phase, where nodes send and receive A and B tiles to and from each other. Different threads within each agent are started up to carry out these operations. As soon as a node has obtained the A and B tiles, it begins phase two to actually multiply the matrices.

As described in Figure 1, a node needs five buffers to carry out its operations. currentATile and currentBTile, hold the tiles that are to be multiplied during the current computation stage, while nextATile and nextBTile hold the tiles that were prefetched and will be used during the next stage. The result is stored in resultCTile.

```
for all i = 1 : p - 1
    currentATile = nextATile
    currentBTile = nextBTile
    /* fi ve concurrent operations */
    (send currentATile to leftNeighbour) ||
    (send currentBTile to upperNeighbour) ||
    (receive nextATile from rightNeighbour) ||
    (receive nextBTile from lowerNeighbour) ||
    (multiply currentATile and currentBTile,
        store result in resultCTile)
```

multiply currentATile and currentBTile, store result in resultCTile

```
Fig. 1. Matrix Multiplication Phase
```

#### C. Adaptive Tree

Unlike most dedicated clusters, desktop grids could contain a set of heterogeneous machines of varying configurations and performance. The distribution agent will create a torus overlay network of the first k machines it finds. The tree overlay network may spread out to cover a much larger number of nodes, n, but only k of them will be part of the torus. The (n-k) extra nodes might include faster machines than those in the torus. The application will benefit from a selection of the k best machines.

Each node has some active children, and some potential children. The active children are ranked on the basis of an application-specific performance metric. The ranking is a reflection of the performance of the entire subtree with the child node at its root. Potential children are those that have not sent any results. If one of them does and performs better than an active child, it replaces that child in the list of active children.

A node periodically informs its parent about its bestperforming child. The parent checks whether the grandchild was its child in the recent past. If not, it is willing to consider the grandchild and makes it a potential child instead. The node then instructs its child to contact its grandparent directly.

In this manner, the tree overlay network dynamically adjusts to changing conditions so as to maximize application performance. Each node continuously receives feedback from its children and attempts to propagate its fastest child up the tree. Slow children, on the other hand, are demoted towards the leaves.

In the case of the Cannon application, tree nodes rank their children on the basis of the time required for the last t tile multiplications. This is a a reasonable metric because we assume that computation dominates communication. The (n-k) tree nodes that are not in the torus carry out dummy tile multiplications so that they can be evaluated by their parents.

#### D. Role Reversal

The overlay tree contains k regular nodes that are in the torus, and (n - k) extra nodes. As the tree structure changes dynamically, fast, extra nodes get pushed up the tree. When one of these becomes the parent of a slow, regular node, it recognizes that it should be in the torus instead of its slow child. The parent, f, initiates a role reversal with the child, c.

At the end of its current tile multiplication stage, c informs the nodes to its right and bottom on the torus that they should contact f in future. c transfers its own tiles to f, so that fseamlessly replaces it in the torus. c is now an extra node. Thus, application performance is maximized by including the fastest tree nodes in the torus.

#### E. Fault Tolerance

A desktop grid is more prone to failure than a reliable dedicated cluster. We focus on the problem of crash faults in this paper. As mentioned previously, a tree overlay network of n nodes is constructed. k of these are part of a torus, and the remaining (n - k) nodes function as spares.

1) Fault Tolerance on Tree: If the parent of a node were to become inaccessible due to machine or link failures, the node and its own descendants would be disconnected from the tree. A node must be able to contact its parent's ancestors if necessary. Every node keeps a list of a of its ancestors. This list is updated every time its parent sends it a message.

A child sends a message to its parent — the *a*-th node in its ancestor-list. If it unable to contact the parent, it sends a message to the (a-1)-th node in that list. This goes on until an ancestor responds to this node's request. The ancestor becomes the parent of the current node and normal operation resumes. If a node's ancestor-list goes down to size 0, the computation agent on that node self-destructs and a stationary agent begins to send out requests for work to a list of friends.

2) Fault Tolerance on Torus: Fault tolerance is a much more difficult problem for the torus because a failure will cause the entire distributed computation to stall. We define the requirements of a failure detection and recovery mechanism as: i) detect failure, ii) find replacement node, iii) insert replacement at correct position in torus, iv) provide replacement with the state necessary to continue predecessor's computation, v) provide replacement with the information needed to recompute tiles lost to the crash.

A fundamental aspect of our fault tolerance algorithm for the torus is that every torus node knows who its left neighbor is at all times. Nodes take responsibility for detecting crashes to their immediate left and for replacing the crashed nodes. A crash is detected when one node, r, attempts to contact the node to its left and finds that it is unable to do so.

The rest of the system system does not stall while failed nodes are being replaced. Instead, a node will timeout if it has not received A or B tiles from its right or bottom neighbors, and the node will read the necessary tiles directly from a data server.

Spare nodes periodically publish their availability to information servers. r queries one of these servers which responds with the URL of machine l. r contacts l and gives it three necessary pieces of information: l's position on the torus, the matrix multiplication stage that r — and hence l — is on, and the URL of l's neighbors. l then reads its A and B tiles from the data servers.

The matrix multiplication stages then proceed as described before. When the stages have been completed, the nodes write their C tiles to the appropriate data server. Nodes that were inserted as replacements now need to compute the state that was lost due to their predecessor's crash. They do this by reading the necessary A and B tiles from the data servers, multiplying the tiles, and writing the complete C tiles back to the repositories.

The failure detection and recovery algorithm makes two assumptions:

- Enough extra nodes are present to act as spares throughout the duration of the computation. The number of failures that the application can tolerate is the same as the number of extra machines: (n - k). Since it is the distribution agent that signals the start of the computation, it is easy for it to postpone this signaling until a large number of extra machines have been recruited by the application. The overlay tree can also keep growing, even after the matrix multiplication has begun. This increases the number of failures that can be tolerated, as well as the probability of the application finding high-performance machines.
- Five of the replacement's new neighbors to its right, top-right, top, top-left and left are running when the replacement node is inserted, so that the new node can discover its top and left neighbors before computation proceeds. This restriction may be removed by requiring that each node periodically publish its torus position and URL. This information could be published to multiple servers and even the distribution agent itself. New additions to the torus can query these servers and discover their left and top neighbors. The interval at which this publishing occurs needs to be set carefully so that the time for which the computation stalls is minimized.

#### V. MEASUREMENTS

Three aspects of the Organic Grid implementation of Cannon's matrix multiplication were sought to be evaluated: i) performance and scalability, ii) fault-tolerance and iii) decentralized selection of compute nodes.

A good evaluation of this application required tight control over the experimental parameters. The experiments were therefore performed on a Beowulf cluster of homogeneous Linux machines, each with dual AMD Athlon MP processors (1.533 GHz) and 2 GB of memory. When necessary, artificial delays were introduced to simulate a heterogeneous environment. The

Parameter Name	Parameter Value
Maximum children	2
Maximum potential children	2
Feedback from children	Off
Child-propagation	Off

TABLE I	
---------	--

AGENT BEHAVIOR, WITHOUT ADAPTATION

Parameter Name	Parameter Value
Maximum children	2
Maximum potential children	2
Result-burst	Average of last 2
	tile multiplications
Number of subtasks	0
requested	
Child-propagation	On

TABLE II Agent Behavior, With Adaptation

Matrix	Single Agent		MatrixSingle Agent $2 \times 2$ Agent Grid		t Grid
Size	Tile	Time	Tile	Time	Speedup
(MB)	(MB)	(sec)	(MB)	(sec)	
1	1	75	0.25	22	3.4
4	4	846	1	225	3.8
16	16	14029	4	2535	5.5

TABLE III RUNNING TIME ON 1 AND 4 MACHINES, 16 ROUNDS

accuracy of the experiments was improved by multiplying the matrices 16 times instead of just once.

#### A. Scalability

We performed a scalability evaluation by running the application on various sizes of tori and matrices. The tree adaptation mechanism was disabled in order to eliminate its effect on the experiments. The agent behavior has been described in Table I.

Tables III and IV, and Figure 3 present a comparison of the running times of 16 rounds of matrix multiplications on tori with 1, 2 and 4 agents along each dimension.

Superlinear speedups are observed with larger numbers of nodes because of the reduction in cache effects with a decrease in the size of the tiles stored at each machine. A better scalability evaluation was carried out by using tiling on single agents as well. These results have been summarized in Tables V and VI, and Figures 4 and 5.

#### B. Adaptive Tree Mechanism

We then made use of the adaptive tree mechanism to select the best available machines for the torus in a decentralized manner. The behavior of each agent was as in Table II. The feedback sent by each child to its parent was the time taken by the child to complete its two previous tile multiplications.

We experimented with a desktop grid of 20 agents in Figure 2. These 20 agents then formed a tree overlay network, of which the first 16 to contact the distribution agent were

Matrix	Single Agent		ix Single Agent $4 \times 4$ Agent Grid		Grid
Size	Tile	Time	Tile	Time	Speedup
(MB)	(MB)	(sec)	(MB)	(sec)	
1	1	75	0.0625	34	2.2
4	4	846	0.25	43	19.7
16	16	14029	1	454	30.9

 TABLE IV

 RUNNING TIME ON 1 AND 16 MACHINES, 16 ROUNDS

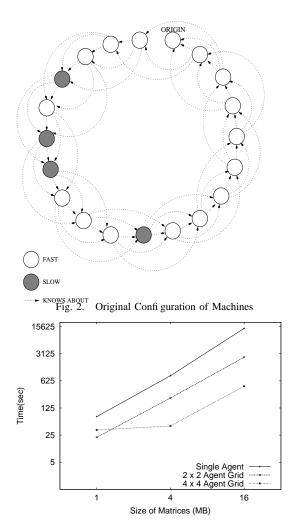


Fig. 3. Running Time on 1, 4 and 16 Machines, 16 Rounds

included in a torus with 4 agents along each dimension; the remaining agents acted as extras in case any faults occurred. The initial tree and torus can be seen in Figures 6 and 7 with 4 slow nodes in the torus and 4 extra, fast nodes.

The structure of the tree continually changed and the highperformance nodes were pushed up towards the root. When a fast, extra node found that one of its children was slower than itself and part of the torus, it initiated a swap of roles. Figure 8 shows the tree before the first swap, with the nodes to be swapped having been circled. The effect of this swap on the torus is shown in Figure 9.

Matrix	Single Agent		Agent $2 \times 2$ Agent Grid		
Size	Tile	Time	Tile	Time	Speedup
(MB)	(MB)	(sec)	(MB)	(sec)	
1	0.25	52	0.25	22	2.4
4	1	708	1	225	3.2
16	4	8039	4	2535	3.2

TABLE V Comparison of Running Time on 1 and 4 Machines, 16 Rounds, Tiling for 1 Machine

Matrix Single A		Single Agent		4 Agent	Grid
Size (MB)	Tile (MB)	Time (sec)	Tile (MB)	Time (sec)	Speedup
1	0.0625	45	0.0625	34	1.3
4	0.25	425	0.25	43	9.8
16	1	7409	1	454	16.3

TABLE VI Comparison of Running Time on 1 and 16 Machines, 16 Rounds, Tiling for 1 Machine

Similarly, the topology of the tree and the torus before and after the remaining swaps are in Figures 10, 11, 12 and 13.

Each matrix multiplication on the 4x4 agent grid had 4 tile multiplication stages; our experiment consisted of 16 rounds — 64 stages. A tile multiplication took 7 sec. on a fast node and 14 sec. on a slow one. Table IX presents the average execution time of these stages. This began at 10 sec., then increased to 13 sec. before the first swap took place. The fast nodes were inserted into the torus on stages 4, 6 and 43. Once the slow nodes had been swapped out, the system required 4 rounds until all the 16 agents sped up and reached high steadystate performance. The effect of this on overall running time can be seen in Table VII.

Similar results were obtained for an experiment that used a torus with 2 nodes along each dimension. The results are in Table X.

While the adaptive tree mechanism undoubtedly results in a performance improvement in the presence of highperformance extra nodes, it also introduces some overhead when no such extra nodes are present. Nodes still provide feedback to their parents who, in turn, rank their children and propagate the best ones. We first ran the Cannon application without any extra nodes present, and then disabled the adaptive tree mechanism for a second set of experiments. The overhead of this mechanism was negligible, as can be seen in Tables XI and XII.

#### C. Fault-Tolerance

We introduce crash failures by bringing down some machines during application execution. We were interested in observing the amount of time that the system would stall in the presence of failures. Different numbers of failures were introduced at different positions on the torus. When multiple

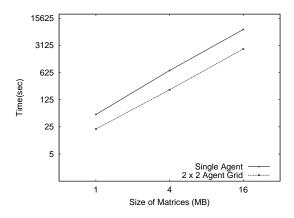


Fig. 4. Running Time on 1 and 4 Machines, 16 Rounds, Tiling for 1 Machine

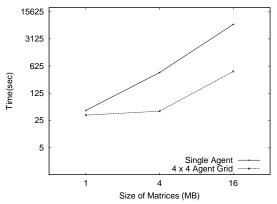


Fig. 5. Running Time on 1 and 16 Machines, 16 Rounds, Tiling for 1 Machine

Slow Nodes	Extra Nodes	Time (sec)
4	0	898
0	0	462
4	4	759

 TABLE VII

 RUNNING TIME OF 16 ROUNDS ON 4x4 GRID, 16MB MATRIX,

1MB TILES, ADAPTIVE TREE

Slow Nodes	Extra Nodes	Time (sec)
2	0	417
0	0	226
2	2	343

TABLE VIII Running Time of 16 Rounds on 2x2 Grid, 4MB Matrix, 1MB Tiles, Adaptive Tree

nodes on the same column crash, they are replaced in parallel. The replacements for crashes on a diagonal occur sequentially.

The system recovers rapidly from failures on the same column and diagonal, as can be seen in Table XIII. For a small number of crashes (1 or 2), there is little difference in the penalty of crashes on columns or diagonals. This difference increases for 3 crashes, and we expect it to increase further

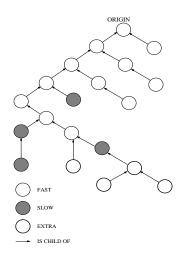


Fig. 6. Original Tree Overlay

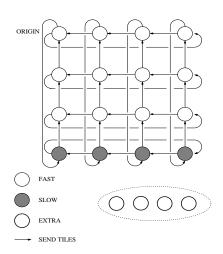


Fig. 7. Original Torus Overlay

for larger numbers of crashes on larger tori.

#### VI. CONCLUSIONS AND FUTURE WORK

We have designed a desktop grid in which mobile agents are used to deliver applications to idle machines. The agents also contain a scheduling algorithm that decides which task to run on which machine. Using simple scheduling rules in each agent, a tree-structured overlay network is formed and restructured dynamically, such that well performing nodes are brought closer to important resources, thus improving the performance of the overall system.

Previously, we had experimented with scheduling an independent task application (a BLAST executable) on the Organic Grid [21]. We have demonstrated that our scheduling scheme is also applicable to applications in which individual nodes need to communicate by scheduling a Cannon-style matrix multiplication application.

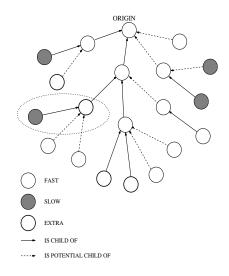


Fig. 8. Tree Overlay Before First Swap

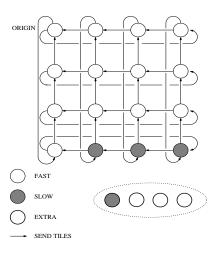


Fig. 9. Torus Overlay After First Swap

Because of the unpredictability of a desktop grid, the scheduler does not have any a priori knowledge of the capabilities of the machines or the network connections. For restructuring the overlay network, the scheduler relies on measurements of the performance of the individual nodes and makes scheduling decisions using application-specific cost functions. In the case of BLAST, where the data was propagated along the same overlay tree, nodes with higher throughput were moved closer to the root to minimize congestion. In the case of the Cannon algorithm, where the data came from a separate data center, the fastest nodes were moved closer to the root, to prevent individual slow nodes from slowing down the entire application.

In the near future we plan to harness the computing power of idle machines by running the agent platform inside a screen saver. Since computing resources can become unavailable (e.g., if a user wiggles the mouse to terminate the screen saver), we are planning to extend our scheduling cost functions

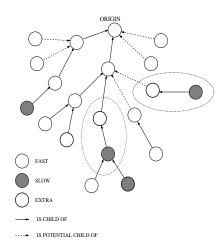


Fig. 10. Tree Overlay Before Second And Third Swaps

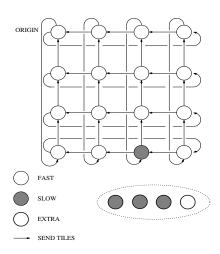


Fig. 11. Torus Overlay After Second And Third Swaps

appropriately to allow agents to migrate a running computation, while continuing the communication with other agents.

We are also planning to investigate combinations of distributed, zero-knowledge scheduling with more centralized scheduling schemes to improve the performance for parts of the grid with known machine characteristics. Similar as in networking, where decentralized routing table update protocols such as RIP coexist with more centralized protocols such as OSPF, we envision a grid in which a decentralized scheduler would be used for unpredictable desktop machines, while centralized schedulers would be used for, say, a Globus host.

#### ACKNOWLEDGMENTS

This work was partially supported by the Ohio Supercomputer Center grants PAS0036-1 and PAS0121-1.

#### REFERENCES

 A. S. Grimshaw and W. A. Wulf, 'The Legion vision of a worldwide virtual computer," *Comm. of the ACM*, vol. 40, no. 1, Jan. 1997.

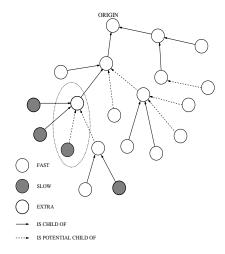


Fig. 12. Tree Overlay Before Fourth Swap

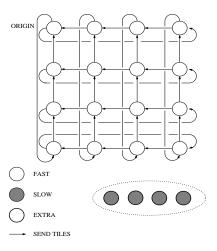


Fig. 13. Torus Overlay After Fourth Swap

- [2] F. Berman, R. Wolski, H. Casanova, W. Cirne, H. Dail, M. Faerman, S. Figueira, J. Hayes, G. Obertelli, J. Schopf, G. Shao, S. Smallen, N. Spring, A. Su, and D. Zagorodnov, "Adaptive computing on the grid using AppLeS," *IEEE Transactions on Parallel and Distributed Systems*, vol. 14, no. 4, pp. 369–382, 2003.
- [3] D. Abramson, J. Giddy, and L. Kotler, 'High performance parametric modeling with Nimrod/G: Killer application for the global grid?" in *Proc. Intl. Parallel and Distributed Processing Symp.*, May 2000, pp. 520–528.
- [4] I. Taylor, M. Shields, and I. Wang, *Grid Resource Management*. Kluwer, June 2003, ch. 1 - Resource Management of Triana P2P Services.
- [5] J. Frey, T. Tannenbaum, I. Foster, M. Livny, and S. Tuecke, 'Condor-G: A computation management agent for multi-institutional grids," in *Proc. IEEE Symp. on High Performance Distributed Computing (HPDC)*, San Francisco, CA, August 2001, pp. 7–9.
- [6] G. Woltman. [Online]. Available: http://www.mersenne.org/prime.htm
- [7] SETI@home. [Online]. Available: http://setiathome.ssl.berkeley.edu
- [8] Berkeley Open Infrastructure for Network Computing (BOINC). [Online]. Available: http://boinc.berkeley.edu/
- [9] folding@home. [Online]. Available: http://folding.stanford.edu
- [10] A. A. Chien, B. Calder, S. Elbert, and K. Bhatia, 'Entropia: architecture and performance of an enterprise desktop grid system," *J. Parallel and Distributed Computing*, vol. 63, no. 5, pp. 597–610, 2003.

Stage	Swap position on Torus	Avg. Tile Mult. Time (sec)
1.0	on totus	
1–3	-	10
4	12	13
5	-	15
6	13,15	15
7–42	-	14
43	14	14
44–47	-	13
48-64	-	7

#### TABLE IX

Performance at Different Stages of Experiment, 4x4

Agent Grid

Stage	Swap position on Torus	Avg. Tile Mult. Time (sec)
1–5	-	12
6	2	15
7–14	-	13
15	3	14
16-17	-	19
18-32	-	7

### TABLE X

Performance at Different Stages of Experiment, 2x2 Agent Grid

1	No Adaptation			A	Adaptation	
	Slow Nodes	Extra Nodes	Time (sec)	Slow Nodes	Extra Nodes	Time (sec)
1	4	0	898	4	0	899
1	0	0	454	0	0	462

#### TABLE XI

## Overhead of Adaptive Tree, 16 Rounds, 4x4 Grid, 16MB Matrix, 1MB Tiles

- [11] M. Litzkow, M. Livny, and M. Mutka, "Condor a hunter of idle workstations," in *Proceedings of the 8th International Conference of Distributed Computing Systems*, June 1988.
- [12] M. Maheswaran, S. Ali, H. J. Siegel, D. A. Hensgen, and R. F. Freund, "Dynamic matching and scheduling of a class of independent tasks onto heterogeneous computing systems," in *Proceedings of the 8th Heterogeneous Computing Workshop*, Apr. 1999, pp. 30–44.
- [13] E. Heymann, M. A. Senar, E. Luque, and M. Livny, "Adaptive scheduling for master-worker applications on the computational grid," in *Proc.* of the First Intl. Workshop on Grid Computing, 2000, pp. 214–227.
- [14] T. Kindberg, A. Sahiner, and Y. Paker, "Adaptive Parallelism under Equus," in *Proceedings of the 2nd International Workshop on Config*urable Distributed Systems, Mar. 1994, pp. 172–184.
- [15] D. Buaklee, G. Tracy, M. K. Vernon, and S. Wright, 'Near-optimal adaptive control of a large grid application," in *Proceedings of the International Conference on Supercomputing*, June 2002.
- [16] N. T. Karonis, B. Toonen, and I. Foster, 'MPICH-G2: A grid-enabled implementation of the message passing interface," *Journal of Parallel* and Distributed Computing, vol. 63, no. 5, pp. 551–563, 2003.
- [17] A. Montresor, H. Meling, and O. Babaoglu, "Messor: Load-balancing through a swarm of autonomous agents," in *Proceedings of 1st Workshop* on Agent and Peer-to-Peer Systems, July 2002.
- [18] B. Kreaseck, L. Carter, H. Casanova, and J. Ferrante, "Autonomous protocols for bandwidth-centric scheduling of independent-task applications," in *Proceedings of the International Parallel and Distributed Processing Symposium*, Apr. 2003, pp. 23–25.
- [19] Gnutella. [Online]. Available: http://www.gnutella.com

No Adaptation			Adaptation		
Slow	Extra	Time	Slow	Extra	Time
Nodes	Nodes	(sec)	Nodes	Nodes	(sec)
2	0	413	2	0	417
0	0	225	0	0	226

TABLE XII

OVERHEAD OF ADAPTIVE TREE, 16 ROUNDS, 2X2 GRID, 4MB MATRIX, 1MB TILES

No. of Failures	Failures of	on Column	Failures on Diagonal	
	Positions	Time (sec)	Positions	Time (sec)
0	-	454	-	454
1	5	466	5	466
2	5, 9	479	6, 9	464
3	5, 9, 13	486	6, 9, 12	540

#### TABLE XIII

RUNNING TIME OF 16 ROUNDS ON 4X4 GRID, 16MB MATRIX, 1MB TILES

- [20] I. Stoica, R. Morris, D. Karger, M. F. Kaashoek, and H. Balakrishnan, 'Chord: A scalable peer-to-peer lookup service for internet applications," in *Conf. on Applications, Technologies, Architectures, and Protocols for Computer Communications*, San Diego, CA, 2001, pp. 149–160.
- [21] A. J. Chakravarti, G. Baumgartner, and M. Lauria, 'The Organic Grid: Self-organizing computation on a peer-to-peer network,' in *Proceedings* of the International Conference on Autonomic Computing. IEEE Computer Society, May 2004, pp. 96–103.
- [22] J. A. H. John F. Shoch, "The Worm" programs early experience with a distributed computation," *Comm. of the ACM*, vol. 25, no. 3, Mar. 1982.
- [23] U. Devices. [Online]. Available: http://www.ud.com
- [24] H. James, K. Hawick, and P. Coddington, 'Scheduling independent tasks on metacomputing systems," in *Proceedings of Parallel and Distributed Computing Systems*, Aug. 1999.
- [25] J. Santoso, G. D. van Albada, B. A. A. Nazief, and P. M. A. Sloot, "Hierarchical job scheduling for clusters of workstations," in *Proc. Conf. Advanced School for Computing and Imaging*, June 2000, pp. 99–105.
- [26] C. Leangsuksun, J. Potter, and S. Scott, 'Dynamic task mapping algorithms for a distributed heterogeneous computing environment," in *Proc. Heterogeneous Computing Workshop*, Apr. 1995, pp. 30–34.
- [27] R. Wolski, J. Plank, J. Brevik, and T. Bryan, "Analyzing market-based resource allocation strategies for the computational grid," *Intl. J. of Highperformance Computing Applications*, vol. 15, no. 3, 2001.
- [28] A. Turing, "The chemical basis of morphogenesis," in *Philos. Trans. R. Soc. London*, vol. 237, no. B, 1952, pp. 37–72.
- [29] A. Gierer and H. Meinhardt, "A theory of biological pattern formation," in *Kybernetik*, no. 12, 1972, pp. 30–39.
- [30] E. Bonabeau, M. Dorigo, and G. Theraulaz, *Swarm Intelligence: From Natural to Artificial Systems*. Oxford University Press, Santa Fe Institute Studies in the Sciences of Complexity, 1999.
- [31] G. Theraulaz, E. Bonabeau, S. C. Nicolis, R. V. Sol, V. Fourcassi, S. Blanco, R. Fournier, J.-L. Joly, P. Fernndez, A. Grimal, P. Dalle, and J.-L. Deneubourg, 'Spatial patterns in ant colonies," in *PNAS*, vol. 99, no. 15, 2002, pp. 9645–9649.
- [32] L. Cannon, "A cellular computer to implement the kalman filter algorithm," Ph.D. dissertation, Montana State University, 1969.
- [33] S. Ratnasamy, P. Francis, M. Handley, R. Karp, and S. Shenker, "A scalable content addressable network," in *Proceedings of ACM SIG-COMM* '01, 2001.
- [34] A. J. Chakravarti, G. Baumgartner, and M. Lauria, "The Organic Grid: Self-organizing computation on a peer-to-peer network," Dept. of Computer and Information Science, The Ohio State University, Tech. Rep. OSU-CISRC-10/03-TR55, Oct. 2003.