1THz-Bandwidth Polarization-Diverse Optical Phase Conjugation of 10x114Gb/s DP-QPSK WDM Signals

M.F.C. Stephens*, M. Tan, I.D. Phillips, S. Sygletos, P. Harper, N.J. Doran Aston Institute of Photonic Technologies, Aston University, Aston Triangle, Birmingham B4 7ET, UK *m.stephens@aston.ac.uk

Abstract: Polarization diverse optical phase conjugation of a 1THz spectral-band 1.14Tb/s DP-QPSK WDM multiplex is demonstrated for the first time, showing a worst case Q² penalty of 0.9dB over all conjugate wavelengths, polarizations and OSNR.

OCIS codes: (060.4370) Nonlinear optics, fibers, (190.4380) Nonlinear optics, four-wave mixing, (070.5040) Phase conjugation

1. Introduction

The nonlinear process of optical phase conjugation (OPC), whereby the frequency spectrum of a signal is mirrored in real-time via creation of a conjugate, has historically been considered in telecoms for dispersion compensation via mid-span spectral inversion (MSSI) [1]. OPC nonlinear elements, typically operating via χ^2 or χ^3 susceptibility have ranged from discrete semiconductor optical amplifiers/lasers [2] to periodically poled lithium niobate crystals (PPLN) [3] and optical fibers such as highly nonlinear fiber (HNLF) [4]. More recently with DSP algorithms compensating for linear impairments in coherent receivers, OPC is being re-examined as a potentially efficient technique for parallel compensation of multichannel nonlinear transmission impairments [5].

A practical conjugator should offer input polarization diversity to avoid the need for precise polarization alignment of pump and signal, and hence must show compatibility with polarization multiplexed (PM) signals such as the semi-standardized dual-polarization (DP)-QPSK format. Polarization diversity can be realized by placing the nonlinear element in a loop, thus propagating orthogonal components of pump and signals bidirectionally [4]. For this technique to be cost effective it is important that the OPC operates over a wide spectral bandwidth to minimize the number of pump wavelengths/OPC bands required to cover the full transmission spectral bandwidth. Although impressive recent progress has been reported demonstrating conjugation of a narrowband (~150GHz) PM-OFDM 'superchannel' [6], there has been no demonstration of a wide bandwidth, polarization diverse WDM OPC with numerous PM signals and coherent detection. Our results demonstrate an OPC capable of conjugating >1THz optical bandwidth and for the first time conjugation of a 1.14Tb/s (10x114Gb/s) multiplex of DP-QPSK signals.

2. Experimental set-up

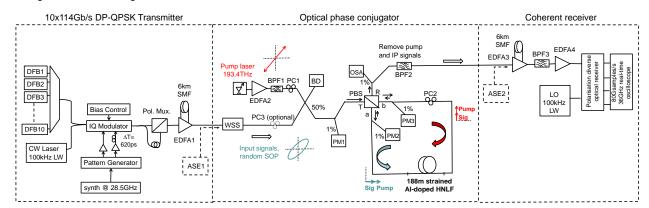


Figure 1: Experimental set-up of 1.14Tb/s DP-QPSK transmitter, conjugator and receiver

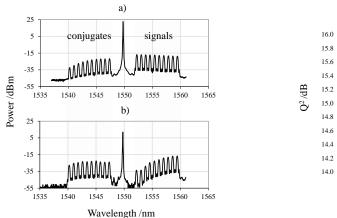
The experimental set-up is shown in Figure 1. Ten 100GHz-spaced DFB lasers ranging contiguously from 193.1THz (1552.12nm) to 192.2THz (1559.79nm) are multiplexed together and combined with a tunable 100kHz linewidth laser to act as "signal under test" during the measurement cycle whereby the appropriate DFB is switched off. The WDM multiplex is QPSK modulated using normal and inverted 28.5Gbaud/s, 2³¹-1 patterns with an 18bit relative delay to drive an IQ modulator, followed by a PM emulator with ~2ns delay between polarization states and optical amplification to 20dBm via EDFA1. The mid-stage of EDFA1 contains 6km of SSMF to give a further ~15bit decorrelation over the WDM band. A wavelength selective switch (~5dB IL) is used to remove out-of-band ASE and a polarization controller (PC3) optionally fitted to explore OPC polarization dependence. Pump light derived

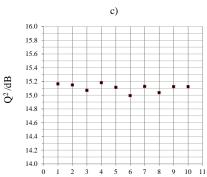
from a ~500kHz linewidth laser at 193.4THz (1550.1nm) is amplified (EDFA2) to ~40dBm, filtered by BPF1 (IL ~2dB, 3dB BW ~1nm) before combination with the signals via a 2x2 50% coupler. The unused arm of the coupler is terminated at beam dump BD. The guard-band between pump and signals is set at 300GHz (~2.4nm), and pump and signals coupled via the transmissive port T of a 2x2 polarization beam splitter (PBS) into a 188m bi-directional loop of HNLF optimized for the suppression of stimulated Brillouin scattering (SBS) [7]. The HNLF has a loss of 2.6dB and incorporates an Al-doped core and 100-1000g linear strain to obtain an SBS threshold of ~1W. Nonlinear coefficient is 6.9 (W.km)⁻¹ and λ_0 ranges from ~1552nm at 100g strain to ~1564nm at 1000g strain. Pump polarization is controlled via PC1 to be as close to 45° linear as possible by maximizing and equalizing the power measured on meters PM2 and PM3. No dithering of the pump signal is thus required for efficient OPC which is essential for minimization of performance penalties. Conjugation occurs when a pump component mixes with a signal component sharing the same polarization and direction around the loop to produce two sets of orthogonal conjugates per wavelength which are re-combined at the PBS, exiting at port R. The power and spectral shape of the conjugates at R is optimized using PC2 and ten conjugates produced from 193.7THz (1547.72nm) to 194.6THz (1540.56nm) which are filtered by BPF2. It should be noted that PC1 and PC2 are 'set-and-forget' polarization controllers and the setup can be left stably for many hours.

The receiver chain consists of amplifier EDFA3 containing 6km SSMF to un-disperse the conjugates, a 100GHz filter BPF4 followed by EDFA4 to provide +4dBm into a polarization diverse coherent receiver. The conjugate and a local oscillator (+10dBm) are mixed in a 90° optical hybrid before balanced detection and sampling via an 80GS/s, 36GHz scope. Data is processed off-line using standard MatlabTM DP-QPSK DSP, and performance characterized using Q²(dB) which is derived from the error vector magnitude and averaged over 10 x 57kSymbols.

3. Experimental process and results

Figures 2a) and 2b) show output spectra at port R for two settings of PC2 and for spectrally flat input signals. In 2a), PC2 is adjusted for maximum power per channel for the conjugates closest to the pump. In 2b), PC2 has been adjusted for overall conjugate flatness at the expense of conjugate power and spectral ripple on the original signals. This filtering effect is attributed to the Sagnac interferometric arrangement of the HNLF loop which alters the proportion of light (and hence OSNR) at particular wavelengths recombining through ports R and T of the PBS.





Polarization controller PC3 position

Figure 2: a) and b) show optical spectra at port R of PBS for two different loop polarizations after adjustment of PC2 c) Effect of input signal polarization on received Q^2 for ten different positions of PC3 for channel 193.7THz at 20dB OSNR

Optimum conjugate Q² is obtained across all wavelengths for an input signal power of +3dBm per channel measured at PC3, while the maximum pump power (+30dBm) in each direction around the HNLF provides maximum conjugate OSNR. Detailed characterization measurements will be presented at the conference.

Figure 2c) illustrates the robustness of the conjugator to changes in input polarization via a systematic rotation of PC3. For each position the average Q^2 of conjugate 193.7THz (1547.7nm) is plotted at 20dB OSNR - it can be seen that the variation in performance is small (std. dev. of 0.05dB for this sample) and within natural fluctuation levels.

Figures 3a) and 3b) illustrate the performance of the OPC as the OSNR is degraded by two different methods. In 3a), the OSNR is degraded <u>post-OPC</u> via noise source ASE2 and the effect on Q² compared with back-to-back transmitter-receiver measurements for all ten 114Gb/s conjugates. In 3b), the noise is added <u>pre-OPC</u> via ASE1 to examine the OSNR degradation imparted by the conjugator – in this way, OPC conversion efficiency is estimated for different input OSNR conditions.

Figure 3a) shows that the WDM conjugation process imparts an OSNR-dependent Q²-penalty on the conjugates

with respect to back-to-back, varying from a mean (across all wavelengths) of ~0.1dB (see inset of 3a) to a mean of

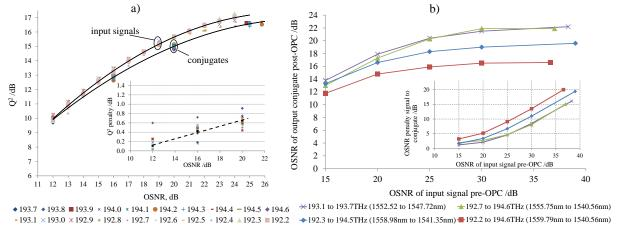


Figure 3: a) Q²(dB) vs OSNR (dB) for 10x114Gb/s back-to-back (solid black line mean trendline) and respective conjugates (dashed black line mean trendline). Inset shows Q² penalty at three OSNR values from same dataset b) Conjugate OSNR (dB) post-OPC vs input signal OSNR (dB) pre-OPC. Inset shows OSNR penalty (dB) vs input signal OSNR (dB) for a sample of four conjugates across the band

~0.65dB at 20dB OSNR. It is believed that this penalty derives from unwanted four wave mixing products appearing at conjugate wavelengths and from pump noise transfer and residual ASE. The reduced penalty at low OSNR offers potential for MSSI where the input OSNR to the conjugator will be low after transmission. The conjugate nearest the pump (193.7THz) consistently shows the largest penalty rising from 0.6dB at 12dB OSNR to ~0.9dB at 20dB. It is believed that this can be reduced by tighter ASE filtering after EDFA2.

The reduction in OSNR caused by conjugation is displayed in Figure 3b), and a plot of OSNR penalty vs input OSNR is shown in the inset for a subset of conjugates across the spectrum at fixed input signal and pump power. It can be seen that the OPC acts as a 'limiter' for high input OSNR, restricting maximum conjugate OSNR to ~22dB at 193.7THz for a high input OSNR of 38dB. Conversely for a degraded input OSNR of 15dB, this penalty is significantly reduced to a minimum of 1.2dB for 193.7THz (conjugate nearest pump) and a maximum of 3.2dB for 194.6THz (conjugate furthest from pump). It is expected that this will reduce further for lower input OSNR.

4. Conclusions

Polarization diverse optical phase conjugation of $10 \times 114 \text{Gb/s}$ 100 GHz-spaced DP-QPSK signals with coherent detection is demonstrated and characterized for the first time using a strained HNLF loop. At 11 Hz (~8nm) this represents a record spectral bandwidth for a fibre-based polarization diverse OPC band with >11 \text{Tb/s} capacity. An OSNR dependent Q^2 penalty is observed rising from an average (across all conjugate wavelengths) of 0.1 dB at 12 dB OSNR to 0.65 dB at 20 dB OSNR. Maximum penalty observed at any wavelength or OSNR is 0.9 dB for the conjugate adjacent the pump. Variation of conjugate Q^2 with input signal polarization is shown to be small ($\pm 0.1 \text{dB}$) providing robust operation over several hours. OSNR penalty (in vs out) is characterized and shown to fall for all conjugate wavelengths as input OSNR reduces offering significant potential for mid-span spectral inversion applications.

5. Acknowledgements

This work was funded by the UK EPSRC under grants EP/J017582/1 (UNLOC) and EP/J009709/2.

6. References

- [1] A Yariv et al, "Compensation for channel dispersion by nonlinear optical phase conjugation", Optics Letters, Vol. 4, No. 2, February 1979. [2] D Nesset, MFC Stephens, AE Kelly, C Gilbertas, J Reed, KA Williams, S Bouchoule, R Kashyap, AD Ellis and DG Moodie, "40 Gbit/s transmission over 186.6 km of installed fibre using mid-span spectral inversion for dispersion compensation", Vol.3, pp118-120, OFC 1999. [3] SL Jansen, D van den Borne, PM Krummrich, S Spalter, GD Khoe and H de Waardt, "Long-Haul DWDM transmission systems employing the control of the property of th
- optical phase conjugation", IEEE Journal of Selected Topics in Quantum Electronics, Vol. 12, No. 4, pp.505-520, July/August 2006. [4] S. Watanabe, S. Takeda, and T. Chikama, "Interband wavelength conversion of 320 Gb/s (32×10 Gb/s) WDM signal using a polarization insensitive fiber four-wave mixer," in Proc. ECOC'98, 1998, pp. 85–87.
- [5] P. Minzioni et al, "Optical Phase Conjugation for Dispersion and Nonlinearity Compensation in a 1600km, 42 Gb/s Quasi-Lossless System," Advances in Optical Sciences Congress, OSA Technical Digest NThA5
- [6] Monir Morshed, Liang B. Du, Benjamin Foo, Mark D. Pelusi, and A. J. Lowery, "Optical Phase Conjugation for Nonlinearity Compensation of 1.21-Tb/s Pol-Mux Coherent Optical OFDM", OECC 2013, Kyoto, Japan, July 2013.
- [7] Lars Grüner-Nielsen et al, "A silica based highly nonlinear fibre with improved threshold for stimulated Brillouin scattering", paper Tu.4.D3, ECOC 2010, 19-23 September 2010, Torino, Italy.