Modern Management based on Big Data II and Machine Learning and Intelligent Systems III A.J. Tallón-Ballesteros (Ed.) © 2021 The authors and IOS Press. This article is published online with Open Access by IOS Press and distributed under the terms

of the Creative Commons Attribution Non-Commercial License 4.0 (CC BY-NC 4.0). doi:10.3233/FAIA210273

The Study of Grading Method and Application Performance of Management Systems of Rural Potable Water Treatment Plants

Xinkai QIU^a, Cheng LU^{a,1}, Yinying ZHOU^b, Shuyang CHEN^c

^aZhejiang Institute of Hydraulics and Estuary (Zhejiang Institute of Marine Planning and Design), Hangzhou 310020, China

^bDivision of Hangzhou West Lake Aquatic Area Management, Hangzhou 310002, China ^cHangzhou Dingchuan Information Technology Co., Ltd, Hangzhou 310016, China

> Abstract. The application of management systems can solve the manage problems and improve the potable water safety for rural potable water treatment plants. The systems in Zhejiang province, China are studied and the system grading method is proposed as attendance management (G_1) , basic automatic management (G_2) , quantity-based automatic management (G_3) , quality-based intelligent management (G_4) , quality-based & feedback controlled intelligent management (G_5) . G3 to G5 systems can achieve remote control and G4, G5 systems can guarantee the finished water quality theoretically. The application performance of the management systems shows G_5 system has the lowest allocated annual cost as 11500 RMB per year when used to service life as 5 years (23.37% of G_1 system). By using G_5 system, the finished water turbidity is below 0.8 NTU, pH is between 7.6 to 8.2, and the qualification rate of residual chlorine is above 92.5%, which performances better than G_3 system with finished water turbidity below 9.7 NTU, pH between 7.3 to 8.2, and the qualification rate of residual chlorine above 88.7%. G₅ system is recommended when the plant is hard to be staffed or the inlet water quality is not good. G_3 system is recommended when the inlet water quality is good or the purchase budget is limited.

> Keywords. Rural potable water treatment plant, management system, grading method, application performance

1. Introduction

The rural potable water treatment plants have to face the manage problems like inadequate equipment maintenance and operators without enough water treatment knowledge[1]. For instance, there were above 9000 villages supplied by rural potable water treatment plants in year 2020 in Zhejiang province, China. It is hard to manage all

¹ Corresponding Author: Cheng Lu, Zhejiang Institute of Hydraulics and Estuary (Zhejiang Institute of Marine Planning and Design), Hangzhou 310020, China; E-mail: lc1001cn@163.com

This work was financially supported by National Key Research and Development Program of China (No. 2019YFC0408801).

the rural plants by human management adequately, and some researches have found rural plants do not have enough managers and one has to take on multiple duties [2].

Using the management systems to replace human managers is an important method to solve the problems and improve the potable water safety. Different management systems have been applied in some plants to monitor the key process of water treatment and make warning [3]. Even more, the computational intelligence has been used in some plants to predict the chemical dosage with good result, instead of the decisions carried out by human experience [4]. There is a necessity to make a comparison study of different management systems, but the previous researches focused more on the performance of a single management system and their grade was not classified. This paper put forward a grading method of the management systems of rural potable water treatment plants. And the application performance of different grades of management systems was analyzed and compared to conduct the application recommendations.

2. Materials and Methods

2.1. Plants With Graded Management Systems

Different management systems used in rural potable water treatment plants in Zhejiang province were studied to put forward the grading method and to analyze their application performance.

The study of cost performance is based on the plants covered all the grade of management systems. The purchase cost and running cost of the systems were collected and analyzed.

The study of water quality performance is based on three plants with daily supply capacities of 15 tons (*PLANT15*), 100 tons (*PLANT100*) and 600 tons (*PLANT100*). These plants had upgraded the management systems from the grade that cannot guarantee the water quality to the highest grade.

2.2. The Analytical Method of Management System Grades

The intelligent systems can judge if the water treatment performance is satisfied and take actions to correct, which is based on monitors, on-line data and lab measures [5], so the equipment and data transmission mode for the systems were analyze in this study. However, the labs were excluded because a great quantity of plants in Zhejiang province do not have it or use water quality monitors for instead.

The equipment can be classified as three types. The first is traditional monitor equipment like camera, alarm and data collection terminal. The second is control equipment like float switch, electromagnetic valve and chemical dosing equipment. The third is detectors and feedback equipment, including programmable logic controller (PLC) and monitors for flow, pressure and water quality.

The data transmission can be classified as two modes. The first use SIM card with 2G or 4G internet to transmit pictures or videos and help monitoring the attendance of managers. The second use cable network to transmit data and command stably, which can achieve remote control.

The combination of equipment and transmission mode can achieve different management functions. and the management system grades can be classified by the functions.

2.3. The Analytical Method of Application Performance

The application performance includes costs and finished water quality of different management systems.

The cost analysis is based on the purchase cost of management equipment and running cost of labor and materials incurred for the systems. The systems studied with different grades have the same designed serviceable life as 5 years, and the purchase and running cost were separated into the service period to calculate the allocated annual cost.

Total coliforms, turbidity and pH have the highest ineligible rate in finished water of rural potable water treatment plants in Zhejiang province [6], which are most concerned and used to represent the water treatment performance. Therefore, the data of residual chlorine, turbidity and pH was collected by water quality monitors and analyzed in this study. The finished water quality is compared with the Standards for Drinking Water Quality of China (GB 5749-2006) to judge if it is qualified [7]. Also, the inlet water with low turbidity (below 10 to 30 NTU) [8] is hard to treat. This study analyzed the inlet water turbidity below or above 15 NTU separately, if the data is monitored in a large range.

3. Results and Discussion

3.1. The Grading Method of Management Systems

Depends on the equipment and data transmission mode, the functions of the management systems can be classified into five grades.

The first and least intelligent grade is attendance management. By equipping camera and transmit data with SIM card, the plant can capture the pictures to record the attendance and alarm the managers.

The second grade is basic automatic management. By equipping automatic control equipment and transmit data with SIM card, the plant can automatic start or stop. For example, when the water in clean water basin is enough, the floating switch will cut off water produce [9].

The third grade is quantity-based automatic management. By equipping automatic control equipment, inlet flow monitor and PLC, the plant can change the chemical dosage to fit the inlet flow [10]. From this grade and higher grades, the plants can be remote controlled with cable network.

The fourth grade is quality-based intelligent management. By adding pressure monitors and finished water quality monitors over the third grade. The plant can increase the chemical dosage to make the finished water turbidity back to be qualified, and backwash intelligently to decrease the pressure difference from inlet and finished water. However, this system cannot retrace the increased chemical dosage settings when the inlet water quality gets better or the finished water gets easier to be qualified.

The fifth and most intelligent grade is quality-based & feedback controlled intelligent management. By adding inlet water quality monitors over the fourth grade,

the plant can adjust the treatment settings by monitoring the water quality, and also retrace it when the inlet water quality has a better feedback.

Depending on the functions, the grading method can be set as five levels given in table 1. G_1 to G_3 systems are unable to monitor or deal with the change of water quality, so the finished water qualities for these three grades are not guaranteed theoretically.

Grades	Management functions	Management contents	Control methods	Finished water quality
G_{l}	Attendance management	All contents	Field	
G_2	Basic automatic management	Chemical replenish, dosage adjustment	management	Quality not guaranteed
G_3	Quantity-based automatic management	Chemical replenish,		
G_4	Quality-based intelligent management	dosage adjustment	Remote	Quality
G_5	Quality-based & feedback controlled intelligent management	Chemical replenish	management	guaranteed

Table 1. The grading method of management systems for rural potable water treatment plants.

3.2. The Application Cost of Management Systems

Engineer

Engineer

 G_3 G_4

 G_5

The equipment and the cost are given in table 2. The running cost is given in table 3. In the locality, the personnel cost for field manager is 2000 RMB·month⁻¹ for G_1 system and half for G_2 system. The personnel cost for engineer to adjust the chemical dosage is 2000 RMB·month⁻¹·plant⁻¹. The system with residual chlorine monitors need 260 RMB·month⁻¹ for the replacement of detection reagent.

Table 2. The purchase cost of management systems.							
Grades	Controlling equipment and monitor equipment			Others		Cost (RMB)	
G_I	Data collection terminal			Camera		30000	
G_2	Flow switch, float s electromagnetic relay, chemic	witch, electromagn al dosing equipment	netic valve,	Video camera		80000	
G_3	G2 system adding PLC, Inlet flow monitor					120000	
G_4	<i>G3</i> system adding pressure monitor, finished water quality monitor (turbidity, pH, residual chlorine)			Video camera, 1 intruder alarm, 1		170000	
G_5	G4 system adding inlet water quality monitor (turbidity, pH)			voice broadcast		210000	
Table 3. The running cost of intelligent management systems.							
Grades	Manpower demand	Personnel cost (RMB·month ⁻¹)	Material (RMB·month	cost	Running (RMB·ye		
G_I	Field manager & Engineer	4000	/		48000		
G_2	Field manager & Engineer	3000	/		36000		

Table 2. The purchase cost of management systems.

 G_4 system can guarantee the finished water quality but still needs engineer to adjust chemical dosage settings, and have extra cost for detection reagent, so its running cost is higher than G_3 system. Other grade of systems has lower running cost than the lower grades. After allocating the purchase cost into the service period happened, the allocated annual cost is given in figure 1, which shows G_3 system has the lowest cost when used for 2 years, and G_5 system has it when used for 3 and more years.

/

260

260

24000

27120

3120

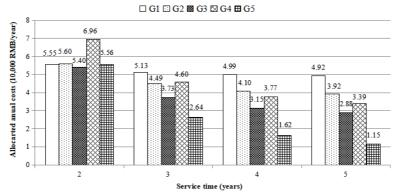
3.3. The Finished Water Quality Performance of Management Systems

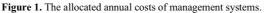
2000

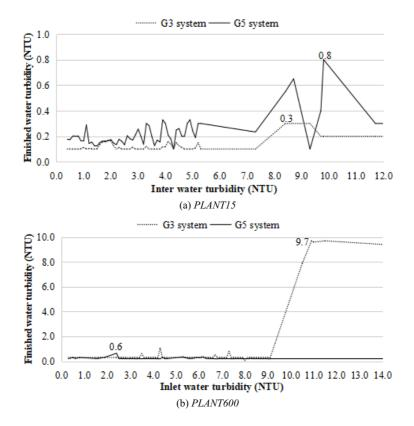
2000

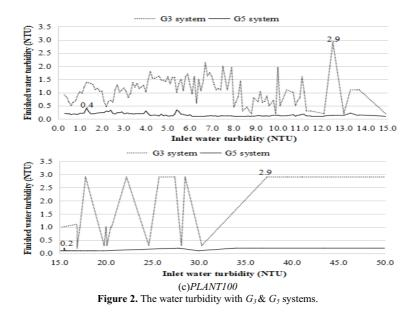
/

Because G_1 to G_3 systems cannot guarantee the finished water quality, the water qualities with G_3 and G_5 from three plants were analyzed to show the enhance of water quality by the upgrade of management systems.







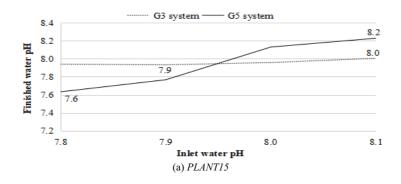


3.3.1 Turbidity

The inlet and finished water turbidity for three plants are given in figure 2. It shows *PLANT15* has lower inlet water turbidity and G_5 system does not show any improvement. *PLANT100* and *PLANT600* with G_5 systems have lower finished water turbidity than those with G_3 systems. It should be noticed that when the inlet water turbidity is higher than 9 NTU in *PLANY600*, G_3 system is unable to monitor it or change water treatment settings, so its finished water turbidity can not meet the standard (below 3 NTU).

3.3.2. pH

The inlet and finished water pH for three plants are given in figure 3. It shows all the finished water pH with G_3 or G_5 systems can meet the standard (between 6.5 to 8.5). *PLANT15* has a stable inlet water pH, and G_5 system does not show any enhance. *PLANT100* and *PLANT600* with G_5 systems has more stable finished water pH than those with G_3 systems.



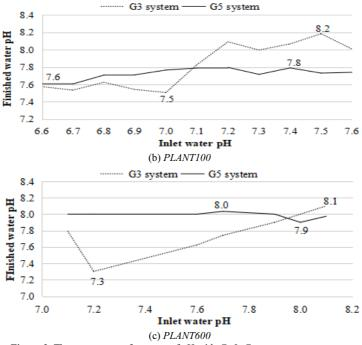


Figure 3. The treatment performance of pH with $G_3 \& G_5$ management systems.

3.3.3. Residual Chlorine

The finished water residual chlorine for three plants are given in table 4. It shows the residual chlorine qualification rates with G_5 systems are higher than those with G_3 systems. Especially for small plants like *PLANY15* with G_3 system, its chemical dosage is based on manual settings and hard to meet the standard.

The average residual chlorine with G_3 system is 1.1 mg·L⁻¹, while it is more stable and approaching the standard value (0.3 mg·L⁻¹) with G_5 system. The finished water having lower and qualified residual chlorine with G_5 system is more acceptable for rural water users.

Table 4. The treatment performance of residual emotine with 03& 03 management systems.							
DI .	Residual chlorine with G3 system		Residual chlorine with G5 system				
Plants	Average (mg·L ⁻¹)	Qualification rate (%)	Average (mg·L ⁻¹)	Qualification rate (%)			
PLANT15	1.1	88.7	0.3	92.5			
PLANT100	0.4	94.3	0.4	97.8			
PLANT600	0.7	97.1	0.6	98.9			

Table 4. The treatment performance of residual chlorine with $G_3 \& G_5$ management system

4. Conclusions

The management systems for rural potable water treatment plants can be graded as attendance management (G_1) , basic automatic management (G_2) , quantity-based automatic management (G_3) , quality-based intelligent management (G_4) , quality-based &

feedback controlled intelligent management (G_5). G_3 to G_5 systems can realize remote control, G_4 and G_5 systems can guarantee the finished water quality.

 G_5 system has the lowest allocated annual cost as 11500 RMB per year (23.37% of G_1 system) when used for 3 and more years. G_3 system has only 57.14% of the purchase cost of G_5 system, and has the lowest allocated annual cost as 54000 RMB per year (77.59% of G_4 system) when used for 2 years.

 G_5 system can improve the performance of finished water quality. The finished water turbidity is all qualified and below 0.8 NTU with G_5 system, while it is not all qualified and below 9.7 NTU with G_3 system. The finished water pH is between 7.6 to 8.2 with G_5 system, while it has a wider deviation between 7.3 to 8.2 with G_3 system. The qualification rate of residual chlorine is above 92.5% with G_5 system, while it is only above 88.7% with G_3 system. G_3 system may has better finished water quality if the inlet water quality is good and stable, take this study as example, the inlet water turbidity is below 12 NTU and pH is stable from 7.9 to 8.0.

 G_5 system is recommended when the plant has no manager, the inlet water quality is limited and the finished water quality is highly demanded. G_3 system is recommended when the inlet water quality is good, the purchase budget is limited.

References

- Momba MNB, Tyafa Z, Makala N. Rural water treatment plants fall to provide potable water to their consumers: the Alice water treatment plant in the Eastern Cape province of South Africa. J. Sci. 2004; 100(5-6):307-310.
- [2] Wu XM, Sun QS, Shan J. Research on Post Arrangement and Fixed Number of Persons of Rural Water Supply Enterprise. China Rural Water and Hydropower. 2014; 1:61-63.
- [3] Wu J, Hao XW, Yang CJ. Programming and Application of Online Monitoring and Warning System for Rural Drinking Water. Zhejiang Hydrotechnics. 2013; 41(3):1-3.
- [4] Fabio CRS, André FHL, Cleber G Dias, et al. Intelligent system for improving dosage control. Acta Scientiarum: Technology. 2017; 39(1):33-38.
- [5] Dan S, Gopal A, Cooper HL, et al. Performance management of small water treatment plant operations: a decision support system. Water and Environment Journal. 2017; 31(3):330-344.
- [6] Ren BZ, Deng RJ. Safety of Rural Drinking Water and Its Counter measures. China Safety Science Journal. 2008; 5:11-17.
- [7] He XJ, Wang B, Qiu C, et al. Water quality investigation and analysis for rural drinking water in Zhejiang Province China. Water Resources. 2019; 11:40-42.
- [8] Zhao XD. Treatment of Low Temperature and Low Turbidity Water. Journal of Shanghai University of Electric Power. 2009; 25(05):487-490.
- [9] Li JH. Design and application of remote monitoring system for centralized water supply. Modern Electronics Technique. 2013; 17: 96-97.
- [10] MO RB. Analysis and Solution for Water Quality Problems in Rural Water Supply Project. Water Purification Technology. 2021; 40(1):146-149.