A Systematic Approach to Practically Efficient General Two-Party Secure Function Evaluation Protocols and Their Modular Design

Vladimir Kolesnikov

Alcatel-Lucent Bell Laboratories Murray Hill, NJ 07974, USA

kolesnikov@research.bell-labs.com

Ahmad-Reza Sadeghi

System Security Lab, Technische Universität Darmstadt, Fraunhofer SIT, Intel Collaborative Research Institute for Secure Computing Mornewegstr. 32, 64293 Darmstadt, Germany

ahmad.sadeghi@trust.cased.de

Thomas Schneider*

Engineering Cryptographic Protocols Group, Technische Universität Darmstadt Mornewegstr. 30, 64293 Darmstadt, Germany

thomas.schneider@ec-spride.de

Abstract

General two-party Secure Function Evaluation (SFE) allows mutually distrusting parties to correctly compute any function on their private input data, without revealing the inputs. Two-party SFE can benefit almost any client-server interaction where privacy is required, such as privacy-preserving credit checking, medical classification, or face recognition. Today, SFE is a subject of immense amount of research in a variety of directions, and is not easy to navigate.

In this article, we systematize the most practically important works of the vast research knowledge on general SFE. We argue that in many cases the most efficient SFE protocols are obtained by combining several basic techniques, e.g., garbled circuits and (additively) homomorphic encryption.

As a valuable methodological contribution, we present a framework in which today's most efficient techniques for general SFE can be viewed as building blocks with well-defined interfaces that can be easily combined into a complete efficient solution. Further, our approach naturally allows automated protocol generation (compilation) and has been implemented partially in the TASTY framework.

In summary, we provide a comprehensive guide in state-of-the-art SFE, with the additional goal of extracting, systematizing, and unifying the most relevant and promising general SFE techniques. Our target audience are graduate students wishing to enter the SFE field and advanced engineers seeking to develop SFE solutions. We hope our guide paints a high-level picture of the field, including most common approaches and their trade-offs, and gives precise and numerous pointers to formal treatment of its specific aspects.

Keywords: framework; protocol design; privacy-preserving protocols; homomorphic encryption; garbled functions

*Corresponding Author	

Contents

1	Intr	oducti		
			Applications of SFE	4
			Outline of the Presentation	4
	тэ			
2			Representations	
	2.1	Boolea	an Circuits	
	2.2	A	Automatic Generation	
	2.2	Arithi	metic Circuits	
			Number Representation	
	2.3	Order	ed Binary Decision Diagrams	
			Example	
			Generalizations	
			Efficiency	3
9	CET	7. G		•
3	3.1		urity Notions, Parameters, Notation, and Intuition	
	5.1	3.1.1	ty Notions	
	3.2		v	
			neters and Notation	
	3.3	Comp	utation Under Encryption)
4	SFF	E of Ci	rcuits and OBDDs in the Semi-honest Model	q
-	4.1		morphic Encryption: SFE of Arithmetic Circuits	
	1.1	4.1.1	Additively Homomorphic Cryptosystems	
		4.1.2	Fully Homomorphic Cryptosystems	
		4.1.3	Computing on Encrypted Data	
		4.1.4	Packing	
		4.1.5	Homomorphic Values and Conversions	
		1.1.0	Plain Value to Homomorphic Value for Inputs	
			Homomorphic Value to Plain Value for Outputs	
			Multiplication of Homomorphic Values	
	4.2	Carble	ed Functions: SFE of Boolean Circuits and OBDDs	
	4.2	4.2.1	Garbled Values and Conversions	
		4.2.1	Garbled Value to Plain Value for Outputs	
			Plain Value to Garbled Value for Inputs	
		4.2.2	Oblivious Transfer	
		4.2.2	Efficient OT Protocols.	
			Extending OT Efficiently	
			Pre-Computing OT	
		122	Covert and Malicious Adversaries	
	4.3	Corble	ed Circuits: SFE of Boolean Circuits	
	4.0	4.3.1	Efficient Garbled Circuit Constructions	
		4.5.1	Circuit Optimizations	
			Hardware-based SFE	
		4.3.2	Pre-Computation vs. Streaming	
	1 1	4.3.3	Private Circuits 16 ed OBDDs: SFE of OBDDs 16	
	4.4	Garble		
			Create Garbled OBDD	
			Evaluate Garbled OBDD	
			Implementation Observations and Optimizations	
		1 1 1	Efficiency	
		4.4.1	Private OBDDs	ĺ

5	Coı	mposition of SFE Blocks	17
	5.1	Garbled Values to Homomorphic Values	18
		5.1.1 Additive Blinding	18
		5.1.2 Bitwise Encryption	
		5.1.3 Performance Comparison	
	5.2		
6	Coı	nclusion	19
		Where We've Come From	19
		Where We Are	19
		Where We May Be Going	
\mathbf{L}	ist	of Figures	
	1	Function Representations	4
	2	Parallel Oblivious Transfer	12
	3	Composition of Secure Function Evaluation Protocols	
т	: ~↓	of Tobles	
L	ıst	of Tables	
	1	Additively Homomorphic Encryption Schemes	9
	2	Size of Efficient GC Techniques per Garbled d -Input Gate	15
	3	Efficient Circuit Constructions for ℓ -Bit Values	

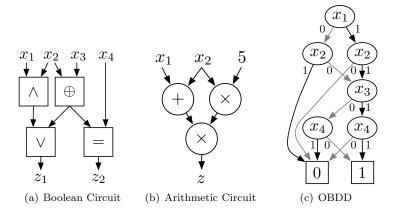


Figure 1: Function Representations

1 Introduction

Applications of SFE. There is a large body of literature on SFE applications, in particular those with strong privacy requirements such as Privacy-Preserving Genomic Computation [34, 68, 71, 112], Remote Diagnostics [16], Graph Algorithms [17], Data Mining [82, 85], Credit Checking [37], Medical Diagnostics [5], Face Recognition [33, 105], or Policy Checking [35, 36, 38], just to name a few. These applications are based on either HE or GF or a combination of both as explained before. Recently, verifiable outsourcing of computations for cloud-computing applications has been proposed, based on evaluating GCs under fully HE [42]. Existence of a variety of SFE compilers, coming from both academic, e.g., [54, 90, 92], and industrial research, e.g., [11, 109], further proves significant interest in the SFE technology.

Moreover, we note that secure two-party protocols can often be naturally extended to secure multiparty protocols. Examples include secure mobile agents which can be based on HE [106] and GC [21], as well as privacy-preserving auction systems based on GC [96] or HE [25]. However, in this work, we do not address the issues of multi-party computation with more than two players. We mention, however, that the practical aspects of secure multi-party computation are also a vibrant field, e.g., [8–11, 22, 29, 30, 62, 81]. We note that in-depth conceptual and, where possible, performance comparison of two- and multi-party computation is an open problem.

Outline of the Presentation. We start our discussion in §2 with a few of the most popular function representations and point out their relative advantages in terms of possibility of efficient secure evaluation. We note that it is possible to "mix-and-match" the representations in the construction of protocols. Then, in §3, we briefly discuss various notions of security and their relationship. In §4, we describe today's practically efficient SFE constructions for each of the function representations we consider. We handle the actual details of the composition, namely the techniques to convert encrypted intermediate values between the protocols in §5 for semi-honest players, a model which suits many client-server applications.

2 Function Representations

Given the function to be securely computed, the first decision we face is the choice of the "programming language" for describing the function. It turns out that this decision has a major impact on the efficiency of the final solution. Further, it is not feasible to describe the optimal choice strategy as finding minimal function representations is hard [13,69].

The following standard representations for functions are particularly useful for SFE: boolean circuits (cf. Fig. 1(a)), arithmetic circuits (cf. Fig. 1(b)), and ordered binary decision diagrams (OBDD) (cf. Fig. 1(c)).

In this section, we give their detailed descriptions and provide guidelines regarding efficiency choices. We stress that the cost of implementing SFE protocols varies greatly among the function representations.

For example, the GC technique for SFE of boolean circuits is much more efficient than techniques for evaluating arithmetic circuits (e.g., using HE). However, some functions are represented much more compactly as an arithmetic circuit. As another example, some functions (e.g., decision strategies) are most compactly represented as OBDDs, while others (e.g., multiplication), require exponentially large OBDDs.

In this work (specifically, §4 and §5), we explain and advocate a hybrid approach, where function blocks can be evaluated using different techniques, and their encrypted intermediate results then glued together.

We now discuss several major function representations used in SFE, and note their respective advantages, trade-offs, and use aspects.

2.1 Boolean Circuits

Boolean circuits are a classical representation of functions in engineering and computer science.

A boolean circuit with u inputs, v outputs and k gates is a directed acyclic graph (DAG) with |V| = u + v + k vertices (nodes) and |E| edges. Each node corresponds to either a gate, an input, or an output. The edges are called wires. For simplicity, the input- and output nodes are often omitted in the graphical representation of a boolean circuit as shown in Fig. 1(a). For a more detailed definition see [116].

A d-input gate G computes a d-ary boolean function $g:\{0,1\}^d \to \{0,1\}$. Typical gates are XOR (\oplus) , XNOR (=), AND (\land) , OR (\lor) ; gates are often specified by their function table, which contains 2^d entries. Gates of a boolean circuit can be evaluated in any order, as long as all of the current gate inputs are available. This property is ensured by sorting (and evaluating) the gates topologically, which can be done efficiently in O(|V|+|E|) [24, Topological sort, pp. 549-552]. The topologic order of a boolean circuit indexes the gates with labels G_1, \ldots, G_k and ensures that the *i*-th gate G_i has no inputs that are outputs of a successive gate $G_{j>i}$. In complexity theory, a circuit with such a topologic order is called a straight-line program [2]. Given the values of the inputs, the output of the boolean circuit can be evaluated by evaluating the gates one-by-one in topologic order. A valid topologic order for the example boolean circuit in Fig. 1(a) would be $\land, \oplus, \lor, =$. The topologic order is not necessarily unique, e.g., $\oplus, \land, =, \lor$ would be possible as well.

Automatic Generation. Boolean circuits can be automatically generated from a high-level specification of the function. A prominent example is the well-established Fairplay compiler [8,92]. Fairplay's Secure Function Description Language (SFDL) resembles a simplified version of a hardware description language, such as VHDL (Very high speed integrated circuit Hardware Description Language), and supports types, variables, functions, boolean operators $(\land, \lor, \oplus, \ldots)$, arithmetic operators (+, -, *, /), comparison $(<, \ge, =, \ldots)$, and control structures like if-then-else or for-loops with constant range (cf. [92, Appendix A] for a detailed description of the syntax and semantics of SFDL). Fairplay also includes a GUI that assists the programmer in creating SFDL programs with graphical code templates. The Fairplay compiler automatically transforms the functionality described as SFDL program into the corresponding boolean circuit. Other candidates for automatic generation of boolean circuits are the languages and tools provided by [54, 101]. As shown in [54, 94], boolean circuits can be generated with a low memory footprint.

2.2 Arithmetic Circuits

Arithmetic circuits often offer a more compact function representation than boolean circuits.

An arithmetic circuit over a ring R and the set of variables $x_1, ..., x_n$ is a directed acyclic graph (DAG). Fig. 1(b) illustrates an example. Each node with in-degree zero is called an input gate labeled by either a variable x_i or an element in R. Every other node is called a gate and labeled by either + or \times denoting addition or multiplication in R.

Any boolean circuit can be expressed as an arithmetic circuit over $R = \mathbb{Z}_2$. However, if we use $R = \mathbb{Z}_m$ for sufficiently large modulus m, the arithmetic circuit can be much smaller than its corresponding boolean circuit, as integer addition and multiplication can be expressed as single operations in \mathbb{Z}_m .

Number Representation. We note that arithmetic circuits can simulate computations on both positive and negative integers by mapping them into elements of \mathbb{Z}_m as follows. Zero and positive values are mapped to the elements $0, 1, 2, \ldots$ whereas negative values are mapped to $m-1, m-2, \ldots$. As with all fixed precision arithmetics, overflows or underflows must be avoided.

2.3 Ordered Binary Decision Diagrams

Another possibility to represent boolean functions are Ordered Binary Decision Diagrams (OBDDs) introduced by Bryant [19].

A binary decision diagram (BDD) is a rooted, directed acyclic graph (DAG) which consists of decision nodes and two terminal nodes called 0-terminal and 1-terminal. Each decision node is labeled by a boolean decision variable and has two child nodes, called low child and high child. The edge from a node to a low (high) child represents an assignment of the variable to 0 (1). An ordered binary decision diagram (OBDD) is a BDD in which the decision variables appear in the same order on all paths from the root node to a terminal node. Given an assignment $\langle x_1 \leftarrow b_1, \ldots, x_n \leftarrow b_n \rangle$ to the variables x_1, \ldots, x_n , the value of the Boolean function $f(b_1, \ldots, b_n)$ can be found by starting at the root and following the path where the edges on the path are labeled with b_1, \ldots, b_n .

Example. Fig. 1(c) shows the OBDD for the function $f(x_1, x_2, x_3, x_4) = (x_1 = x_2) \land (x_3 = x_4)$ of four variables x_1, x_2, x_3, x_4 with the total ordering $x_1 < x_2 < x_3 < x_4$. Consider the assignment $\langle x_1 \leftarrow 1, x_2 \leftarrow 1, x_3 \leftarrow 0, x_4 \leftarrow 0 \rangle$. In the OBDD shown in Fig. 1(c), if we start at the root and follow the edges corresponding to the assignment, we end up at the 1-terminal which implies that f(1, 1, 0, 0) = 1. Note that OBDDs are sensitive to variable ordering, e.g., with the ordering $x_1 < x_3 < x_2 < x_4$ the OBDD for f would have 11 nodes.

Generalizations. Multiple OBDDs can be used to represent a function g with multiple outputs. If g's outputs can be encoded by k boolean variables, then g can be represented by k OBDDs where the i-th OBDD computes the i-th output bit. Further generalizations of OBDDs can be obtained by having multiple terminal nodes (called classification nodes) and more general branching conditions. In a Branching Program as defined in [16, Sect. 4.1] the child node is determined depending on the comparison of the ℓ -bit input variable x_{α_i} with a decision node specific threshold t_i . In Linear Branching Programs as defined in [5] the branching condition is the comparison of the scalar product between the input vector \mathbf{x} of n ℓ -bit values and a decision node specific coefficient vector $\mathbf{a_i}$ with a decision node specific threshold t_i .

Efficiency. Although some functions require in the worst case an OBDD of size exponential in the number of inputs (e.g., multiplication [20, 118]), many functions encountered in typical applications (e.g., addition or comparison) have a reasonably small OBDD representation [19]. Even though finding an optimal variable ordering for OBDDs is NP-complete [13], in many practical cases OBDDs can be minimized to a reasonable size. Algorithms to improve the variable ordering of OBDDs are Rudell's sifting algorithm [103], the window permutation algorithm [39], genetic algorithms [32,80], or algorithms based on simulated annealing [12]. Nevertheless, some functions have a lower bound for the size of the smallest OBDD representation which is exponential. For example ℓ -bit integer multiplication has an exponential size OBDD [20,118] but requires only one multiplication gate in an arithmetic circuit over a sufficiently large ring. Multiplication within a boolean circuit has complexity $\mathcal{O}(\ell^2)$ using school method or $\mathcal{O}(\ell^{\log_2 3})$ using Karatsuba multiplication [70] (indeed, for garbled circuits the latter is more efficient already for $\ell \geq 20$ [54]).

3 SFE: Security Notions, Parameters, Notation, and Intuition

In the following we describe the security notions ($\S 3.1$), parameters, and notations ($\S 3.2$) we use and give the general concept of computation under encryption ($\S 3.3$).

3.1 Security Notions

In this section, we give the intuition of the security notions we use. Due to their size and complexity, we do not include the standard definitions here. However, we present at the high-level the security guarantees provided by these definitions, as well as the intuition behind the simulation-based definitional approach. We refer the reader to standard sources for formal definitions and further discussion, e.g., [47,85]. The definitions model *semi-honest*, *covert* and *malicious* behavior.

The strongest and most general (and, perhaps, the most natural) notion is the *malicious* adversary. Such attacker is allowed to arbitrarily deviate from the prescribed protocol, aiming to learn private inputs of the parties and/or to influence the outcome of the computation. Not surprisingly, protection against such attacks is relatively expensive, as we discuss later in §4.2.3.

A somewhat weaker *covert* adversary is similar to malicious, but with the restriction that they must avoid being caught cheating. That is, a protocol in which an active attacker may gain advantage may still be considered secure if attacks are discovered with certain fixed probability (e.g., 1/2). It is reasonable to assume that in many social, political, and business scenarios the consequences of being caught outweigh the gain from cheating; we believe covert adversaries is the right way to model the behavior of players in many interactions of interest. At the same time, protocols secure against covert adversaries are substantially more efficient than those secure against malicious players, e.g., as summarized in $\S 4.2.3$.

Finally, we consider the *semi-honest* adversary, one who does not deviate from the protocol, but aims to learn the output of the computation. At first, it may appear contrived and trivial. Consideration of semi-honest adversaries, however, is important in many typical practical settings. Firstly, even externally unobservable cheating, such as poor random number generation, manipulations under encryption, etc., can be uncovered by an audit or reported by a conscientious insider, and cause negative publicity. Therefore, especially if the gain from cheating is low, it is often reasonable to assume that a well-established organization will exactly follow the protocol (and thus can be modeled as semi-honest). Further, even if players are trusted to be *fully honest*, it is sometimes desired to ensure that the transcript of the interaction reveals no information. This is because in many cases, it is not clear how to reliably delete the transcript due to lack of control of the underlying computing infrastructure (network caching, virtual memory, etc.). Running an SFE protocol ensures that player's input cannot be subsequently revealed even by forensic analysis.

At the same time, designing semi-honest-secure SFE protocols is far from trivial, and is in fact an important basic step in designing protocols secure against covert and malicious adversaries (cf. §4.2.3).

Hybrid Security. It is often the case that players are not equal in their capabilities, trustworthiness, and motivation. This is true especially often in the client-server scenarios. For example, it may be reasonable to assume that the bank will not deviate from the protocol (act semi-honestly), but similar assumption cannot be made on bank clients, who may be much more willing to take the risks of committing fraud.

This can be naturally reflected in protocol design and the guarantees given by the protocol. This is because security definitions already separately state security against player A and player B. When proposing a protocol, the security claim may be in the form "Protocol Π is secure against malicious A and semi-honest B." The proof of security then involves two different definitions, and simulator constructions would also be correspondingly different. The benefit of this hybrid approach is the possibility to design significantly more efficient protocols. For example, the garbled circuit protocol (in which players take the roles of constructor or evaluator of garbled circuits) is almost free to secure against malicious evaluator, and much more expensive to secure against malicious constructor (details later in §4.2.3). Thus, GC-based protocols are good candidates for settings with corresponding trust relationships.

3.1.1 Simulatable Security

Formal definitions of security of SFE are detailed (pages long) and subtle. Here we discuss the basic technical ideas of the simulatability and the ideal/real paradigm which are the core of the standard definitions. We do not discuss less standard models, such as fairness, which is reviewed e.g., in [53, Sect. 1.1].

Intuitively, a protocol transcript (i.e., the sequence of messages exchanged between the parties) does not leak player's input, if an indistinguishable (i.e., similar-looking) transcript can be constructed without any knowledge of the input. (We note that the two transcripts, real and simulated, must look the same to

a powerful distinguisher who, in particular, knows the inputs.) It is now intuitive that if the protocol leaks some information on the inputs, there will exist a distinguisher who simply extracts this information from the transcript and compares it with the player's input. Since the simulated transcript was constructed without the knowledge of the input, the distinguisher will be able to distinguish it from the real one, and such protocol will be insecure by definition. Further, the proof of security for players A and B in the protocol Π consists of constructing such simulators Sim_A, Sim_B , and proving that their output is indistinguishable from the real transcript of the protocol.

The above intuition is sufficient for the formalization of the semi-honest model. However, in the presence of actively cheating players (who can substitute their input, among other things), this does not quite work, as it is not even clear if the players indeed evaluate the intended function. Thus, the following extension of the simulation paradigm was introduced. We now define an ideal world, where players have very limited cheating powers (they are allowed to abort, substitute their local inputs, and output what they wish), and rely on a trusted party to provide them with the resulting output of the computation over a perfectly secure channel. We say that a real-world protocol Π is secure if for any real-world attacker there is a corresponding ideal-world attacker that can do "the same harm". Since the ideal world clearly limits the attack powers, the same limit would apply to the real world. This is formalized by the ability to simulate the real-world transcript (i.e., to generate an indistinguishable transcript) by the ideal-world simulator.

The formal definitions for the semi-honest and malicious player security can be found in [47].

The formalization of the covert adversaries is similar to that of the malicious; the difference is in the definition of the ideal world, where ideal world adversaries are given the option to cheat, but are caught (i.e., their opponent is notified) with certain fixed probability. Other aspects of definition remain the same; because of simulatability properties and the general approach of the ideal-real paradigm, a secure real-world covert adversary also may choose to cheat, but will be caught by the honest player with the specified probability. The formal definitions for covert security (three variations) were proposed in [4].

We note that SFE protocols will guarantee security for the honestly behaving player who may be engaging with the cheating adversary. If both players are deviating from the protocol, definitions provide no guarantees.

3.2 Parameters and Notation

We denote the symmetric security parameter by t and the asymmetric security parameter, e.g., bitlength of RSA moduli, by T. From 2011 on, NIST recommends at least t=112 and T=2048. For detailed recommendations on the choice of security parameters we refer to [46]. The statistical security parameter is denoted by σ and can be set to $\sigma=80$ or $\sigma=40$ depending on the application. The bitlength of x is written |x|.

In the following, we refer to the two SFE participants as client \mathcal{C} and server \mathcal{S} . Our naming choice is mainly influenced by the asymmetry in the SFE protocols, which fits into the client-server model. We stress that, while in most of the real-life two-party SFE scenarios the corresponding client-server relationship in fact exists in the evaluated function, we do not limit ourself to this setting.

3.3 Computation Under Encryption

Before presenting the protocols in the next section, we find it instructive to present the following simple insight: each of the SFE techniques we consider can be viewed as *evaluation under encryption* with hints.

Evaluation under encryption is very complicated in its generality. In fact, only recently the first promising candidate was proposed – an encryption scheme that allows to perform an arbitrary number of both multiplications and additions on the plaintext [43] (more details later in §4.1.2). We stress that this and similar schemes are currently prohibitively expensive, and are not likely to be considered for practice at least in the near and medium term (see §4.1 for more discussion). In comparison, we propose extremely efficient solutions to a much simpler problem, where the computed function is fixed. Now, for example, the first player can send his encrypted input and additional function-specific "hints" to assist the second player with evaluation under encryption. This assistance can also be interactive. We further simplify our work by considering only elementary operations, e.g., boolean gates, and show how to compose their evaluation in a secure way.

4 SFE of Circuits and OBDDs in the Semi-honest Model

To reduce complexity, functions can be decomposed into several sub-functions (blocks). Each of these blocks can be represented in its own way, e.g., a multiplication block can be represented as an arithmetic circuit, a comparison block as a boolean circuit, and a specific decision tree as an OBDD.

In this section, we present the SFE protocols for the three representations of interest with semi-honest adversaries.

It is our goal to be able to arbitrarily compose the three protocols. This, in particular, means that the encrypted output of one protocol will be fed as input into another. To preserve a common interface and simplify the presentation, we will extract and describe separately the core – computation under encryption – of each protocol (done in this section). For completeness, we also discuss here the simple issue of how to appropriately encrypt the inputs and decrypt the outputs. We will discuss the issues of composition of the protocols, such as conversions of encryptions, in §5. Overall, the protocol structure will look as follows: (i) encrypt the plaintext inputs, (ii) perform the computation under encryption (which may include a composition of encrypted computations), and (iii) decrypt the output values.

4.1 Homomorphic Encryption: SFE of Arithmetic Circuits

In this section, we describe semantically secure homomorphic encryption schemes and how they can be used for secure evaluation of arithmetic circuits. Let (Gen, Enc, Dec) be an encryption scheme with plaintext space P and ciphertext space C. We write [m] for Enc(m, r).

4.1.1 Additively Homomorphic Cryptosystems

An additively homomorphic encryption scheme allows addition under encryption as follows. It defines an operation + on plaintexts and a corresponding operation \boxplus on ciphertexts, satisfying $\forall x,y \in P$: $\llbracket x \rrbracket \boxplus \llbracket y \rrbracket = \llbracket x+y \rrbracket$. This naturally allows for multiplication with a plaintext constant a using repeated doubling and adding: $\forall a \in \mathbb{N}, x \in P : a \llbracket x \rrbracket = \llbracket ax \rrbracket$.

Popular instantiations for additively homomorphic encryption schemes are summarized in Table 1: The Paillier cryptosystem [100] provides a T-bit plaintext space, where T is the size of the RSA modulus N, and is sufficient for most applications. The Damgård-Jurik cryptosystem [28] is a generalization of the Paillier cryptosystem which provides a large plaintext space of size sT-bit for arbitrary $s \ge 1$. The cryptosystems of Damgård-Geisler-Krøigaard (DGK) [25–27] and lifted EC-ElGamal [40] (implemented over an elliptic curve group G with prime order p) have smaller ciphertexts, but are restricted to a small plaintext space \mathbb{Z}_p (respectively a small subset of the plaintext space \mathbb{Z}_p) as decryption requires to solve a discrete log.

Table 1: Additively Homomorphic Encryption Schemes (N: RSA modulus, $s \ge 1$, u: small prime, p: large prime)

Scheme	P	C	Enc(m,r)
Paillier [100]	\mathbb{Z}_N	$\mathbb{Z}_{N^2}^*$	$g^m r^N \bmod N^2$
Damgård-Jurik [28]	\mathbb{Z}_{N^s}	$\mathbb{Z}_{N^{s+1}}^*$	$g^m r^{N^s} \mod N^{s+1}$
DGK [25–27]	\mathbb{Z}_u	\mathbb{Z}_N^*	$g^m h^r \mod N$
Lifted EC-ElGamal [40]	\mathbb{Z}_p	G^2	$(g^r, g^m h^r)$

4.1.2 Fully Homomorphic Cryptosystems

For completeness, we mention that some cryptosystems allow both addition and multiplication under encryption. For this, a separate operation \times for multiplication of plaintexts and a corresponding operation \boxtimes on ciphertexts is defined satisfying $\forall x, y \in P : [\![x]\!] \boxtimes [\![y]\!] = [\![x \times y]\!]$. Cryptosystems with such a property are called *fully* homomorphic.

Until recently, it was widely believed that such cryptosystems do not exist. Several works provided partial solutions: [14,45] allow for an arbitrary number of additions and one multiplication, and ciphertexts of [3,107] grow exponentially in the number of multiplications. While one-multiplication schemes are relatively efficient, their use is limited due to their inherent restriction. Recent schemes [43,111,114]

are fully homomorphic. However, the size of ciphertexts and computational cost of elementary steps in fully homomorphic schemes are *dramatically* larger than those of additively homomorphic schemes.

Recently, the first working implementation of fully homomorphic encryption was presented [44]. Its performance for reasonable security parameters is in the order of Gigabytes of communication and minutes of computation on high-end IBM System x3500 servers. Other recent implementation results of [111] show that even for very small parameters where the multiplicative depth of the evaluated circuit is bounded by d=2, i.e., up to two multiplications, encrypting a single bit takes 386 ms on a 2.4GHz Intel Core2 (6600) CPU. At the same time, there are applications where it is sufficient to perform only a few multiplications under encryption. For this purpose, so called "somewhat homomorphic encryption schemes", the schemes from which fully homomorphic encryption schemes are bootstrapped, can be used [31,79].

Significant effort is underway in the research community to improve performance of FHE. For example, the US Defense Advanced Research Projects Agency (DARPA) currently funds the PROgramming Computation on EncryptEd Data (PROCEED) project, which aims at making fully homomorphic encryption and secure multi-party computations more practical. At the same time, it seems unlikely that fully homomorphic encryption would very soon approach the efficiency of current public-key encryption schemes. Intuitively, this is because a fully homomorphic cryptosystem must provide the same strong security guarantees, while, at the same time, possessing extra algebraic structure to allow for homomorphic operations. The extra structure weakens security, and countermeasures (costing performance) are necessary. Further, the main benefit and distinction of fully homomorphic encryption is the non-interactivity of computation, which is not a critical goal in our discussion. In this work, we do not rely on, but could use, (currently expensive) fully or somewhat homomorphic schemes.

4.1.3 Computing on Encrypted Data

Homomorphic encryption is a natural choice to evaluate arithmetic circuits via computation on encrypted data, as follows. The client \mathcal{C} generates a key pair for a homomorphic cryptosystem and sends his inputs encrypted under the public key to the server \mathcal{S} together with the public key. With a fully homomorphic scheme, \mathcal{S} can simply evaluate the arithmetic circuit by computing on the encrypted data and send back the (encrypted) result to \mathcal{C} , who then decrypts it to obtain the output. If the homomorphic encryption scheme only supports addition, one round of interaction between \mathcal{C} and \mathcal{S} is needed to evaluate each multiplication gate (or a layer of multiplication gates) as described later in §4.1.5. Today, the interactive approach results in much faster SFE protocols than using fully homomorphic schemes. (The latter, however, allows non-interactive evaluation of private functions by \mathcal{S} ; this can be done efficiently without fully HE, but with interaction, using universal circuits as shown in §4.3.3.)

4.1.4 Packing

Often it is known from the structure of the protocol that the size of an element $|x_i|$ is substantially smaller than the plaintext space P of the homomorphic encryption scheme. This allows for optimization of many HE-based protocols by packing together multiple ciphertexts (each encrypting a small value) into one before or after additive blinding and sending the single ciphertext from S to C instead. This substantially decreases the message size and the number of decryptions performed by C. The computational overhead for S is small as packing the ciphertexts $[x_1], ..., [x_n]$ into one ciphertext $[X] = [x_n||...||x_1]$ costs at most one full-range modular exponentiation by using Horner's scheme: $[X] = [x_n]$; for i = (n-1), ..., 1: $[X] = 2^{|x_{i+1}|}[X] \oplus [x_i]$.

4.1.5 Homomorphic Values and Conversions

We mention a few relatively simple issues and optimizations with encrypting the input, and decrypting the output of the homomorphic computation. Describing these procedures completes (at a high level) the description of SFE of arithmetic circuits.

The interface for SFE protocols based on homomorphic encryption are homomorphic values, i.e., homomorphic encryptions held by S encrypted under the public key of C (see Fig. 3 in §5). These homomorphic values can be converted from or to plaintext values as described next.

 $^{^1}$ Note that $\mathcal S$ cannot decrypt and concatenate the ciphertexts as he does not know the corresponding public key.

Plain Value to Homomorphic Value for Inputs. To convert a plain ℓ -bit value x, i.e., $|x| = \ell$, into a homomorphic value $[\![x]\!]$, x is simply encrypted under \mathcal{C} 's public key. If x belongs to \mathcal{C} , $[\![x]\!]$ is sent to \mathcal{S} .

Homomorphic Value to Plain Value for Outputs. To convert a homomorphic value into a plain value for \mathcal{C} , \mathcal{S} sends the homomorphic value to \mathcal{C} who decrypts and obtains the plain value. If only \mathcal{S} should learn the plain value corresponding to a homomorphic ℓ -bit value $[\![x]\!]$, \mathcal{S} additively blinds the homomorphic value by choosing a random mask $r \in_R \{0,1\}^{\ell+\sigma}$, where σ is the statistical security parameter, and computing $[\![\bar{x}]\!] = [\![x]\!] \boxplus [\![r]\!]$. \mathcal{S} sends this blinded value to \mathcal{C} who decrypts and sends back \bar{x} to \mathcal{S} . Finally, \mathcal{S} computes $x = \bar{x} - r$. Packing can be used to improve efficiency of parallel output conversions.

Multiplication of Homomorphic Values. To multiply two homomorphic ℓ -bit values $\llbracket x \rrbracket$ and $\llbracket y \rrbracket$ held by $\mathcal S$ the following standard protocol requires one single round of interaction with $\mathcal C$: $\mathcal S$ randomly chooses $r_x, r_y \in_R \{0,1\}^{\ell+\sigma}$, where σ is the statistical security parameter, computes the blinded values $\llbracket \bar x \rrbracket = \llbracket x + r_x \rrbracket, \llbracket \bar y \rrbracket = \llbracket y + r_y \rrbracket$ and sends these to $\mathcal C$. $\mathcal C$ decrypts, multiplies and sends back $\llbracket z \rrbracket = \llbracket \bar x \bar y \rrbracket$. $\mathcal S$ obtains $\llbracket xy \rrbracket$ by computing $\llbracket xy \rrbracket = \llbracket z \rrbracket \boxplus (-r_x) \llbracket y \rrbracket \boxplus (-r_y) \llbracket x \rrbracket \boxplus \llbracket -r_x r_y \rrbracket$. Efficiency of parallel multiplications can be improved by packing multiple blinded ciphertexts together instead of sending them to $\mathcal C$ separately.

4.2 Garbled Functions: SFE of Boolean Circuits and OBDDs

Efficient techniques for evaluating boolean circuits and OBDDs are quite similar; in fact the underlying idea is the same. In this section we will present the main idea and a complete high-level treatment of the two protocols. We then present the corresponding details for SFE of boolean circuits in §4.3 and OBDDs in §4.4.

The idea for SFE, going back to Yao [119], is to evaluate the function, step by basic step, under encryption. Yao's approach, which considered boolean circuits, is to encrypt (or garble) each wire with a symmetric encryption scheme. In contrast to homomorphic encryption (cf. §4.1), the encryptions/garblings here cannot be operated on without additional help. We will explain in detail how to operate under encryption on the basic function steps in §4.3, §4.4.

We now proceed to describe at the high level Yao's technique, and present the state of the art in the crypto primitives the method relies on. Following Yao's terminology, we talk about *garbled functions*, as the generalization of garbled (boolean) circuits and garbled OBDDs.

To securely evaluate a function f, the constructor (server S) creates a garbled function \widetilde{f} from f (a detailed description on how this is done is given later in §4.3 for boolean circuits and §4.4 for OBDDs). In \widetilde{f} , the garbled values of each wire W_i are two (random-looking) secrets $\widetilde{w}_i^0, \widetilde{w}_i^1$ that correspond to the values 0 or 1. We note that a garbled value \widetilde{w}_i^j does not reveal its corresponding plain value j. S sends \widetilde{f} to evaluator (client C) and C additionally obtains both players' garbled input values $\widetilde{x}_1, \ldots, \widetilde{x}_u$ from S in an oblivious way (this requires further interaction as described later in §4.2.1). C uses the garbled function and the garbled input values to obliviously compute the corresponding garbled output values $(\widetilde{z}_1, \ldots, \widetilde{z}_v) = \widetilde{f}(\widetilde{x}_1, \ldots, \widetilde{x}_u)$. We emphasize that during the step-by-step encrypted evaluation, all intermediate results are garbled values and hence do not reveal any additional information. (We give details on evaluating \widetilde{f} later in §4.3 for boolean circuits and §4.4 for OBDDs.) Finally, the garbled output values \widetilde{z}_j are translated into their corresponding plaintext values z_j (cf. §4.2.1).

We stress that a garbled function \tilde{f} cannot be re-used, and each secure evaluation requires construction and transfer of a new garbled function. While this can be done in a pre-computation phase (see also discussion in §4.3.1), the costs are not amortized by this pre-computation. A formal treatment of the properties achieved by garbled functions was given recently in [7].

4.2.1 Garbled Values and Conversions

For garbled functions, conversions between plaintext values and encryptions involve a number of subtleties and tricks. Recall, we first convert both players' plain inputs into their corresponding garbled values

(encrypt inputs), then evaluate the garbled function (evaluate under encryption), and finally convert the garbled outputs back into plain values (decrypt result).

The interface for SFE protocols based on garbled functions are garbled values (see Fig. 3 in §5). A garbled boolean value \tilde{x}_i represents a bit x_i . Each garbled boolean value $\tilde{x}_i = \langle k_i, \pi_i \rangle$ consists of a key $k_i \in \{0,1\}^t$, where t is the symmetric security parameter, and a permutation bit $\pi_i \in \{0,1\}$. The garbled value \tilde{x}_i is assigned to one of the two corresponding garbled values $\tilde{x}_i^0 = \langle k_i^0, \pi_i^0 \rangle$ or $\tilde{x}_i^1 = \langle k_i^1, \pi_i^1 \rangle$ with $\pi_i^1 = 1 - \pi_i^0$. The permutation bit π_i allows efficient evaluation of the garbled function using the so-called point-and-permute technique [96] (we give more details in §4.3.1). Of course, a garbled ℓ -bit value can be viewed as a vector of ℓ garbled boolean values.

We show how to convert a plain value into its corresponding garbled value and back next.

Garbled Value to Plain Value for Outputs. To convert a garbled value $\tilde{x}_i = \langle k_i, \pi_i \rangle$ into its corresponding plain value x_i for evaluator \mathcal{C} , constructor \mathcal{S} reveals the output permutation bit π_i^0 which was used during construction of the garbled wire and \mathcal{C} obtains $x_i = \pi_i \oplus \pi_i^0$.

If the garbled value \widetilde{x}_i should be converted into a plain value for constructor \mathcal{S} , evaluator \mathcal{C} simply sends \widetilde{x}_i (or π_i) to \mathcal{S} who obtains the plain value by decrypting it, e.g., compare with \widetilde{x}_i^0 and \widetilde{x}_i^1 . We note that malicious \mathcal{C} cannot cheat in this conversion as he only knows either \widetilde{x}_i^0 or \widetilde{x}_i^1 , but is unlikely to guess the other one.

Plain Value to Garbled Value for Inputs. To translate a plain value x_i held by S into a garbled value \widetilde{x}_i for C, S sends the corresponding garbled value \widetilde{x}_i^0 or \widetilde{x}_i^1 to C depending on the value of x_i .

To convert a plain value x_i held by \mathcal{C} into a garbled value \widetilde{x}_i for \mathcal{C} , both parties execute an oblivious transfer (OT) protocol where \mathcal{C} inputs x_i , \mathcal{S} inputs \widetilde{x}_i^0 and \widetilde{x}_i^1 , and the output to \mathcal{C} is $\widetilde{x}_i = \widetilde{x}_i^0$ if $x_i = 0$ or \widetilde{x}_i^1 otherwise. In the following we describe how OT can be implemented efficiently in practice.

4.2.2 Oblivious Transfer

Parallel 1-out-of-2 Oblivious Transfer (OT) of n t'-bit strings (where t' = t + 1 is the length of garbled values for symmetric security parameter t), denoted as $\mathrm{OT}^n_{t'}$, is a two-party protocol run between a chooser (client $\mathcal C$) and a sender (server $\mathcal S$) as shown in Fig. 2: For $i = 1, \ldots, n$, $\mathcal S$ inputs pairs of t'-bit strings s^0_i , $s^1_i \in \{0,1\}^{t'}$ and $\mathcal C$ inputs choice bits $b_i \in \{0,1\}$. At the end of the protocol, $\mathcal C$ learns the chosen strings s^b_i but nothing about the other strings $s^{1-b_i}_i$, whereas $\mathcal S$ learns nothing about $\mathcal C$'s choices b_i . As described above, OT is used to convert plain values of $\mathcal C$ into corresponding garbled values.

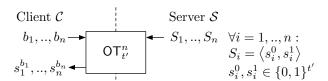


Figure 2: Parallel Oblivious Transfer

Efficient OT Protocols. $OT_{t'}^n$ can be instantiated efficiently with different protocols [1, 88, 95]. We refer to [53, Chapter 7] for a detailed description of practically efficient OT protocols. For example the protocol of [1] implemented over a suitably chosen elliptic curve using point compression has communication complexity $n(6(2t+1)) + (2t+1) \sim 12nt$ bits and is secure against malicious \mathcal{C} and semi-honest \mathcal{S} in the standard model (based on the Decisional Diffie-Hellman assumption) as described in [74]. Similarly, the protocol of [95] has communication complexity $n(2(2t+1)+2t') \sim 6nt$ bits and is secure against malicious \mathcal{C} and semi-honest \mathcal{S} in the random oracle model (based on the Diffie-Hellman assumption). Both protocols require $\mathcal{O}(n)$ scalar point multiplications and two messages $(\mathcal{C} \to \mathcal{S} \to \mathcal{C})$.

Extending OT Efficiently. The extensions of [59] can be used to reduce the number of computationally expensive public-key operations of $\operatorname{OT}^n_{t'}$ to be independent of n. (This is the reason for our choice of notation $\operatorname{OT}^n_{t'}$ instead of $n \times \operatorname{OT}^{t'}$.) The transformation for semi-honest $\mathcal C$ reduces $\operatorname{OT}^n_{t'}$ to OT^t_t and a small additional overhead: one additional message, 2n(t'+t) bits additional communication,

and $\mathcal{O}(n)$ invocations of a correlation robust hash function such as SHA-256 (2n for \mathcal{S} and n for \mathcal{C}) which is substantially cheaper than $\mathcal{O}(n)$ asymmetric operations. A brief summary of the OT extension construction of [59] optimized for pre-computations is given in [57, Appendix]. Constructions for OT extension with security against malicious adversaries are given in [52, 59, 97, 98].

In some computation-sensitive applications, the technique of [59] provides a critical performance improvement by getting rid of expensive public-key operations. We strongly recommend using it for functions with many/large inputs, possibly in conjunction with the following pre-computations.

Pre-Computing OT. All computationally expensive operations for OT can be shifted into a setup phase by pre-computing OT [6]: In the setup phase the parallel OT protocol is run on randomly chosen values. Then, in the online phase, \mathcal{C} uses its randomly chosen values r_i to mask his private inputs b_i , and sends them to \mathcal{S} . \mathcal{S} replies with encryptions of his private inputs s_i^j using his random values m_i^j from the setup phase. Which input of \mathcal{S} is masked with which random value is determined by \mathcal{C} 's message. Finally, \mathcal{C} can use the masks m_i he received from the OT protocol in the setup phase to decrypt the correct output values $s_i^{b_i}$.

More precisely, the setup phase works as follows: for $i=1,\ldots,n,\mathcal{C}$ chooses random bits $r_i\in_R\{0,1\}$ and \mathcal{S} chooses random masks $m_i^0,m_i^1\in_R\{0,1\}^{t'}$. Both parties run a $\operatorname{OT}_{t'}^n$ protocol on these randomly chosen values, where \mathcal{S} inputs the pairs $\left\langle m_i^0,m_i^1\right\rangle$ and \mathcal{C} inputs r_i and obtains the masks $m_i=m_i^{r_i}$ as output. In the online phase, for each $i=1,\ldots,n,\mathcal{C}$ masks its input bits b_i with r_i as $\bar{b}_i=b_i\oplus r_i$ and sends these masked bits to \mathcal{S} . \mathcal{S} responds with the masked pair of t'-bit strings $\left\langle \bar{s}_i^0, \bar{s}_i^1 \right\rangle = \left\langle m_i^0 \oplus s_i^0, m_i^1 \oplus s_i^1 \right\rangle$ if $\bar{b}_i=0$ or $\left\langle \bar{s}_i^0, \bar{s}_i^1 \right\rangle = \left\langle m_i^0 \oplus s_i^1, m_i^1 \oplus s_i^0 \right\rangle$ otherwise. \mathcal{C} obtains $\left\langle \bar{s}_i^0, \bar{s}_i^1 \right\rangle$ and decrypts $s_i^{b_i}=\bar{s}_i^{r_i} \oplus m_i$. Overall, the online phase consists of two messages of size n bits and 2nt' bits, respectively, and negligible computation (XOR of bitstrings).

4.2.3 Covert and Malicious Adversaries

SFE protocols based on garbled functions can be easily protected against covert or malicious client C, by using an OT protocol with corresponding security.

Standard SFE protocols with garbled functions which additionally protect against covert [4, 50] or malicious [83] server \mathcal{S} rely on the following cut-and-choose technique: \mathcal{S} creates multiple garbled functions \widetilde{f}_i , deterministically derived from random seeds s_i , and commits to each, e.g., by sending \widetilde{f}_i or $Hash(f_i)$ to C. In the covert case, C asks S to open all but one garbled function I by revealing the corresponding $s_{i\neq I}$. For all opened functions, C computes \widetilde{f}_i and checks that they match the commitments. The malicious case is similar, but \mathcal{C} asks \mathcal{S} to open 3/5 of the functions [110], evaluates the remaining ones and chooses the majority of their results. Additionally, it must be guaranteed that \mathcal{S} 's input into OT is consistent with the GCs as pointed out in [73], e.g., using committed, committing, or cut-and-choose OT [86]. The practical performance of cut-and-choose-based GC protocols was investigated experimentally in [87, 102]: Secure evaluation of the AES functionality (boolean circuit with 33,880 gates) between two Intel Core 2 Duos running at 3.0 GHz, with 4 GB of RAM connected by gigabit ethernet takes approximately 0.5 MB data transfer and 7 s for semi-honest, 8.7 MB / 1 min for covert, and 400 MB / 19 min for malicious adversaries [102]. In fact, an optimized implementation that uses the combination of OT optimizations of §4.2.2 allows to reduce the online time for secure evaluation of AES in the semi-honest case from 5 s to 0.5 s as shown in [54]. Further optimizations can be achieved by streaming (cf. §4.3.1). The most recent implementation result on cut-and-choose-based GC protocols [77] exploits massive parallelism in a grid computing infrastructure and reports secure evaluation of AES with security against malicious adversaries in 1.1 seconds using 256 machines on each side.

For completeness, note that cut-and-choose may be avoided with some SFE schemes, e.g., [63], which use zero-knowledge proofs of correctness of the circuit construction, and operate on committed inputs [41]. An alternative approach is the soldering approach taken in [99]. However, the elementary steps of these protocols involve public-key operations for each gate. Hence, as estimated by [102], such malicious-secure protocols often require substantially more computation than garbled functions/cut-and-choose-based protocols.

We further note that there are yet other approaches to malicious security, e.g., the IPS compiler [61] that compiles a secure multi-party computation protocol into a two-party SFE protocol. Optimizations and a concrete efficiency analysis of this protocol are given in [81].

A recent very efficient approach for security against malicious adversaries is described in [98]. Their protocol combines the GMW protocol [48] with OT extensions similar to those summarized in §4.2.2. For big enough circuits, their approach can evaluate more than 20000 gates per second, or takes 3 seconds for performing 27 secure evaluations of AES in parallel.

We mention, but do not discuss in detail the approach of [93], where the authors define and construct very efficient protocols secure against malicious players at the cost of leaking one bit of information. This notion of security is weaker than malicious security and incomparable to covert. As demonstrated in [56], this protocol can be implemented with only a slight overhead over the semi-honest version of the SFE protocol using two threads on each side.

4.3 Garbled Circuits: SFE of Boolean Circuits

We now turn to presenting the boolean-circuit-specific details for SFE of garbled functions as introduced in [119] and excellently presented in [84]. Recall, in §4.2 we left out the method of step-by-step creation of the garbled function \tilde{f} and its evaluation given the garblings of the input wires. In the following we describe how the garbled circuit is constructed and evaluated.

To construct the garbled circuit C for a given boolean circuit C, constructor S assigns to each wire W_i of the circuit two random-looking garbled values $\widetilde{w}_i^0, \widetilde{w}_i^1$ – encryptions of 0 and 1 on that wire. We now show how to perform a basic step – to evaluate a gate G_i under encryption. That is, given two garblings (one for each of the two inputs of the gate), we need to obtain the garbling of the output wire consistently with the gate function. Here the constructor S gives help to the evaluator C in the form of a garbled table \widetilde{T}_i with the following property: given a set of garbled values of G_i 's inputs, \widetilde{T}_i allows to recover the garbled value of the corresponding G_i 's output, but nothing else. This is easily done as follows. There are only four possible input combinations (and their garblings). The garbled table will consist of four entries, each of which is an encryption under a pair of input wire garblings of the corresponding output garbling. Clearly, this allows the evaluator to compute G_i under encryption, and it can be shown that \widetilde{T}_i does not leak any information [84].

This method is composable s.t. the entire boolean circuit can be evaluated gate-by-gate. This technique also applies to gates with more than two inputs, but the size of garbled tables grows exponentially in the number of gate inputs.

The above is a simple description of Yao's technique. Today, a number of optimizations exist, which we survey next (but do not discuss in detail).

4.3.1 Efficient Garbled Circuit Constructions

A summary of several constructions for garbled circuits is shown in Table 2. In the following we concentrate on the currently *most* efficient technique for garbled circuits, Garbled Row Reduced Free XOR (GRRFX) of [102], which combines free XOR gates of [75] with garbled row reduction of [96]. This technique requires less communication than the secret-sharing based technique of [102] as soon as more than 33% of the circuit's gates are XOR gates. This is achieved in almost all cases when applying the optimization techniques of [102] (see below). However, it can be proven secure only under a slightly stronger assumption than the standard model.

The GRRFX technique of [102] allows "free" evaluation of XOR gates from [75], i.e., a garbled XOR gate has no garbled table (no communication) and its evaluation consists of XOR-ing its garbled input values to obtain the garbled output value (negligible computation).

The other gates, referred to as non-XOR gates, are evaluated with a combination of the point-and-permute technique and the garbled row reduction technique of [96], i.e., each d-input non-XOR gate requires a garbled table of size $(2^d-1)t+(2^d-1)$ bit, where t is the symmetric security parameter. Creating this garbled table in the pre-computation phase requires 2^d invocations of a suitably chosen cryptographic hash function such as SHA-256 in the random oracle model. Later, for evaluation of a garbled d-input non-XOR gate, the evaluator needs only 1 invocation of the hash function as the correct entry to decrypt is determined by the permutation bits of the gate's input wires. Indeed, all known efficient GC constructions listed in Table 2 require exactly this number of hash invocations.

²In fact, it is sufficient to model the hash function as circular 2-correlation robust [23].

Table 2: Size of Efficient GC Techniques per Garbled d-Input Gate (t: Symmetric Security Parameter)

CC Taskesiana	Size of garbled tables	Free XOR
GC Technique	[bits]	[75]
Point-and-Permute [96]	$2^{d}t + 2^{d}$	yes
Garbled Row Reduction [96]	$(2^d - 1)t + (2^d - 1)$	yes
Secret-Sharing [102]	$(2^d - 2)t + 2^d$	no

Circuit Optimizations. As the costs of GC constructions for creating and transferring garbled tables grow exponentially in d, it is beneficial to optimize the circuit such that gates have small degree d while exploiting free XOR gates as much as possible. [87] propose to encode circuit components with d inputs consisting of multiple 2-input gates by a single d-input gate. Afterwards, when XOR gates are "free", these d-input gates are decomposed into 2-input gates while minimizing the number of non-XOR gates [102].

Hardware-based SFE. We note that the transfer of garbled tables can be avoided entirely when server S can send to client C a tamper-proof hardware token that generates the garbled circuit on behalf of S. The token needs to compute only symmetric key primitives, processes the gates one-by-one using a constant amount of memory, and does not need to be trusted by C [66]. Another direction for improving SFE protocols is to use a cryptographic coprocessor for costly operations [58,67]. Using trusted hardware also allows to implement OT non-interactively, called *one-time programs* in combination with GC [49,51,67].

Pre-Computation vs. Streaming. We note that most GC-based SFE implementations (e.g., [54, 87, 92, 96, 102]) follow the compilation paradigm, in which the circuit is first compiled from a high-level description and then optimized for size (see above). Although this approach requires storage linear in the size of the circuit, it is beneficial when the function is fixed and the compilation (and possibly GC creation) can be done in a pre-computation phase. When pre-computation is not feasible (e.g., in scenarios where parties make ad-hoc decisions when and what to compute securely), it is also possible to generate the circuit and its garbling with constant storage/memory: Firstly, the circuit can be compiled on-the-fly using a constant amount of memory as implemented in [54] (see discussion in the full version of [54]). Further, this stream of gates can be directly combined with the constant-memory GC creation technique of [66], and the garbled tables can be streamed directly over the network to the evaluator who evaluates them on-the-fly [55,67]. Finally, OT can be extended on-the-fly as mentioned in [59], s.t. only a constant (in the security parameter) number of public key operations is needed for an arbitrary (and unknown in advance) number of OTs. We note, however, that some circuits cannot be streamed as their evaluation requires memory linear in the circuit size [65]. The recently proposed VMCrypt library [91] as well as [55] specifically aim to maximize GC streaming. The currently fastest implementation of garbled circuits in the semi-honest setting is implemented in Java and takes approximately 10 μ s per gate [55]. Instead of compiling the entire function into a circuit first, these libraries generate sub-circuits on-the-fly. The techniques described above as well as the "use cheapest SFE block" approach advocated in our work can be also used with their architectures, resulting in corresponding performance improvements.

4.3.2 Efficient Circuit Constructions with Free XOR

As XOR gates can be evaluated "for free", the circuits to be evaluated can be optimized so that the number of non-XOR gates is minimized as described above. These tricks can improve many basic functions, some of which are summarized in Table 3. For example, addition, subtraction and comparison have cheap circuit representations (linear in the size of the inputs). Also selecting the minimum or maximum value of n values together with its index (the function evaluated in a first-price auction [96]) has linear overhead. Permuting (without duplicates) or selecting (with duplicates) n bits grows like $\mathcal{O}(n \log n)$ and hence is feasible as well. In contrast, multiplication has a relatively expensive circuit representation. Fast multiplication [70] with complexity $\mathcal{O}(\ell^{1.6})$ is more efficient than $\mathcal{O}(\ell^2)$ textbook multiplication for $\ell \geq 20$ [54].

Table 3: Efficient	Circuit	Constructions	for ℓ -Bit	Values	(Optimized for	Free XOR)
--------------------	---------	---------------	-----------------	--------	----------------	-----------

Functionality	#non-XOR 2-input gates
Addition [15]	ℓ
Subtraction, Comparison [74]	ℓ
Multiplexer [75]	ℓ
Minimum/Maximum Value + Index ^a	$2\ell(n-1) + (n+1)$
of $n \ell$ -bit values [74]	$2\epsilon(n-1)+(n+1)$
Permute n bits $[75,117]$	$n \log n - n + 1$
Select v from $u \ge v$ bits $[75, 76]$	$\left \frac{u+3v}{2}\log v + u - 2v + 1 \right $
Textbook Multiplication [74]	$2\ell^2 - \ell$
Fast Multiplication [54]	$9\ell^{1.6} - 13\ell - 34$

^aWhen only the minimum/maximum value needs to be computed but not the index, the circuit size is $2\ell(n-1)$ as described in [57].

4.3.3 Private Circuits

In some applications the evaluated function is known by one party only and should be kept secret from the other party. This can be achieved by securely evaluating a Universal Circuit (UC) which can be programmed to simulate any circuit C and hence entirely hides C (besides the number of inputs, number of gates, and number of outputs). Efficient UC constructions to simulate circuits consisting of k 2-input gates are given in [76, 113]. Generalized UCs of [104] can simulate circuits consisting of d-input gates. Which UC construction is favorable depends on the size of the simulated functionality: Small circuits can be simulated with the UC construction of [104] with overhead $\mathcal{O}(k^2)$ gates, medium-size circuits benefit from the construction of [76] with overhead $\mathcal{O}(k \log^2 k)$ gates, and for very large circuits the construction of [113] with overhead $\mathcal{O}(k \log k)$ gates is most efficient. Explicit sizes and a detailed analysis of the break-even points between these constructions are given in [104]. The recent proposal of [72] avoids the super-linear complexity of UCs, but requires $\mathcal{O}(k)$ public-key operations.

While UCs entirely hide the structure of the evaluated functionality f, it is sometimes sufficient to hide f only within a class of topologically equivalent functionalities \mathcal{F} ; this is called secure evaluation of a semi-private function $f \in \mathcal{F}$. The circuits for many standard functionalities are topologically equivalent and differ only in the specific function tables, e.g., comparison $(<,>,=,\ldots)$ or addition/subtraction. It is possible to directly evaluate the circuit and avoid the overhead of UC for semi-private functions as GC constructions of [92,96] completely hide the type of the gates from evaluator \mathcal{C} [35-38,101].

4.4 Garbled OBDDs: SFE of OBDDs

OBDDs can be evaluated securely in a way analogous to garbled circuits, as first described in [78]. We base our presentation on the natural extension of [78] described in [108, $\S 3.4.1$] and [5], which also offers a (slight) performance improvement. Alternative approaches [60, 89] based on homomorphic encryption have smaller communication overhead, but put more computational load on \mathcal{S} (public-key operations instead of symmetric operations for each decision node).

We now turn to presenting the OBDD-specific details for SFE of garbled functions. Recall, in §4.2 we left out the method of step-by-step creation of the garbled function \tilde{f} and its evaluation given the garblings of the input wires. In the following we describe how the garbled OBDD is constructed and evaluated. We note that the technique is somewhat similar to that of GCs described in §4.3.

Create Garbled OBDD. In the pre-computation phase, S generates a garbled version \widetilde{O} of the OBDD O. For this, the OBDD is first extended with dummy nodes to ensure that each evaluation path traverses the same number of variables in the same order resulting in evaluation paths of equal length. Further, OBDD nodes are randomly permuted to prevent leaking information from the sequence of steps taken by the evaluator (the start node P_1 remains the first node in \widetilde{O}). Then, each decision node P_i , labeled with boolean variable x_j , is converted into a garbled node \widetilde{P}_i in \widetilde{O} , as follows. A randomly chosen key $\Delta_i \in_R \{0,1\}^t$ is associated with each node P_i . Node's information (pointers to the two successor nodes, and their encryption keys) is encrypted with the node's key Δ_i . To preserve security,

we ensure that Δ_i is only revealed to the evaluator, if this node is reached by executing on the parties' inputs. Processing/evaluating an OBDD node is simply following the pointer to one of the two child nodes, depending on the input. Since we must prevent the evaluator from following both successor nodes, we additionally encrypt left (resp. right) successor information with the garbling of the 0-value (resp. 1-value) of P_i 's decision variable x_i .

Evaluate Garbled OBDD. It is now easy to see the corresponding OBDD evaluation procedure. \mathcal{C} receives the garbled OBDD \widetilde{O} from \mathcal{S} , and evaluates it locally on the garbled values $\widetilde{x}_1, ..., \widetilde{x}_n$ and obtains the garbled value \widetilde{z} that corresponds to the result $z = O(x_1, ..., x_n)$, as follows. \mathcal{C} traverses the garbled OBDD \widetilde{O} by decrypting garbled decision nodes along the evaluation path starting at \widetilde{P}_1 . At each node \widetilde{P}_i , \mathcal{C} takes the garbled input value $\widetilde{x}_i = \langle k_i, \pi_i \rangle$ together with the node's key Δ_i to decrypt the information needed to continue evaluation of the garbled successor node until the garbled output value \widetilde{z} for the corresponding terminal node is obtained.

Implementation Observations and Optimizations. The employed semantically secure symmetric encryption scheme can be instantiated as $\operatorname{Enc}_k^s(m) = m \oplus H(k||s)$, where s is a unique identifier used once, and H(k||s) is a pseudo-random function (PRF) evaluated on s and keyed with k, e.g., a cryptographic hash function from the SHA-2 family. Additionally the following technical improvement from [78] can be used: instead of encrypting twice (sequentially, with Δ_i and k_i^j), the successor P_{i_j} 's data can be encrypted with $\Delta_i \oplus k_i^j$. The terminal nodes are garbled simply by including their corresponding garbled output value (\tilde{z}^0 for the 0-terminal or \tilde{z}^1 for the 1-terminal) into the parent's node (instead of the decryption key Δ_i).

Efficiency. To evaluate the garbled OBDD \tilde{O} , the cryptographic hash function (e.g., SHA-256) is invoked once per decision node along the evaluation path.

The garbled OBDD \widetilde{O} for an OBDD with d decision nodes (after extension to evaluation paths of equal length) contains d garbled nodes \widetilde{P}_i consisting of two ciphertexts of size $\lceil \log d \rceil + t + 1$ bits each. The size of \widetilde{O} is $2d(\lceil \log d \rceil + t + 1) \sim 2d(\log d + t)$ bits. Overall, creation of \widetilde{O} requires 2d invocations of a cryptographic hash function.

4.4.1 Private OBDDs

The garbled OBDD reveals only a small amount of information about the evaluated OBDD to C, namely the total number d of decision nodes. We note that in many cases this is acceptable. If not, this information can be hidden by appropriate padding with dummy-nodes.

5 Composition of SFE Blocks

We now show how to convert encryptions of intermediate values between the different representations that are used in the three protocols we described. Done securely, this allows arbitrary compositions of the three techniques, and implies significant improvements to SFE.

We had already described the conversions between the plaintext values and encryptions. These conversions are only applicable for input encryption and output decryption. Intermediate values in the protocol must be converted without ever being decrypted entirely.

Fig. 3 shows the types of conversions that may occur in the composed SFE protocol. Both parties have plain values as their inputs into the protocol. These plain values, denoted as x, are first encrypted by converting them into their corresponding encrypted value (garbled value created by \mathcal{S} , denoted as \widetilde{x} , or homomorphic value encrypted under \mathcal{C} 's public key, denoted as [x], depending on which operations should be applied). After encryption the function is securely evaluated on the encrypted values, which may involve conversion of the encryptions between several representations. Finally, an encryption of the output is obtained. The encrypted outputs are decrypted by converting them into their corresponding plain output values. In the following we describe how to efficiently convert between the two types of encryptions.

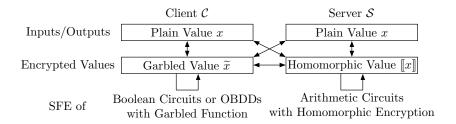


Figure 3: Composition of Secure Function Evaluation Protocols

5.1 Garbled Values to Homomorphic Values.

A garbled ℓ -bit value \widetilde{x} held by \mathcal{C} (usually obtained from evaluating a garbled function) can be efficiently converted into a homomorphic value held by \mathcal{S} by using additive blinding or bitwise encryption as described next.

5.1.1 Additive Blinding

 \mathcal{S} randomly chooses a random mask $r \in_R \{0,1\}^{\ell+\sigma}$, where σ is the statistical security parameter and $\ell+\sigma \leq |P|$ to avoid an overflow, and adds the random mask converted into garbled value \widetilde{r} to \widetilde{x} using a garbled $(\ell+\sigma)$ -bit addition circuit that computes \widetilde{X} with X=x+r. This value is converted into a plain output value X for \mathcal{C} who homomorphically encrypts this value and sends the result [X] to \mathcal{S} . Finally, \mathcal{S} takes off the random mask under encryption as $[x] = [X] \boxplus (-1)[r]$. A detailed description of this conversion protocol is given in [74].

5.1.2 Bitwise Encryption

If the bitlength ℓ of \widetilde{x} is small, a bitwise approach can be used as well in order to avoid the garbled addition circuit: \mathcal{C} homomorphically encrypts the permutation bits π_i of the garbled boolean output values $\widetilde{x}_i = \langle k_i, \pi_i \rangle$ and sends $\llbracket \pi_i \rrbracket$ to \mathcal{S} . \mathcal{S} flips those encrypted permutation bits for which the permutation bit was set as $\pi_i^0 = 1$ during creation to $\llbracket \pi_i' \rrbracket = \llbracket 1 \rrbracket \boxplus (-1) \llbracket \pi_i' \rrbracket$ or otherwise $\llbracket \pi_i' \rrbracket = \llbracket \pi_i \rrbracket$. Then, \mathcal{S} combines these potentially flipped bit encryptions using Horner's scheme as $\llbracket x \rrbracket = \llbracket \pi_i' \rrbracket | ... | \pi_1' \rrbracket$.

5.1.3 Performance Comparison

The conversion based on additive blinding requires a garbled addition circuit for $(\ell+\sigma)$ -bit values and the transfer of the garbled value \widetilde{r} corresponding to the $(\ell+\sigma)$ -bit value r, i.e., $(\ell+\sigma)(t+1)$ bits (cf. §4.2.1). When using the efficient GC technique described in §4.3.1, this requires in total $4(\ell+\sigma)(t+1)$ bits sent from \mathcal{S} to \mathcal{C} in the pre-computation phase. In the online phase, the garbled circuit is evaluated and the result is homomorphically encrypted and sent to \mathcal{S} (one ciphertext).

The conversion using bitwise encryption requires ℓ homomorphic encryptions and transfer of ℓ ciphertexts from \mathcal{C} to \mathcal{S} in the online phase. At least for converting a single bit, i.e., when $\ell=1$, this technique results in better performance.

5.2 Homomorphic Values to Garbled Values

In the following we describe how to convert a homomorphic ℓ -bit value [x] into a garbled value \tilde{x} . This protocol has been widely used to combine homomorphic encryption with garbled functions, e.g., in [5,16,18,64].

 \mathcal{S} additively blinds $\llbracket x \rrbracket$ with a random pad $r \in_R \{0,1\}^{\ell+\sigma}$, where σ is the statistical security parameter and $\ell + \sigma \leq |P|$ to avoid an overflow, as $\llbracket X \rrbracket = \llbracket x \rrbracket \boxplus \llbracket r \rrbracket$. \mathcal{S} sends the blinded ciphertext $\llbracket X \rrbracket$ to \mathcal{C} who decrypts and inputs the ℓ least significant bits of X, $\chi = X \mod 2^{\ell}$, to an ℓ -parallel OT protocol to obtain the corresponding garbled value $\widetilde{\chi}$. Then, the mask is taken off within a garbled ℓ -bit subtraction circuit which gets as inputs $\widetilde{\chi}$ and $\widetilde{\rho}$ converted from $\rho = r \mod 2^{\ell}$ as input from \mathcal{S} . The output obtained by \mathcal{C} is \widetilde{x} which corresponds to $x = X - r = \chi - \rho$.

³Note that as X - r > 0 subtraction of the ℓ least significant bits is sufficient.

Again, packing as described in $\S4.1.4$ can be used to improve efficiency of parallel conversions from homomorphic to garbled values by packing multiple ciphertexts together before additive blinding and sending them to \mathcal{C} .

6 Conclusion

We conclude with a summary of past, present, and possible future directions in practically efficient SFE.

Where We've Come From. Although the theoretical foundations of SFE have been laid over two decades ago, until recently, SFE was seen merely as a theoretical concept. Around ten years ago first SFE implementations were reported, and new primitives, such as efficient additively homomorphic encryption, have been proposed. About five years ago, coinciding with the availability of general SFE tools, a variety of privacy-preserving protocols started appearing in the research area of security, and real-life applications became within reach. In 2008 came a first major deployment of secure computation – its use in executing a nation-wide sugar beets auction in Denmark [11].

Where We Are. Today, we are on the verge of SFE gaining widespread recognition and use. Even now, the efficiency of existing protocols allows for business justification of its use in a number of scenarios. At the same time, both theoretical and applied research in SFE are experiencing a great surge in anticipation of its success. A variety of SFE techniques and their prototype implementations already exist, each with its advantages and disadvantages – in this survey we have summarized today's most efficient approaches for generic SFE and presented a unified framework in which these can be arbitrarily combined.

Where We May Be Going. With the growth of the web and social networking came the realization of the value of privacy. Governments are introducing far-reaching restrictions on data collection and use, especially in the personal health domain. SFE is a clear candidate to help achieve privacy, while enabling a variety of applications. (Of course, no single technology, not even powerful primitives such as fully homomorphic encryption, can be used as a universal solution for private computing. This is due to both impossibility results [115] and the cost barriers raised by some SFE techniques. Instead, a comprehensive approach would include SFE, secure hardware, hardened code, legal agreements, etc.) With the political and business need in place, the Moore's-law performance improvements of hardware and expected algorithmic improvements, it is clear that SFE's use will be practically justified in more and more of security- and privacy-critical applications. In the longer term, fully homomorphic encryption may become practically efficient, and enable new opportunities.

We hope that our work serves to promote secure computation beyond theoretical research communities, and helps facilitate its earlier and broader practical use.

Acknowledgements. The authors would like to thank Juan Garay and the anonymous reviewers of the Journal of Computer Security for their helpful comments. This work was supported in part by the European Commission through the ICT program under contract 216676 ECRYPT II and 216499 CACE, by the German Federal Ministry of Education and Research (BMBF) within EC SPRIDE, and by the Hessian LOEWE excellence initiative within CASED.

References

- [1] W. Aiello, Y. Ishai, and O. Reingold. Priced oblivious transfer: How to sell digital goods. In *Advances in Cryptology EUROCRYPT'01*, volume 2045 of *LNCS*, pages 119–135. Springer, 2001.
- [2] E. Allender, M. C. Loui, and K. W. Regan. Complexity classes. In M. J. Atallah, editor, Algorithms and Theory of Computation Handbook, chapter 27. CRC Press, 1999.
- [3] F. Armknecht and A.-R. Sadeghi. A new approach for algebraically homomorphic encryption. Cryptology ePrint Archive, Report 2008/422, 2008. http://eprint.iacr.org/.

- [4] Y. Aumann and Y. Lindell. Security against covert adversaries: Efficient protocols for realistic adversaries. *Journal of Cryptology*, 23(2):281–343, 2010.
- [5] M. Barni, P. Failla, V. Kolesnikov, R. Lazzeretti, A.-R. Sadeghi, and T. Schneider. Secure evaluation of private linear branching programs with medical applications. In *European Symposium on Research in Computer Security (ESORICS'09)*, volume 5789 of *LNCS*, pages 424–439. Springer, 2009.
- [6] D. Beaver. Precomputing oblivious transfer. In Advances in Cryptology CRYPTO'95, volume 963 of LNCS, pages 97–109. Springer, 1995.
- [7] M. Bellare, V. T. Hoang, and P. Rogaway. Foundations of garbled circuits. In *ACM Computer* and Communications Security (CCS'12), pages 784–796. ACM, 2012.
- [8] A. Ben-David, N. Nisan, and B. Pinkas. FairplayMP: a system for secure multi-party computation. In *ACM Computer and Communications Security (CCS'08)*, pages 257–266. ACM, 2008.
- [9] D. Bogdanov, S. Laur, and J. Willemson. Sharemind: A framework for fast privacy-preserving computations. In *European Symposium on Research in Computer Security (ESORICS'08)*, volume 5283 of *LNCS*, pages 192–206. Springer, 2008.
- [10] D. Bogdanov, R. Talviste, and J. Willemson. Deploying secure multi-party computation for financial data analysis (short paper). In *Financial Cryptography and Data Security (FC'12)*, volume 7397 of *LNCS*, pages 57–64. Springer, 2012.
- [11] P. Bogetoft, D. L. Christensen, I. Damgård, M. Geisler, T. P. Jakobsen, M. Krøigaard, J. D. Nielsen, J. B. Nielsen, K. Nielsen, J. Pagter, M. I. Schwartzbach, and T. Toft. Secure multiparty computation goes live. In *Financial Cryptography and Data Security (FC'09)*, volume 5628 of *LNCS*, pages 325–343. Springer, 2009.
- [12] B. Bollig, M. Löbbing, and I. Wegener. Simulated annealing to improve variable orderings for OBDDs. IEEE/ACM International Workshop on Logic Synthesis (IWLS'95), 1995.
- [13] B. Bollig and I. Wegener. Improving the variable ordering of OBDDs is NP-complete. *IEEE Transactions on Computers*, 45(9):993–1002, 1996.
- [14] D. Boneh, E.-J. Goh, and K. Nissim. Evaluating 2-dnf formulas on ciphertexts. In *Theory of Cryptography Conference (TCC'05)*, volume 3378 of *LNCS*, pages 325–341. Springer, 2005.
- [15] J. Boyar, R. Peralta, and D. Pochuev. On the multiplicative complexity of boolean functions over the basis $(\land, \oplus, 1)$. Theoretical Computer Science, 235(1):43–57, 2000.
- [16] J. Brickell, D. E. Porter, V. Shmatikov, and E. Witchel. Privacy-preserving remote diagnostics. In ACM Computer and Communications Security (CCS'07), pages 498–507. ACM, 2007.
- [17] J. Brickell and V. Shmatikov. Privacy-preserving graph algorithms in the semi-honest model. In Advances in Cryptology ASIACRYPT'05, volume 3788 of LNCS, pages 236–252. Springer, 2005.
- [18] J. Brickell and V. Shmatikov. Privacy-preserving classifier learning. In *Financial Cryptography* and Data Security (FC'09), volume 5628 of LNCS, pages 128–147. Springer, 2009.
- [19] R. E. Bryant. Graph-based algorithms for boolean function manipulation. IEEE Transactions on Computers, 35(8):677–691, 1986.
- [20] R. E. Bryant. On the complexity of VLSI implementations and graph representations of boolean functions with application to integer multiplication. *IEEE Transactions on Computers*, 40(2):205–213, 1991.
- [21] C. Cachin, J. Camenisch, J. Kilian, and J. Müller. One-round secure computation and secure autonomous mobile agents. In *International Colloquium on Automata*, *Languages and Programming* (*ICALP'00*), volume 1853 of *LNCS*. Springer, 2000.

- [22] S. G. Choi, K.-W. Hwang, J. Katz, T. Malkin, and D. Rubenstein. Secure multi-party computation of boolean circuits with applications to privacy in on-line marketplaces. In *The Cryptographers'* Track at the RSA Conference (CT-RSA), volume 7178 of LNCS, pages 416–432. Springer, 2012.
- [23] S. G. Choi, J. Katz, R. Kumaresan, and H.-S. Zhou. On the security of the "Free-XOR" technique. In Theory of Cryptography Conference (TCC'12), volume 7194 of LNCS, pages 39–53. Springer, 2012.
- [24] T. H. Cormen, C. E. Leiserson, R. L. Rivest, and C. Stein. *Introduction to Algorithms, Second Edition*. The MIT Press, September 2001.
- [25] I. Damgård, M. Geisler, and M. Krøigaard. Efficient and secure comparison for on-line auctions. In Australian Conference on Information Security and Privacy (ACISP'07), volume 4586 of LNCS, pages 416–430. Springer, 2007.
- [26] I. Damgård, M. Geisler, and M. Krøigaard. A correction to "efficient and secure comparison for on-line auctions". Cryptology ePrint Archive, Report 2008/321, 2008. http://eprint.iacr.org/.
- [27] I. Damgård, M. Geisler, and M. Krøigaard. Homomorphic encryption and secure comparison. Journal of Applied Cryptology, 1(1):22–31, 2008.
- [28] I. Damgård and M. Jurik. A generalisation, a simplification and some applications of paillier's probabilistic public-key system. In *Public Key Cryptography (PKC'01)*, volume 1992 of *LNCS*, pages 119–136. Springer, 2001.
- [29] I. Damgård and M. Keller. Secure multiparty AES. In Financial Cryptography and Data Security (FC'10), volume 6052 of LNCS, pages 367–374. Springer, 2010.
- [30] I. Damgård and C. Orlandi. Multiparty computation for dishonest majority: from passive to active security at low cost. In Advances in Cryptology – CRYPTO'10, volume 6223 of LNCS, pages 558–576. Springer, 2010.
- [31] I. Damgard, V. Pastro, N. P. Smart, and S. Zakarias. Multiparty computation from somewhat homomorphic encryption. In Advances in Cryptology – CRYPTO'12, volume 7417 of LNCS, pages 643–662, 2012.
- [32] R. Drechsler, B. Becker, and N. Gockel. Genetic algorithm for variable ordering of OBDDs. IEE Proceedings on Computers and Digital Techniques, 143(6):364–368, 1996.
- [33] Z. Erkin, M. Franz, J. Guajardo, S. Katzenbeisser, I. Lagendijk, and T. Toft. Privacy-preserving face recognition. In *Privacy Enhancing Technologies Symposium (PETS'09)*, volume 5672 of *LNCS*, pages 235–253. Springer, 2009.
- [34] K. B. Frikken. Practical private DNA string searching and matching through efficient oblivious automata evaluation. In *Workshop on Database Security (DBSec'09)*, volume 5645 of *LNCS*, pages 81–94. Springer, 2009.
- [35] K. B. Frikken, M. J. Atallah, and J. Li. Hidden access control policies with hidden credentials. In ACM Workshop on Privacy in the Electronic Society (WPES'04), pages 27–27. ACM, 2004.
- [36] K. B. Frikken, M. J. Atallah, and J. Li. Attribute-based access control with hidden policies and hidden credentials. *IEEE Transactions on Computers*, 55(10):1259–1270, 2006.
- [37] K. B. Frikken, M. J. Atallah, and C. Zhang. Privacy-preserving credit checking. In *Electronic Commerce (EC'05)*, pages 147–154. ACM, 2005.
- [38] K. B. Frikken, J. Li, and M. J. Atallah. Trust negotiation with hidden credentials, hidden policies, and policy cycles. In Network and Distributed System Security Symposium (NDSS'06). The Internet Society, 2006.
- [39] M. Fujita, Y. Matsunaga, and T. Kakuda. On variable ordering of binary decision diagrams for the application of multi-level logic synthesis. In European Design Automation Conference (EURO-DAC'91), pages 50–54. IEEE, 1991.

- [40] T. El Gamal. A public key cryptosystem and a signature scheme based on discrete logarithms. In Advances in Cryptology CRYPTO'84, volume 196 of LNCS, pages 10–18. Springer, 1985.
- [41] J. A. Garay, P. MacKenzie, and K. Yang. Efficient and universally composable committed oblivious transfer and applications. In *Theory of Cryptography Conference (TCC'04)*, volume 2951 of *LNCS*, pages 297–316. Springer, 2004.
- [42] R. Gennaro, C. Gentry, and B. Parno. Non-interactive verifiable computing: Outsourcing computation to untrusted workers. In *Advances in Cryptology CRYPTO'10*, volume 6223 of *LNCS*, pages 465–482. Springer, 2010.
- [43] C. Gentry. Fully homomorphic encryption using ideal lattices. In ACM Symposium on Theory of Computing (STOC'09), pages 169–178. ACM, 2009.
- [44] C. Gentry and S. Halevi. Implementing gentry's fully-homomorphic encryption scheme. In *Advances in Cryptology EUROCRYPT'11*, volume 6632 of *LNCS*, pages 129–148. Springer, 2011.
- [45] C. Gentry, S. Halevi, and V. Vaikuntanathan. A simple BGN-type cryptosystem from LWE. In Advances in Cryptology EUROCRYPT'10, volume 6110 of LNCS, pages 506–522. Springer, 2010.
- [46] D. Giry and J.-J. Quisquater. Cryptographic key length recommendation, March 2009. http://keylength.com.
- [47] O. Goldreich. Foundations of Cryptography, volume 2: Basic Applications. Cambridge University Press, 2004. Draft available at http://www.wisdom.weizmann.ac.il/~oded/foc-vol2.html.
- [48] O. Goldreich, S. Micali, and A. Wigderson. How to play any mental game. In ACM Symposium on Theory of Computing (STOC'87), pages 218–229. ACM, 1987.
- [49] S. Goldwasser, Y. T. Kalai, and G. N. Rothblum. One-time programs. In Advances in Cryptology - CRYPTO'08, volume 5157 of LNCS, pages 39–56. Springer, 2008.
- [50] V. Goyal, P. Mohassel, and A. Smith. Efficient two party and multi party computation against covert adversaries. In Advances in Cryptology – EUROCRYPT'08, volume 4965 of LNCS, pages 289–306. Springer, 2008.
- [51] V. Gunupudi and S. Tate. Generalized non-interactive oblivious transfer using count-limited objects with applications to secure mobile agents. In *Financial Cryptography and Data Security (FC'08)*, volume 5143 of *LNCS*, pages 98–112. Springer, 2008.
- [52] D. Harnik, Y. Ishai, E. Kushilevitz, and J. B. Nielsen. OT-combiners via secure computation. In Theory of Cryptography Conference (TCC'08), volume 4948 of LNCS, pages 393–411. Springer, 2008.
- [53] C. Hazay and Y. Lindell. Efficient Secure Two-Party Protocols: Techniques and Constructions. Springer, New York, NY, USA, 2010.
- [54] W. Henecka, S. Kögl, A.-R. Sadeghi, T. Schneider, and I. Wehrenberg. TASTY: Tool for Automating Secure Two-partY computations. In ACM Computer and Communications Security (CCS'10), pages 451–462. ACM, 2010. Full version available at http://eprint.iacr.org/2010/365.
- [55] Y. Huang, D. Evans, J. Katz, and L. Malka. Faster secure two-party computation using garbled circuits. In *USENIX Security Symposium (Security'11)*, pages 539–554. USENIX, 2011.
- [56] Y. Huang, J. Katz, and D. Evans. Quid-pro-quo-tocols: Strengthening semi-honest protocols with dual execution. In *IEEE Symposium on Security and Privacy (S&P'08)*, pages 216–230. IEEE, 2008.
- [57] Y. Huang, L. Malka, D. Evans, and J. Katz. Efficient privacy-preserving biometric identification. In *Network and Distributed System Security Symposium (NDSS'11)*. The Internet Society, 2011.
- [58] A. Iliev and S. W. Smith. Small, stupid, and scalable: Secure computing with Faerieplay. In ACM Workshop on Scalable Trusted Computing (STC'10), pages 41–51. ACM, 2010.

- [59] Y. Ishai, J. Kilian, K. Nissim, and E. Petrank. Extending oblivious transfers efficiently. In Advances in Cryptology – CRYPTO'03, volume 2729 of LNCS, pages 145–161. Springer, 2003.
- [60] Y. Ishai and A. Paskin. Evaluating branching programs on encrypted data. In Theory of Cryptography Conference (TCC'07), volume 4392 of LNCS, pages 575–594. Springer, 2007.
- [61] Y. Ishai, M. Prabhakaran, and A. Sahai. Founding cryptography on oblivious transfer efficiently. In Advances in Cryptology - CRYPTO'08, volume 5157 of LNCS, pages 572-591. Springer, 2008.
- [62] T. P. Jakobsen, M. X. Makkes, and J. D. Nielsen. Efficient implementation of the Orlandi protocol. In Applied Cryptography and Network Security (ACNS'10), volume 6123 of LNCS, pages 255–272. Springer, 2010.
- [63] S. Jarecki and V. Shmatikov. Efficient two-party secure computation on committed inputs. In Advances in Cryptology – EUROCRYPT'07, volume 4515 of LNCS, pages 97–114. Springer, 2007.
- [64] A. Jarrous and B. Pinkas. Secure hamming distance based computation and its applications. In Applied Cryptography and Network Security (ACNS'09), volume 5536 of LNCS, pages 107–124. Springer, 2009.
- [65] K. Järvinen, V. Kolesnikov, A.-R. Sadeghi, and T. Schneider. Efficient secure two-party computation with untrusted hardware tokens. In *Towards Hardware Intrinsic Security: Foundation and Practice*, Information Security and Cryptography, pages 367–386. Springer, 2010.
- [66] K. Järvinen, V. Kolesnikov, A.-R. Sadeghi, and T. Schneider. Embedded SFE: Offloading server and network using hardware tokens. In *Financial Cryptography and Data Security (FC'10)*, volume 6052 of *LNCS*, pages 207–221. Springer, 2010.
- [67] K. Järvinen, V. Kolesnikov, A.-R. Sadeghi, and T. Schneider. Garbled circuits for leakage-resilience: Hardware implementation and evaluation of one-time programs. In *Cryptographic Hardware and Embedded Systems (CHES'10)*, volume 6225 of *LNCS*, pages 383–397. Springer, 2010.
- [68] S. Jha, L. Kruger, and V. Shmatikov. Towards practical privacy for genomic computation. In *IEEE Symposium on Security and Privacy (S&P'08)*, pages 216–230. IEEE, 2008.
- [69] V. Kabanets and J. Cai. Circuit minimization problem. In ACM Symposium on Theory of Computing (STOC'00), pages 73–79. ACM, 2000.
- [70] A. Karatsuba and Y. Ofman. Multiplication of many-digital numbers by automatic computers. *Proceedings of the SSSR Academy of Sciences*, 145:293–294, 1962.
- [71] J. Katz and L. Malka. Secure text processing with applications to private DNA matching. In *ACM Computer and Communications Security (CCS'10)*, pages 485–492. ACM, 2010.
- [72] J. Katz and L. Malka. Constant-round private function evaluation with linear complexity. In Advances in Cryptology – ASIACRYPT'11, volume 7073 of LNCS, pages 556–571. Springer, 2011.
- [73] M. S. Kiraz and B. Schoenmakers. A protocol issue for the malicious case of Yao's garbled circuit construction. In 27th Symposium on Information Theory in the Benelux, pages 283–290, 2006.
- [74] V. Kolesnikov, A.-R. Sadeghi, and T. Schneider. Improved garbled circuit building blocks and applications to auctions and computing minima. In *Cryptology and Network Security (CANS'09)*, volume 5888 of *LNCS*, pages 1–20. Springer, 2009.
- [75] V. Kolesnikov and T. Schneider. Improved garbled circuit: Free XOR gates and applications. In International Colloquium on Automata, Languages and Programming (ICALP'00), volume 5126 of LNCS, pages 486–498. Springer, 2008.
- [76] V. Kolesnikov and T. Schneider. A practical universal circuit construction and secure evaluation of private functions. In *Financial Cryptography and Data Security (FC'08)*, volume 5143 of *LNCS*, pages 83–97. Springer, 2008.

- [77] B. Kreuter, A. Shelat, and C.-H. Shen. Towards billion-gate secure computation with malicious adversaries. In *USENIX Security Symposium (Security'12)*. USENIX, 2012.
- [78] L. Kruger, S. Jha, E.-J. Goh, and D. Boneh. Secure function evaluation with ordered binary decision diagrams. In *ACM Computer and Communications Security (CCS'06)*, pages 410–420. ACM, 2006.
- [79] K. Lauter, M. Naehrig, and V. Vaikuntanathan. Can homomorphic encryption be practical? In ACM Cloud Computing Security Workshop (CCSW'11), pages 113–124. ACM, 2011.
- [80] W. Lenders and C. Baier. Genetic algorithms for the variable ordering problem of binary decision diagrams. In Foundations of Genetic Algorithms (FOGA'05), volume 3469 of LNCS, pages 1–20, 2005.
- [81] Y. Lindell, E. Oxman, and B. Pinkas. The IPS compiler: Optimizations, variants and concrete efficiency. In Advances in Cryptology – CRYPTO'11, volume 6841 of LNCS, pages 259–276. Springer, 2011.
- [82] Y. Lindell and B. Pinkas. Privacy preserving data mining. Journal of Cryptology, 15(3):177–206, 2002
- [83] Y. Lindell and B. Pinkas. An efficient protocol for secure two-party computation in the presence of malicious adversaries. In *Advances in Cryptology EUROCRYPT'07*, volume 4515 of *LNCS*, pages 52–78. Springer, 2007.
- [84] Y. Lindell and B. Pinkas. A proof of Yao's protocol for secure two-party computation. *Journal of Cryptology*, 22(2):161–188, 2009.
- [85] Y. Lindell and B. Pinkas. Secure multiparty computation for privacy-preserving data mining. Journal of Privacy and Confidentiality, 1(1):59–98, 2009.
- [86] Y. Lindell and B. Pinkas. Secure two-party computation via cut-and-choose oblivious transfer. In Theory of Cryptography Conference (TCC'11), volume 6597 of LNCS, pages 329–346. Springer, 2011.
- [87] Y. Lindell, B. Pinkas, and N. P. Smart. Implementing two-party computation efficiently with security against malicious adversaries. In *Security in Communication Networks (SCN'08)*, volume 5229 of *LNCS*, pages 2–20. Springer, 2008.
- [88] H. Lipmaa. Verifiable homomorphic oblivious transfer and private equality test. In Advances in Cryptology – ASIACRYPT'03, volume 2894 of LNCS. Springer, 2003.
- [89] H. Lipmaa. Private branching programs: On communication-efficient cryptocomputing. Cryptology ePrint Archive, Report 2008/107, 2008. http://eprint.iacr.org/.
- [90] P. D. MacKenzie, A. Oprea, and M. K. Reiter. Automatic generation of two-party computations. In *ACM Computer and Communications Security (CCS'03)*, pages 210–219. ACM, 2003.
- [91] L. Malka. VMCrypt modular software architecture for scalable secure computation. In ACM Computer and Communications Security (CCS'11), pages 715–724. ACM, 2011.
- [92] D. Malkhi, N. Nisan, B. Pinkas, and Y. Sella. Fairplay a secure two-party computation system. In *USENIX Security Symposium (Security'08)*, 2004. http://fairplayproject.net.
- [93] P. Mohassel and M. K. Franklin. Efficiency tradeoffs for malicious two-party computation. In Public Key Cryptography (PKC'06), volume 3958 of LNCS, pages 458–473. Springer, 2006.
- [94] B. Mood, L. Letaw, and K. Butler. Memory-efficient garbled circuit generation for mobile devices. In Financial Cryptography and Data Security (FC'12), LNCS. Springer, 2012.
- [95] M. Naor and B. Pinkas. Efficient oblivious transfer protocols. In ACM-SIAM Symposium On Discrete Algorithms (SODA '01), pages 448–457. ACM Society for Industrial and Applied Mathematics, 2001.

- [96] M. Naor, B. Pinkas, and R. Sumner. Privacy preserving auctions and mechanism design. In Electronic Commerce (EC'99), pages 129–139. ACM, 1999.
- [97] J. B. Nielsen. Extending oblivious transfers efficiently how to get robustness almost for free. Cryptology ePrint Archive, Report 2007/215, 2007. http://eprint.iacr.org/.
- [98] J. B. Nielsen, P. S. Nordholt, C. Orlandi, and S. S. Burra. A new approach to practical activesecure two-party computation. In Advances in Cryptology – CRYPTO'12, volume 7417 of LNCS, pages 681–700. Springer, 2012.
- [99] J. B. Nielsen and C. Orlandi. LEGO for two-party secure computation. In *Theory of Cryptography Conference (TCC'09)*, volume 5444 of *LNCS*, pages 368–386. Springer, 2009.
- [100] P. Paillier. Public-key cryptosystems based on composite degree residuosity classes. In *Advances in Cryptology EUROCRYPT'99*, volume 1592 of *LNCS*, pages 223–238. Springer, 1999.
- [101] A. Paus, A.-R. Sadeghi, and T. Schneider. Practical secure evaluation of semi-private functions. In *Applied Cryptography and Network Security (ACNS'09)*, volume 5536 of *LNCS*, pages 89–106. Springer, 2009. http://www.trust.rub.de/FairplaySPF.
- [102] B. Pinkas, T. Schneider, N. P. Smart, and S. C. Williams. Secure two-party computation is practical. In Advances in Cryptology – ASIACRYPT'09, volume 5912 of LNCS, pages 250–267. Springer, 2009.
- [103] R. Rudell. Dynamic variable ordering for ordered binary decision diagrams. In *IEEE/ACM International Conference on Computer-Aided Design (ICCAD'93)*, pages 42–47. IEEE, 1993.
- [104] A.-R. Sadeghi and T. Schneider. Generalized universal circuits for secure evaluation of private functions with application to data classification. In *International Conference on Information Security and Cryptology (ICISC'08)*, volume 5461 of *LNCS*, pages 336–353. Springer, 2008.
- [105] A.-R. Sadeghi, T. Schneider, and I. Wehrenberg. Efficient privacy-preserving face recognition. In International Conference on Information Security and Cryptology (ICISC'09), LNCS. Springer, 2009.
- [106] T. Sander and C. Tschudin. Protecting mobile agents against malicious hosts. In *Mobile Agents* and *Security*, volume 1419 of *LNCS*, pages 44–60. Springer, 1998.
- [107] T. Sander, A. Young, and M. Yung. Non-interactive cryptocomputing for NC^1 . In Foundations of Computer Science (FOCS'99), pages 554–566. IEEE, 1999.
- [108] T. Schneider. Practical secure function evaluation. Master's thesis, University of Erlangen-Nuremberg, February 27, 2008. http://thomaschneider.de/papers/S08Thesis.pdf.
- [109] A. Schröpfer, F. Kerschbaum, and G. Müller. L1 a programming language for mixed-protocol secure computation. In *IEEE International Computer Software and Applications Conference (COMPSAC'11)*, pages 298–307. IEEE, 2011.
- [110] A. Shelat and C.-H. Shen. Two-output secure computation with malicious adversaries. In *Advances in Cryptology EUROCRYPT'11*, volume 6632 of *LNCS*, pages 386–405. Springer, 2011.
- [111] N. P. Smart and F. Vercauteren. Fully homomorphic encryption with relatively small key and ciphertext sizes. In *Public Key Cryptography (PKC'10)*, volume 6056 of *LNCS*, pages 420–443. Springer, 2010.
- [112] J. R. Troncoso-Pastoriza, S. Katzenbeisser, and M. U. Celik. Privacy preserving error resilient DNA searching through oblivious automata. In *ACM Computer and Communications Security* (CCS'07), pages 519–528. ACM, 2007.
- [113] L. G. Valiant. Universal circuits (preliminary report). In ACM Symposium on Theory of Computing (STOC'76), pages 196–203. ACM, 1976.

- [114] M. van Dijk, C. Gentry, S. Halevi, and V. Vaikuntanathan. Fully homomorphic encryption over the integers. In *Advances in Cryptology EUROCRYPT'10*, volume 6110 of *LNCS*, pages 24–43. Springer, 2010.
- [115] M. van Dijk and A. Juels. On the impossibility of cryptography alone for privacy-preserving cloud computing. In *USENIX Workshop on Hot Topics in Security (HotSec'10)*. USENIX, 2010.
- [116] H. Vollmer. Introduction to Circuit Complexity: A Uniform Approach. Springer, Secaucus, NJ, USA, 1999.
- [117] A. Waksman. A permutation network. Journal of the ACM, 15(1):159–163, 1968.
- [118] P. Woelfel. Bounds on the OBDD-size of integer multiplication via universal hashing. *Journal of Computer and System Sciences*, 71(4):520–534, 2005.
- [119] A. C. Yao. How to generate and exchange secrets. In Foundations of Computer Science (FOCS'86), pages 162–167. IEEE, 1986.