P2PAM: a Framework for Peer-to-Peer Architectural Modeling based on PeerSim *

Matteo Agosti Distributed Systems Group Information Technology Department University of Parma (Italy) agosti@ce.unipr.it

Francesco Zanichelli Distributed Systems Group Information Technology Department University of Parma (Italy) zanichelli@ce.unipr.it

ABSTRACT

A peer-to-peer architectural model defines an overlay network topology and a routing strategy. If these aspects are tied together by a deterministic logical model, we say that the architecture is structured. Otherwise, we say it is unstructured.

Based on these assumptions, in recent years many complex P2P architectural models have been defined, their performance evaluation being carried out mainly by means of simulative tools. However, there is an emerging need for a general-purpose tool, enabling large-scale overlay network simulations, yet also providing ready-to-use complex building blocks. The widely known PeerSim simulator addresses the first issue quite effectively, although it appears quite limited with respect to several important aspects, *i.e.* churn modeling.

In this paper we propose P2PAM as a PeerSim enhancement providing a rather complete framework for peer-to-peer architectural modeling. P2PAM effectiveness is demonstrated by showing how it has been used to rapidly develop simulations of two interesting systems, namely JXTA and HALO.

Categories and Subject Descriptors

C.2.4 [Computer-Communication Networks]: Distributed Systems; C.4 [Performance of Systems]

Permission to make digital or hard copies of all or part of this work for personal or classroom use is granted without fee provided that copies are not made or distributed for profit or commercial advantage and that copies bear this notice and the full citation on the first page. To copy otherwise, to republish, to post on servers or to redistribute to lists, requires prior specific permission and/or a fee. SIMUTOOLS 2008, March 03-07, Marseille, France Copyright © 2008 ICST 978-963-9799-20-2 DOI 10.4108/ICST.SIMUTOOLS2008.3029 Michele Amoretti Distributed Systems Group Information Technology Department University of Parma (Italy) amoretti@ce.unipr.it

Gianni Conte Distributed Systems Group Information Technology Department University of Parma (Italy) conte@ce.unipr.it

1. INTRODUCTION

Successful deployment of extensive Virtual Organizations calls for efficient workload distribution and high resource availability. These goals cannot be fully guaranteed by the client/server approach, due to the fact that user-owned resources may remain unused. Furthermore, shared resources are usually published/searched through a centralized repository or broker, thus introducing single points of failure and possibly yielding to scalability issues. It is also for these reasons that peer-to-peer interaction has emerged as a promising new paradigm for distributed computing, aiming at efficient workload distribution and high resource availability [2]. The main idea behind the peer-to-peer paradigm is that each peer, *i.e.* each participant, can act both as a client and as a server *in the context of some application*.

A peer-to-peer architectural model defines an overlay network topology and a routing strategy. If these aspects are correlated by a deterministic logical model, we say that the architecture is *structured*. This is the case, for example, of a peer-to-peer system in which nodes and message identifiers are taken from the same space, the overlay network topology is a tree, and propagation is based on choosing the neighbor whose identifier is mostly similar to the message identifier. On the other hand, if there is no underlying deterministic logical model, we say that the architecture is *unstructured*. Moreover, topologies can be classified as centralized, partially centralized (hybrid), and decentralized (pure), according to the taxonomy of physical networks proposed by Paul Baran in the early sixties [6].

In most cases, it is overly difficult to characterize the performance of a peer-to-peer architectural model by means of analytical tools. On the contrary, simulation studies allow the characterization of the large number of parameters which typically define the behaviour of a peer-to-peer network. However, there is an emerging need for a general-purpose tool, enabling large-scale overlay network simulations, yet also providing ready-to-use complex building blocks. The PeerSim simulator [12], written in Java, addresses the first

 $^{^{*}\}mathrm{Conference}$ name: SIMUTools, March03-07, 2008, Marseille, France. ISBN 978-963-9799-20-2

issue quite effectively, but it appears quite limited with respect to several important aspects, *i.e.* churn modeling. In this paper we propose P2PAM ¹ as a PeerSim enhancement, providing an almost complete framework for peer-to-peer architectural modeling. The purpose of P2PAM is to provide a generic API to implement simulations of most P2P systems, with minor coding effort.

The effectiveness of P2PAM is demonstrated by showing how it has been used to rapidly develop simulations of two comparable routing protocols: JXTA-SRDI, which is the default solution in JXTA [19], and HALO, a solution we designed in order to exploit the peculiarities of scale-free network topologies.

The paper is organized as follows. Related work on peerto-peer simulators is discussed in section 2. The P2PAM framework is described in section 3, starting from its general organization and basic class structure to advanced features such as network dynamics management. Section 4 illustrates the P2PAM-based simulation of JXTA-SRDI and HALO, with different overlay network topologies. Finally, an outline of open issues concludes the paper.

2. RELATED WORK

The simulative approach is becoming the most common technique to study overlay networks and P2P applications. The cost of implementing a solution into a simulation environment is considerably lower than what is required to realize a similar experiment on geographical networks. Specifically, the number of computational resources needed is lower and the simulated model can be built to be more realistic than any other tractable mathematical model. The use of a simulation environment may enable the detailed evaluation of architectural models and allow for an high reuse of code when the devised solution will be experimented in the real world.

We analyzed different simulators and realized that no commonly agreed reference architecture exists yet; additionally, only few P2P-related papers report about the simulation environment used to obtain the presented results. The absence of standards leads to the lack of common analysis instruments and makes impossible to reproduce and verify results with different simulators than those used to obtain the original results.

In order to choose the proper simulation environment to be used as starting point for the development of P2PAM, we evaluated different systems according to a set of criteria similar to those presented in [15]:

- *Simulation Architecture*: the operation and the design of the simulator.
- Usability: how easy the simulator is to learn and use.
- *Extensibility*: the possibility to modify the standard behavior of the simulator in order to support specific protocols.

- *Configurability*: how easily the simulator can be configured and with which level of detail.
- *Scalability*: the ability to simulate how a P2P protocol scales with thousands, or more, nodes.
- *Statistics*: how much the results are expressive and easy to manipulate.
- *Reusability*: the possibility to use the simulation code to write the real application.

The most used system for simulating application level protocols is NS-2 Network Simulator [20], even if it was originally designed to work at network level. NS-2 is written in C++ and uses the object-oriented paradigm. It offers a discreteevent model and an OTcl [18] interpreter as a front-end. However, as NS-2 models both physical and link substrates with high level of detail, it is not very scalable, that is the maximum network size amounts to few hundred nodes.

P2PSim [11] is a discrete-event simulator for structured overlay networks written in C++. P2PSim supports several peer-to-peer protocols including the recent Koorde and Kademlia, however the different underlaying network models are implemented with a rather abstract level of detail. The lack of documentation makes it hard to extend P2PSim, whereas its scalability is limited to a maximum of $3 \cdot 10^3$ nodes.

Overlay Weaver [16] is a peer-to-peer overlay construction toolkit written in Java, that provides a common API for higher-level services and a set of routing algorithms like Chord, Kademlia and Koorde. The toolkit contains a socalled Distributed Environment Emulator which invokes and hosts multiple instances of Java applications on a single computer; due to the threads limits imposed by the Java Virtual Machine, the scalability is limited to $4 \cdot 10^3$ nodes. Unfortunately the emulator does not provide network statistics, thus limiting its utilisation as a simulator.

PlanetSim [21] is a discrete-event simulator developed in Java, that offers a layered and modular architecture. Distributed services in the simulator uses the Common API for structured overlays enabling the reusability of simulation code to experimentation code running in the Internet. As for OverlayWeaver, it is not possible to collect statistics from the simulation outputs. PlanetSim offers a network layer wrapper which allows to port the simulation code to real networks like PlanetLab; however, this partial support for network protocols limits the scalability, making Planet-Sim able to simulate networks with size in the order of 10^5 nodes.

PeerSim [12] enables the simulation of structured and unstructured networks by using either a cyclic model or a discrete-event mode. It is completely written in Java and offers a well documented lightweight API that makes it easy to modify the standard behavior of the simulator. PeerSim enables the implementation of personalized components, socalled observers, in order to export custom statistical indicators on the simulation results. PeerSim offers the best scalability among analyzed simulators as it can reach up to 10^6 nodes by using the cyclic model. The event model is less

¹http://dsg.ce.unipr.it/research/P2PAM/p2pam.html

efficient than the cyclic one, but is more realistic because it enables the simulation of protocol stacks. PeerSim can be configured by means of a plain text file, defining scheduling and parameter values for each component. Developers can easily access the configuration manager in order to make more customizations.

3. P2PAM

The PeerSim architecture was designed in order to provide a simple API to develop application level P2P protocols and simulate their execution. The result is a set of simple Java classes with the purpose of showing how to use the static objects that represents network nodes rather than give a starting point for the development of extensions. PeerSim comes with few simple topologies and network observers, but it lacks any routing protocol. Moreover, the concept of node is extremely simplified and the concept of *resource* is never specified.

The real advantage of PeerSim is the engine that supports many extensible and pluggable components, with a flexible configuration mechanism, but the researcher that wants to evaluate its own protocols has to build everything from the scratch. Since the community of P2P researchers is large, this can result in many non-interoperable or differently optimized packages (the NS-2 experience is emblematic, in this sense).

The basic idea of P2PAM is to add another abstraction layer to PeerSim in order to let the developer focus only on routing protocol implementation and performance analysis. P2PAM comes with a set of network topologies defined across a protocol-level interface which simplifies the task of routing protocol development. The concept of node has been extended in order to make it more similar to a real peer node, with estensible data structures storing local resource descriptions, search queries, etc. A simulation automator has been introduced in order to simplify the task of simulating network dynamics (churn, publication and search) using a simple scripting language, rather than writing Java code and re-compiling each time.

3.1 Organization of the Framework

P2PAM has been divided into packages, each one addressing a specific aspect of the simulation. The root package is org.dsg.p2pam and contains the following sub-packages:

- automator including the Simulation Automator's classes;
- init including the default node initializer;
- node including node data structure classes;
- observer including network and resource observers;
- routing including the routing protocols reference implementation;
- topology including network topology classes;
- util including classes for key generation, resource distribution and configuration file management.

Each package provides a set of basic interfaces and reference implementations.

3.2 Node Data Structure

The node package contains node-related data structures and functionalities. In particular, the NodeDataCollector class, which implements PeerSim's Protocol interface, provides get and set methods for managing the basic features of each peer:

- type (leaf or supernode)
- unique identifier
- availability (is the node public?)
- list of local resources
- list of cached queries

Clearly, the NodeDataCollector class can be extended in order to add architecture-specific features.

3.3 Node Initializer

The init package provides the necessary tools to initialize network nodes and distribute resources according to a specific strategy (*i.e.* Zipf, uniform, etc.). The Nodelnizializer class processes the network node-by-node, doing the following:

- determine if the node is public, according to a maximum number of public nodes;
- determine if the node is supernode or leaf;
- assign to the node a set of resources whose size is evenly distributed between a minimum and maximum amount.

The role of a node initializer is to allow the full setup of each node, except link establishment which is performed by topology constructors.

3.4 Topology Constructors

The topology package provides the TopologyBuilder abstract class, which extends PeerSim's WireGraph class. The latter declares an abstract method wire(), whose implementation (in a subclass) should create connections among all nodes of the overlay network, according to some strategy. The TopologyBuilder declares two more methods, addNode(), and removeNode(), whose implementation should allow to add and remove single nodes. This feature is important for simulating node arrivals and departures (*i.e.* churn, see section 3.6), but also because topology configuration algorithms are based either on wiring or rewiring among all N nodes or on node by node growth.

The following subsections describe two well-known stochastic models for the characterization of network topologies. These models have been applied to a wide range of complex systems, not only computer networks but also social networks, neural networks, etc. We know there are other stochastic models which specifically apply to computer networks at the router level [22, 8], in which the peer-to-peer paradigm is an intrinsic factor. But the models we have chosen to describe here and to implement in the first version of P2PAM are more representative of the **TopologyBuilder** capabilities.

3.4.1 Purely Random Networks

The first and most investigated random graph model has been introduced by Erdös and Rényi (*ER model*). Networks based on the ER model have N nodes, each one connected to an average of $\alpha = \langle k \rangle$ nodes. The presence or absence of a link between two nodes is independent of the presence or absence of any other link, thus each link can be considered to be present with independent probability p. For large N, the node degree distribution [7]

$$P(k) = P\{\text{node degree} = k\}$$

converges to a Poisson function

$$P(k) = \frac{\alpha^k e^{-\alpha}}{k!} \qquad \text{with } \alpha = \langle k \rangle = \sigma^2 \qquad (1)$$

An example of such node degree distribution is shown in figure 1.

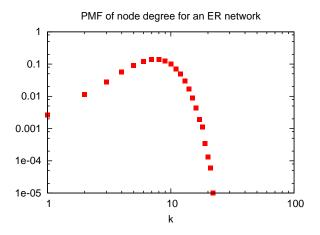


Figure 1: Node degree distribution for a simulated $(N = 10^5 \text{ nodes})$ purely random network, with average node degree $\alpha = 7$ (in log scales).

Provided in topology package along with its base abstract class TopologyBuilder, the ERTopologyBuilder class implements the ER model. Given the size of the network, the wire method creates a link between each couple of nodes with probability p.

3.4.2 Scale-free Networks

Purely random networks are fairly homogeneous, *i.e.* each node has approximatively the same number of links. Studies about many real networks (such as the World Wide Web) have shown inhomogeneous topology configurations, for which the node degree distribution decays as *power law* [17, 14] function:

$$P(k) = ck^{-\tau} \tag{2}$$

with $\tau > 1$ (to be normalizable), and

$$c = \left[\sum_{k=1}^{\infty} k^{-\tau}\right]^{-1} = \left[\zeta(\tau)\right]^{-1}$$
(3)

where $\zeta(\cdot)$ is the Riemann zeta function. These networks are called *scale-free*, because their separation degree growth is sublinear with respect to N. In particular, if $2 < \tau < 3$, the diameter is $d \sim \ln \ln N$ [9]. Even if the number of nodes strongly increases, the mean distance between two nodes remains the same.

Barabási and Albert proposed a simple model (called *BA* model) [4, 5, 1] to construct scale-free networks with $\tau \simeq 3$. The BA model is based on two ingredients: growth (*i.e.* N should not be fixed in advance), and preferential attachment (*i.e.* the probability with which a new node connects to the existing nodes is not uniform as in Poisson random networks). P2PAM provides a BA model implementation, for which each new node joining the network connects to m existing nodes of the system, with probability $\Pi(k, N)$ that the (N+1)-th node will be connected to any node with degree k being dependent on the node degree k of that node.

The most elegant way of deriving the node degree distribution of a network constructed with the BA model, is the *master-equation approach* proposed by Dorogovtsev and Mendes [10]. The resulting PMF is

$$P(k) = \frac{2m(m+1)}{k(k+1)(k+2)} \simeq 2m^2 k^{-3} \quad \forall k \ge m$$
(4)

which is a power law with exponent $\tau = 3$.

Figure 2 illustrates the node degree distribution of network based on the BA model.

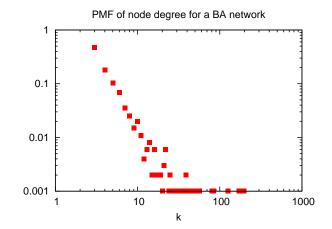


Figure 2: Node degree distribution for a simulated $(N = 10^5 \text{ nodes})$ BA network, with m = 3 and $N_0 = 5$.

Provided in topology package along with its base abstract class TopologyBuilder, the BATopologyBuilder class implements the BA model. Since this model puts the emphasis on capturing the network dynamics (growth, preferential attachment), the wire method relies on addNode to connect the *i*-th node to *m* nodes selected among the i - 1 already connected nodes.

3.5 **Resource Replication and Popularity**

By replication, we mean the number of nodes that have a particular resource. Popularity determines the frequency of queries for individual resources. We assume that there are m resources of interest, and q_i represents the relative popularity, in terms of number of queries issued for it, of the *i*th resource. Values are normalized, *i.e.*

$$\sum_{i=1}^{m} q_i = 1$$

Examples of popularity are:

- Uniform: $q_i = 1/m$
- Zipf-like: $q_i \propto 1/i^{\tau}$ with τ close to 1

We assume that each resource is replicated on r_i nodes, and the total number of resources in the network is M.

$$\sum_{i=1}^{m} r_i = M$$

Examples of replication distributions are:

- Uniform: $r_i = M/m$
- Proportional: $r_i \propto q_i$
- Square-root: $r_i \propto \sqrt{q_i}$
- Zipf-like: $r_i \propto 1/i^{\tau}$ with τ close to 1

The square-root replication minimizes the overall search traffic [13], and can be obtained with the *path replication* strategy: when a search succeeds, the resource is stored at all nodes along the path from the requester node to the provider node. This is quite straightforward if the resource is a file, but difficult for other types of resources (*e.g.* services).

P2PAM allows to choose the resource distribution, but also to define, for each node, the minimum and maximum number of owned resources.

3.6 Network Dynamics

3.6.1 Churn

Node arrival and departure (*churn*) has many effects, in a P2P system: data unavailability, routing table inconsistency, overlay network fragmentation. Adequate strategies must be implemented in order to guarantee the system's adaptivity to any churn rate, resulting in a constant performance degree of all its functionalities.

P2PAM allows to simulate the dynamics of a network topology by allowing to introduce node departures, which can be combined with previously described network growth models. In this section we illustrate the parameters which are involved in this process.

Peer departures begin after nodes_before_departures nodes have joined the network. At this point, for every new node joining the network, a random number in [0, 1] is generated and compared with departure_probability. If higher, there are node departures. The number of leaving nodes is computed as randomly generated percentage of the number of connected nodes. Three parameters allows to characterize this phase: min_departures_percentage, max_departures_percentage and max_departures, the latter being an absolute limit to the number of departures for step.

Leaving nodes can be randomly chosen, or not. For example, in a scale-free network, it could be assumed that highly connected nodes are stable. In this case the possible strategy for deciding if a randomly chosen node must leave the network is to compare its node degree with the average one: if higher, the node does not leave the network. To add more realism, the hub_departure_probability parameter can be used to set a leaving probability also for highly connected nodes. The same parameters can be used for many different strategies.

It is also possible to define the fraction of nodes which notify (e.g. to their neighbors) their intention to leave the network. Otherwise, the departure is considered as node failure, which will be managed asynchronously by the network.

It is also possible to configure an oscillatory behavior, in which the network size alternately decreases from and increases to an established size value. The number of ripples is defined by the waves parameter. Each ripple is characterized by a number of departures comprised between the wave_min_departures and wave_max_departures values. The oscillation ends once the number of departures has been compensated by the number of arrivals. Of course, all parameters can be set in order to achieve particular behaviors, such as the complete wipeout of the network.

3.6.2 Publication and Search

The routing package includes the RoutingProtocol abstract class, which declares two abstract methods: publish() and search(). The concretization of the publish() method must provide routing mechanisms for spreading resource descriptors (*e.g.* key identifiers) all over the network, according to a specific strategy (*e.g.* Gnutella, Chord, etc.). Similarly, the search() method must realize a resource discovery process (keyword-based, ontology-based, etc.). Two implementations of the RoutingProtocol abstract class are discussed in section 4.

3.7 Simulation Automator

Oftentimes the evaluation of a P2P routing protocol involves the simulation of different behaviors in terms of network churn, search and publication of services. In order to do this, the developer must continuously modify the source code and recompile everything. To simplify this process, P2PAM provides a SimulationAutomator, which is a parser of a basic scripting language that enables the configuration of the simulations without the need to recompile the source code. At this very early stage of development, the automator, which is a simple PeerSim control, takes as unique parameter a script file that defines the network dynamics through a list of <action, amount> pairs. The action field can assume the following values:

- add simulates the entrance of amount new nodes into the network;
- fail simulates the failure of amount node into the network;

- remove simulates the clean disconnection of amount nodes of the network;
- publish simulates the publication of amount resources, randomly chosen from those available in node caches;
- search simulates amount search queries.

A typical use case is to grow a network until it reaches a fixed size, and then start executing different kinds of action. The simulation stops when all actions have been completed, according to their amount value.

Despite the simplicity of this syntax we were able to simulate different network dynamic behaviors without recompiling our code. We have planned to extend the SimulationAutomator in order to use XML as scripting language, and to support the simulation of complex network dynamics, such as concatenations of different evolution phases.

3.8 Observers

To record data during a simulation and to compute performance indices, P2PAM provides specific classes, called observers, which access the graph structure of the network and analyze:

- the overlay network topology (distribution of the node degree, average connected distance, clustering coefficient);
- the distribution of resources and resource advertisements;
- the data structure of each node (*e.g.* its knowledge base);
- the results of the search processes (query hit ratio, precision and recall);

Since the network topology changes dynamically during the publication and search processes, it is possible to define multiple observation instants, at which different *shots* are taken.

Observed connections can be stored in a file for further reuse (with PeerSim's WireFromFile class). This feature is useful to quickly debug routing protocols, avoiding to repeat the construction of the topology.

4. EXPERIMENTAL EVALUATION

This section illustrates the simulation of two interesting routing strategies, *i.e.* JXTA-SRDI and HALO, with different unstructured network topologies. The two protocols have been implemented in P2PAM respectively in the JxtaRoutingProtocol and HaloRoutingProtocol classes, both based on the RoutingProtocol abstract class described in section 3.

4.1 JXTA Routing

Project JXTA [19], originally conceived by Sun Microsystems, and designed with the participation of a growing number of experts from academic institutions and industry, defines a generic peer-to-peer network overlay usable to implement a wide variety of applications and services. The JXTA platform provides core building blocks (IDs, advertisements, peergroups, pipes) and a default set of core policies, which can be replaced if necessary.

JXTA-SRDI is the default protocol for message routing for resource sharing and discovery in JXTA networks. It is based on two components: the *Shared Resource Distributed Index (SRDI)*, and the *loosely-consistent DHT walker*. The SRDI module implemented in each JXTA peer is used on one hand to extract entries from resource advertisements and push them to the network, and on the other hand for lookups. The walker is used for routing when no index information is locally available.

JXTA supernodes are called rendezvous super-peers, while leaf nodes are called edge peers. Resources, services, peers and peergroups are described by XML documents, the socalled advertisements. When an advertisement is published by an edge peer (E1), its entries (which are attribute-value pairs) are sent to the connected supernode (R1). Supernodes store the entries in dynamic indexes including also, for each entry, the ID of the peer which originated them and an expiration time. Moreover, each index entry is replicated from supernode R1 to another supernode in R1's peerview using a DHT function. In details, the 160 bit SHA1 hash address space is evenly divided amongst the ordered peerview (sorted by peer ID), so an index entry is routed by hashing its value and mapping its location in the peerview (suppose R11). If the peerview is > 3, each index entry is also replicated to the neighbors of R11 (+1 and -1 in the ordered)peerview, represented as circular list).

Search is based on the same DHT function, but also on a limited range walker to resolve inconsistency of the DHT within the dynamic rendezvous network. Queries are messages which contain advertisement entries (attribute-value pairs). If a query is sent by an edge peer (E2), it reaches the connected supernode (R2). Once R2 receives the query, it first attempts to match it locally. Then R2 forwards the query to another supernode in R2's peerview (suppose R22) using the DHT function. The more the rendezvous network is near to completeness, *i.e.* the peerview is consistent across all supernodes, the more the DHT-based routing algorithm is efficient. To compensate for any peerview skew, a *limited range walker* is used. For example, suppose R22 fails to match the query, and its peerview is

R20 R21 *R22* R23

Assume that R20 and R21 have the same peerview than R22, while R23 has the following peerview:

R23 R24 R25

Thus an R22 originated limited range walker query is walked to R21 with a TTL (time to live, *i.e.* maximum number of hops) of 2, and to R23 with a TTL of 1, where the TTL is adjusted to 2 on R23 and walked to R25. Of course there is a maximum value over which the TTL cannot be set, even if the peerview of a supernode is very large. In case of query hit, the response is forwarded to the query originator (in this case, edge E2). The strategy is summarized in algorithm 1.

4				
	if (publication) then			
	save locally			
3:	end if			
4:	if (search) then			
	match locally			
6:	end if			
7:	if (leaf peer) then			
	send message to supernode			
9:	end if			
10:	if (supernode) then			
11:	if ((message from leaf peer) (local message)) then			
12:				
	tion			
13:	send message to target t supernode neighbor			
14:	if ((publication) & (peerview > 3)) then			
15:	send message to $t+1$ and $t-1$ supernode neigh-			
	bors			
16:	end if			
17:	end if			
18:	if (message from supernode) then			
19:	if ((search) && (no local match)) then			
20:				
21:	end if			
22:	end if			
23:	end if			
Algorithm 1: JXTA message routing.				

Algorithm 1: JXTA message routing.

4.2 HALO Routing

Our HALO protocol is based on high-degree node search, for which messages are routed choosing at each step the highestdegree neighbor, and using the DHT function for corrections and for the final hop. The idea for this strategy comes from the observation that the pseudo-DHT strategy adopted by JXTA gives its best when the supernode network is highly connected. HALO routes messages towards best connected nodes, and uses the same DHT function used by JXTA if neighbors are less connected than current peer, and for the final step. If many neighbors have the same highest node degree, the target is chosen by proximity of its ID with the message ID. Algorithm 2 summarizes the HALO strategy. Note that search and publishing strategies are exactly symmetrical. The maximum number of hops for a message is *TTL*.

4.3 Performance Comparison

One of the issues which arise when simulating a complex architectural model is the out-of-hand growth of memory requirements, in particular when the network size increases by factors of ten. The system we used to run the tests is a dual processor 2GHz AMD Opteron 246 (a 64bit machine) with 1024KB cache and 6GB RAM, equipped with Linux kernel 2.6.5-7.283, and Java Standard Edition version 1.5.0 10-b03. With this platform we were able to simulate 10^6 node networks, but since the focus of this work is to evaluate the flexibility of P2PAM as a tool for rapid application protocol development, we chose to limit the network size to 10^5 nodes in order to shorten the execution time of each configuration. We set the fraction of supernodes to 5% of the network size, since it is a realistic value for JXTA (as we illustrated in a previous work [3]).

We chose to operate only on a significant set of parameters, such as the *TTL of service discovery messages*, the *average* node degree α of the ER topology, and the *initial node de*gree m of the BA topology. Other variables have been fixed

b' ond it
24: end if 25: end if
3: send message to target t supernode neighbor
tion
22: find target supernode neighbor t using DHT func-
21: if $(Hops == TTL - 1)$ then
9: end if 20: end if
8: send message to target t supernode neighbor 9: end if
tion
7: find target supernode neighbor t using DHT func-
6: else
5: send to chosen supernode neighbor
$ID \simeq message ID$
4: choose highest degree supernode neighbor with
degree) then $n \geq 1$ supernode neighbors with higher
2: search for supernode neighbor with higher degree 3: if (found $n \ge 1$ supernode neighbors with higher
1: if $(Hops < TTL - 1)$ then
0: if (supernode) then f_{f} (Here f_{f} (TTL 1) then
9: end if
8: send message to supernode
7: if (leaf peer) then
6: end if
5: match locally
4: if (search) then
3: end if
1: if (publication) then 2: save locally

to reasonable values, minimally affecting the computational complexity.

Each node is interested in a limited number of resources among the whole set of resources which are spread in the network with replication according to a Zipf-like distribution. We considered 10000 different resources, with 5 to 15 resources for each node. Obviously the probability of having a particular resource increases with the size of the network.

The query hit ratio (QHR) is the fraction of successful queries, *i.e.* queries with at least one useful response. Typically, QHR values over 90% denote high efficiency of the search algorithm, but also a good distribution of resource advertisements in the network.

4.3.1 JXTA-SRDI vs HALO Efficiency for Different TTL Values

Figures 3 and 4 illustrate, for JXTA-SRDI and HALO, how the QHR changes depending on the TTL, for three different sizes of the network, considering both ER and BA topologies.

The number of different resources is an important parameter. We observe that the QHR, for both routing algorithms, is significantly influenced by the network size. The Zipf-like resource distribution does not guarantee that all categories are present, unless the network size is greater than the ratio between the number of categories and the average number of peer resources.

Finally we observe that with ER topology JXTA-SRDI is slightly more efficient than HALO. Their performance indicators converge for high TTL values. With BA, under a TTL threshold JXTA-SRDI performs better than HALO,

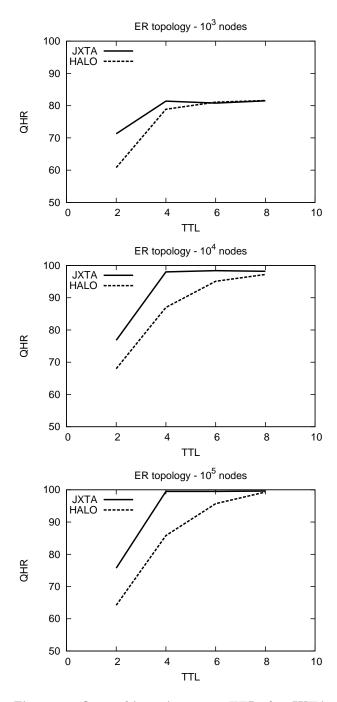


Figure 3: Query hit ratio versus TTL, for JXTA-SRDI and HALO strategies, with ER topology model. Three network sizes have been considered: respectively with 10^3 , 10^4 , and 10^5 nodes.

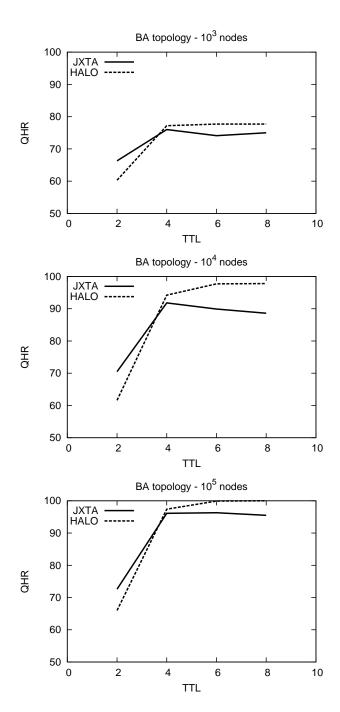


Figure 4: Query hit ratio versus TTL, for JXTA-SRDI and HALO strategies, with BA topology model. Three network sizes have been considered: respectively with 10^3 , 10^4 , and 10^5 nodes.

Table 1: JXTA efficiency in ER topologies for different α values.

α	Query Hit Ratio
3	90.3
5	97.5
7	99.5
9	99.9
11	96.3

Table 2: HALO efficiency in BA topologies for different m values.

m	Query Hit Ratio
3	99.9
5	100.0
7	100.0
9	100.0
11	100.0

but over the threshold JXTA-SRDI performance is constant while HALO perfomance increases and overcomes JXTA-SRDI's one.

4.3.2 JXTA-SRDI and HALO Efficiency for Different Node Degree Values

From previously illustrated results, it appears that JXTA-SRDI is more efficient than HALO on ER topologies, while HALO best performs on BA topologies. In this section we compare the two algorithms, each one running on the best suited topology.

Table 1 shows the efficiency of JXTA-SRDI with ER topologies, for increasing α values, with R = 5000 supernodes among $N = 10^5$ total nodes in the network, and TTL = 6. We observe that JXTA-SRDI efficiency is near to excellence for α values between 5 and 9.

Table 2 shows the efficiency of HALO with BA topologies, for increasing m values, with R = 5000 supernodes among $N = 10^5$ total nodes in the network, and TTL = 6. HALO efficiency is unaffected by m variations.

5. CONCLUSIONS

In this paper we illustrated a PeerSim enhancement, called P2PAM, providing an almost complete framework for peerto-peer architectural modeling. P2PAM comes with a set of network topologies defined across a protocol-level interface which simplifies routing protocol development and simulation. The concept of node has been revised in order to make it more similar to a real peer node, with extensible data structures storing local resource descriptions, search queries, etc. A simulation automator has been introduced in order to simplify the task of simulating network dynamics (churn, publication and search) using a simple scripting language, rather than writing Java code and re-compiling each time.

The effectiveness of P2PAM is demonstrated by showing how it has been used to develop simulations of two comparable routing protocols, JXTA-SRDI and HALO, with different unstructured network topologies. For both protocols, we measured the query hit ratio considering different configurations of a significant set of parameters. Many other parameters could have been manipulated, without changing and re-compiling the Java code.

Due to its ease of use, P2PAM will be essential for our study of complex peer-to-peer architectural models, considering different resource distributions but also different degrees of churn rate. To this purpose, we plan to extend the simulation automator in order to use XML as scripting language, and to support the simulation of complex network dynamics, such as concatenations of different evolution phases. Another improvement will be the possibility of storing observed connections among nodes in a database, in order to ease the debugging of routing protocols, without reconstructing the topology each time.

Acknowledgements

This work has been partially supported by the Italian Ministry for University and Research (MIUR) within the project PROFILES under the PRIN 2006 research program.

6. **REFERENCES**

- R. Albert and A. Barabási. Statistical mechanics for complex networks. *Reviews of Modern Physics*, 74(1):47–97, January 2002.
- [2] M. Amoretti, M. Reggiani, F. Zanichelli, and G. Conte. Peer: an Architectural Pattern Enabling Resource Sharing in Virtual Organizations. In *The* 12th Pattern Languages of Programs (PLoP) 2005, Monticello, Illinois, USA, September 2005.
- [3] M. Amoretti, M. Reggiani, F. Zanichelli, and G. Conte. SP2A: Enabling Service-Oriented Grids using a Peer-to-Peer Approach. In Workshop on Emerging Technologies for Next generation GRID, 14th IEEE International Workshops on Enabling Technologies: Infrastructures for Collaborative Enterprise (WETICE-2005), Linkoping, Sweden, June 2005.
- [4] A. Barabási and R. Albert. Emergence of Scaling in Random Networks. *Science*, 286(5439):509–512, October 1999.
- [5] A. Barabási, R. Albert, and H. Jeong. Mean-field theory for scale-free random networks. *Physica A*, 272(1-2):173–187, October 1999.
- [6] P. Baran. Introduction to Distributed Communications Network. Technical report, RAND Corporation, Aug. 1964.
- [7] B. Bollobás. Random Graphs. Academic Press, 1985.
- [8] K. L. Calvert, M. B. Doar, and E. W. Zegura. Modeling internet topology. *IEEE Communications Magazine*, 35(6):160–163, June 1997.
- [9] R. Cohen and S. Havlin. Scale-free networks are ultrasmall. *PHYS.REV.LETT*, 90:058701, 2003.
- [10] S. Dorogovtsev and J. Mendes. Evolution of networks. Advances in Physics, 51:1079, 2002.
- [11] T. M. Gil, F. Kaashoek, J. Li, R. Morris, and J. Stribling. p2psim: a simulator for peer-to-peer (p2p) protocols. http://pdos.csail.mit.edu/p2psim/.
- [12] M. Jelasity, A. Montresor, G. Jesi, and S. Voulgaris. PeerSim: A Peer-to-Peer Simulator. http://peersim.sourceforge.net, 2004.

- [13] Q. Lv, P. Cao, E. Cohen, K. Li, and S. Shenker. Search and Replication in Unstructured Peer-to-Peer Networks. In 16th International Conference on Supercomputing, New York, June 2002.
- [14] M. Mihail and C. Papadimitriou. On the Eigenvalue Power Law. In 6th International Workshop on Randomization and Approximation Techniques, Cambridge, Massachusetts, September 2002.
- [15] S. Naicken, B. Livingston, A. Basu, S. Rodhetbhai, I. Wakeman, and D. Chalmers. The state of peer-to-peer simulators and simulations. *Computer Communication Review*, 37(2):95–98, 2007.
- [16] K. Shudo, Y. Tanaka, and S. Sekiguchi. An overlay construction toolkit. http://overlayweaver.sourceforge.net.
- [17] G. Siganos, M. Faloutsos, P. Faloutsos, and C. Faloutsos. Power-laws and the AS-level Internet Topology. *IEEE/ACM Transactions on Networking*, 11(4):514–524, August 2003.
- [18] The Berkeley Multimedia Research Center. OTcl object tcl extensions.
- http://bmrc.berkeley.edu/research/cmt/cmtdoc/otcl/.
- [19] B. Traversat, A. Arora, M. Abdelaziz, M. Duigou, C. Haywood, J. Hugly, E. Poyoul, and B. Yeager. Project JXTA 2.0 Super-Peer Virtual Network. Technical report, Sun Microsystems, May 2003.
- [20] University of California Information Sciences Institute. NS-2 network simulator. http://nsnam.isi.edu/nsnam/index.php.
- [21] University Rovira i Virgili. Planetsim project. http://planet.urv.es/trac/planetsim.
- [22] B. M. Waxman. Routing of multipoint connections. *IEEE Journal on Selected Areas in Communications*, 6(9):1617–1622, December 1988.